

3. Place a check under each topic that you have discussed AT LEAST THREE TIMES DURING THE 2008-2009 ACADEMIC YEAR with each of the following groups. (Check all that apply.)

	The college mission	Institutional planning	Student learning outcomes	Response Count
Discussed with students	52.9% (9)	29.4% (5)	76.5% (13)	17
Discussed with friends/public	66.7% (14)	71.4% (15)	38.1% (8)	21
Discussed with colleagues/coworkers	80.8% (21)	76.9% (20)	88.5% (23)	26
Discussed with members of SPBC	60.0% (9)	100.0% (15)	80.0% (12)	15
Discussed with members of AP&P	57.1% (4)	85.7% (6)	100.0% (7)	7
Discussed with members of the Academic Senate	60.0% (6)	70.0% (7)	90.0% (9)	10
Discussed during division/department/staff meetings	80.8% (21)	88.5% (23)	88.5% (23)	26
			answered question	27
			skipped question	1

4. In the past year, how many times have you participated in each of the following?

	None	1-5 times	6-10 times	11 or more times	Not applicable to my role	Response Count
Gathered research data to support institutional planning	0.0% (0)	42.3% (11)	34.6% (9)	23.1% (6)	0.0% (0)	26
Dialogued with other departments and observed how they carry out the campus mission	11.5% (3)	46.2% (12)	11.5% (3)	26.9% (7)	3.8% (1)	26
Participated in extracurricular campus activities (e.g., Black History Month, Cinco de Mayo, Women's Conference)	11.1% (3)	59.3% (16)	11.1% (3)	18.5% (5)	0.0% (0)	27
		red question	27			
				skipp	ed question	1

5. In the past year, how many times have you worked with others in your department on each of the following?

	None	1-5 times	6-10 times	11 or more times	Rating Average	Response Count
Revising a department goal	7.7% (2)	65.4% (17)	23.1% (6)	3.8% (1)	2.23	26
Developing a department/division student learning outcome	23.1% (6)	38.5% (10)	15.4% (4)	23.1% (6)	2.38	26
Developing a department/division operational outcome	11.1% (3)	74.1% (20)	11.1% (3)	3.7% (1)	2.07	27
		28				
				skipped	question	0

6. Please respond to the following statements:

	Strongly Agree	Agree	Neither Agree Nor Disagree	Disagree	Strongly Disagree	l Do Not Know	Rating Average	Respons Count
The campus uses the mission statement in decision-making.	32.1% (9)	46.4% (13)	10.7% (3)	7.1% (2)	3.6% (1)	0.0% (0)	2.04	2
The campus maintains an ongoing dialogue about continuous improvement.	25.0% (7)	53.6% (15)	10.7% (3)	7.1% (2)	3.6% (1)	0.0% (0)	2.11	2
The campus maintains a collegial dialogue about campus Program review is effectively used in the decision-making process.	11.1% (3)	63.0% (17)	11.1% (3)	3.7% (1)	7.4% (2)	3.7% (1)	2.44	2
The campus states its goals clearly.	17.9% (5)	64.3% (18)	7.1% (2)	3.6% (1)	7.1% (2)	0.0% (0)	2.18	2
The campus states its Institutional Learning Outcomes in measurable terms.	7.1% (2)	75.0% (21)	3.6% (1)	3.6% (1)	3.6% (1)	7.1% (2)	2.43	2
	answered question							
						skipped	question	

7. Have you used data from AVC's Office of Institutional Research and Planning (OISP) to support/consider changes in program effectiveness at AVC? If so, please tell us the name of the program and what was considered as a result of the findings.

	Response Count
	10
answered qu	uestion 10
skipped qu	uestion 18

8. Are you a faculty member, either full-time or adjunct, at AVC? Response Response Percent Count 3.6% 1 Yes No 96.4% 27 answered question 28 skipped question 0

9. Please respond to the following statements: I Do Rating Almost Response **Sometimes** Not Always Rarely Never Always Average Count Know 0.0% I am able to identify learning 100.0% 0.0% 0.0% 0.0% 0.0% (0) 1.00 1 support needs of my students. (0) (0) (0) (0) (1) AVC provides services and 0.0% 0.0% 0.0% 0.0% 100.0% programs that address the needs of 0.0% (0) 2.00 1 (0) (1) (0) (0) (0) my students. Counseling services support 0.0% 0.0% 0.0% 0.0% 0.0% 100.0% (1) 3.00 1 student development and success. (0) (0) (0) (0) (0) Student support services use 0.0% 0.0% 0.0% 0.0% 100.0% evaluations to identify the needs of 0.0% (0) 0.00 1 (0) (0) (0) (0)(1) students. Library and other learning support 0.0% 0.0% 0.0% 0.0% 100.0% services use evaluations to better 0.0% (0) 0.00 1 (0) (0) (0) (0) (1) understand the needs of students. answered question 1 skipped question 27

10. Please respond to	10. Please respond to the following statements. Each semester									
	Always	Almost Always	Sometimes	Rarely	Never	Rating Average	Response Count			
I develop my syllabus based on the course outline of record.	100.0% (1)	0.0% (0)	0.0% (0)	0.0% (0)	0.0% (0)	1.00	1			
I identify student learning outcomes and assessments for my course or program.	100.0% (1)	0.0% (0)	0.0% (0)	0.0% (0)	0.0% (0)	1.00	1			
I revise my methods of evaluation to measure achievement of student learning outcomes/measurable objectives.	100.0% (1)	0.0% (0)	0.0% (0)	0.0% (0)	0.0% (0)	1.00	1			
I use AP&P procedures to develop or revise courses or programs.	100.0% (1)	0.0% (0)	0.0% (0)	0.0% (0)	0.0% (0)	1.00	1			
I revise my methods of instruction to reflect the diverse needs and learning styles of my students.	100.0% (1)	0.0% (0)	0.0% (0)	0.0% (0)	0.0% (0)	1.00	1			
					answered	question	1			
					skipped	question	27			

11. Quality of instructional programs. Please indicate how strongly you agree or disagree with the following statements. Select N/A if you have not used the service.

	Always	Almost Always	Sometimes	Rarely	Never	Rating Average	Response Count
I use equipment from the IMC to enhance classroom instruction.	0.0% (0)	4.3% (1)	13.0% (3)	8.7% (2)	73.9% (17)	4.52	23
I use media from the IMC for meetings, special events, training, etc.	8.0% (2)	12.0% (3)	24.0% (6)	16.0% (4)	40.0% (10)	3.68	25
I hold or attend a class or training in one of the multimedia classrooms in the IMC.	8.0% (2)	0.0% (0)	32.0% (8)	12.0% (3)	48.0% (12)	3.92	25
I suggest multimedia titles to be purchased for the multimedia classrooms in the IMC.	4.0% (1)	4.0% (1)	4.0% (1)	4.0% (1)	84.0% (21)	4.60	25
IMC services are sufficient to meet my needs.	43.5% (10)	17.4% (4)	13.0% (3)	4.3% (1)	21.7% (5)	2.43	23
If IMC serv	ices are not	sufficient to	o met your nee	ds, please s	specify the d	eficiency.	2
					answered	question	25
					skipped	question	3

12. Ongoing Instruction. Please indicate how strongly you agree or disagree the following statements. Select N/A if you have not used the service.

	Strongly Agree	Agree	Neither Agree Nor Disagree	Disagree	Strongly Disagree	l Do Not Know	I Do Not Attend IMC Training	Rating Average
Training from the IMC staff on the use of multimedia equipment is sufficient.	11.5% (3)	3.8% (1)	11.5% (3)	3.8% (1)	0.0% (0)	19.2% (5)	50.0% (13)	3.69
Training from IMC staff on podcasting is sufficient.	3.8% (1)	3.8% (1)	7.7% (2)	3.8% (1)	0.0% (0)	26.9% (7)	53.8% (14)	4.58
	answered question							
							skipped	question

13. Adequate access and IMC evaluation. Please indicate how strongly you a or disagree with the following statements. Select N/A if you have not used th service.

	Strongly Agree	Agree	Neither Agree Nor Disagree	Disagree	Strongly Disagree	l Do Not Know	N/A	Rating Average	
The IMC hours of operation are adequate for my needs.	22.2% (6)	29.6% (8)	7.4% (2)	0.0% (0)	3.7% (1)	7.4% (2)	29.6% (8)	2.37	
Equipment and multimedia from the IMC are adequate at the South Valley site.	11.1% (3)	14.8% (4)	11.1% (3)	0.0% (0)	0.0% (0)	18.5% (5)	44.4% (12)	3.33	
answered question									
							skipped	question	

14. Please indicate how often you use the following for work or instruction:

	Always	Almost Always	Sometimes	Rarely	Never	Rating Average	Response Count	
I use the IMC Web site	0.0% (0)	0.0% (0)	0.0% (0)	15.4% (4)	84.6% (22)	4.85	26	
I use the IMC podcasting site	0.0% (0)	0.0% (0)	3.8% (1)	7.7% (2)	88.5% (23)	4.85	26	
		answered question						
		2						

15. Within the last year, have you participated in some form of evaluation for the following areas?

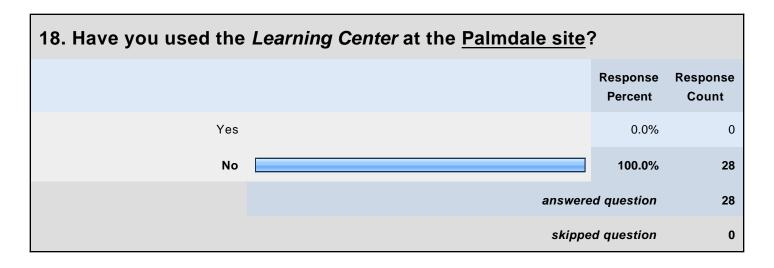
	Yes	Νο	I Do Not Remember	Response Count
Instructional Media Services (IMC)	3.7% (1)	88.9% (24)	7.4% (2)	27
Learning Center (LC)	3.7% (1)	81.5% (22)	14.8% (4)	27
Library Services	7.4% (2)	81.5% (22)	11.1% (3)	27
Information Technology Services (ITS)	59.3% (16)	33.3% (9)	7.4% (2)	27
			answered question	27
			skipped question	1

16. Quality of instructional programs. Please indicate how strongly you agree or disagree with the following statement.

	Strongly Agree	Agree	Neither Agree Nor Disagree	Disagree	Strongly Disagree	I Do Not Use The Tutoring Services	Rating Average	Respc Cou	
The learning center's tutoring options are comprehensive.	17.9% (5)	39.3% (11)	0.0% (0)	0.0% (0)	0.0% (0)	42.9% (12)	1.69		
						answered question			
						skipped question			

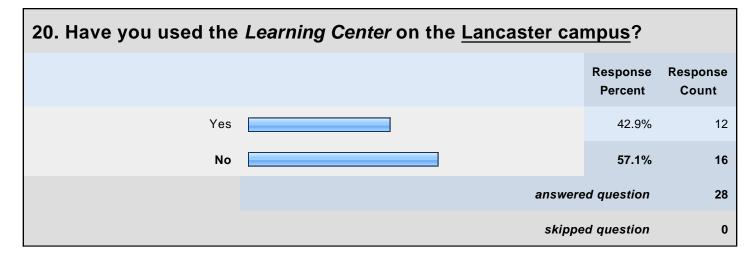
17. Quality of instructional programs. Please respond to the following statements.

	Yes	Νο	Response Count
I have referred students to tutoring.	67.9% (19)	32.1% (9)	28
I have referred a student to be a tutor.	17.9% (5)	82.1% (23)	28
I have used the Learning Center's Web site.	35.7% (10)	64.3% (18)	28
Faculty from the Learning Center have conducted a workshop for my students.	30.8% (8)	69.2% (18)	26
		answered question	28
		skipped question	0



19. Adequate access, maintenance, and security. Please indicate how strongly you agree or disagree with the following statements regarding the <u>Learning Center at the Palmdale site.</u>

	Strongly Agree	Agree	Neither Agree Nor Disagree	Disagree	Strongly Disagree	Rating Average	Response Count
The Learning Center hours are adequate to meet my needs.	0.0% (0)	0.0% (0)	0.0% (0)	0.0% (0)	0.0% (0)	0.00	0
The Learning Center facilities meet my needs.	0.0% (0)	0.0% (0)	0.0% (0)	0.0% (0)	0.0% (0)	0.00	0
I would like more online services for the Learning Center.	0.0% (0)	0.0% (0)	0.0% (0)	0.0% (0)	0.0% (0)	0.00	0
					answered	question	0
	skipped question				28		



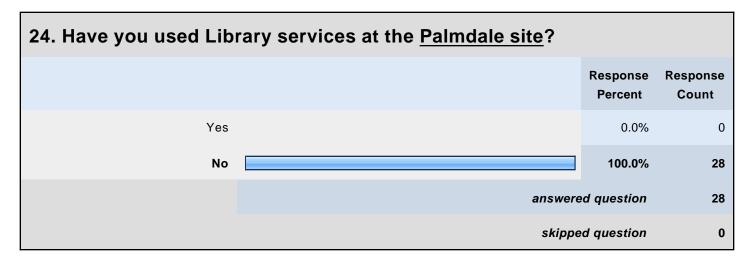
21. Adequate access, maintenance, and security. Please indicate how strongly you agree or disagree with the following statements regarding the Learning Center on the Lancaster campus.

	Strongly Agree	Agree	Neither Agree Nor Disagree	Disagree	Strongly Disagree	Rating Average	Response Count
The Learning Center hours are adequate to meet my needs.	41.7% (5)	33.3% (4)	25.0% (3)	0.0% (0)	0.0% (0)	1.83	12
The Learning Center facilities meet my needs.	25.0% (3)	50.0% (6)	25.0% (3)	0.0% (0)	0.0% (0)	2.00	12
I would like more online services for the Learning Center.	9.1% (1)	45.5% (5)	36.4% (4)	9.1% (1)	0.0% (0)	2.45	11
	answered question					12	
	skipped question					16	

22. Quality of instructional programs. Please indicate how strongly you agree or disagree with the following statements. Select N/A if you have not used the service.

	Strongly Agree	Agree	Neither Agree Nor Disagree	Disagree	Strongly Disagree	l Do Not Know	Rating Average	Respons Count
The Library book collection is up to date.	0.0% (0)	32.1% (9)	21.4% (6)	3.6% (1)	3.6% (1)	39.3% (11)	3.96	2
	answered question					2		
skipped question								

23. Please respond to the following statements.					
	Yes	No	N/A	Response Count	
I have used the Library web site.	28.6% (8)	42.9% (12)	28.6% (8)	28	
As an instructor, I have contacted a librarian to recommend Library materials in my discipline.	0.0% (0)	0.0% (0)	100.0% (27)	27	
I have participated in weeding titles in my discipline from Library shelves.	3.7% (1)	11.1% (3)	85.2% (23)	27	
A faculty librarian has presented a research methods workshop for my students.	3.7% (1)	7.4% (2)	88.9% (24)	27	
			answered question	28	
			skipped question	0	



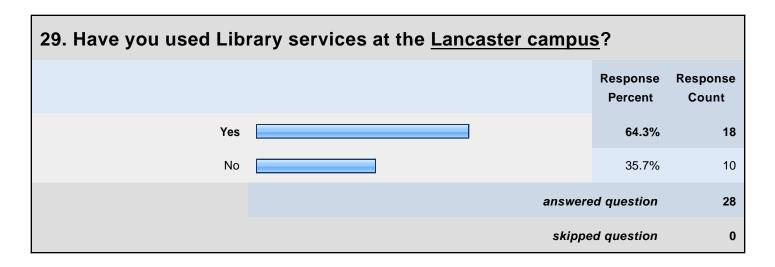
25. Adequate access. Please indicate how strongly you agree or disagree with the following statements. Select N/A if you have not used the service.

	Yes	No	No Opinion	Response Count
Library services are adequate for my needs.	0.0% (0)	0.0% (0)	0.0% (0)	0
Library facilities are adequate for my needs.	0.0% (0)	0.0% (0)	0.0% (0)	0
I feel comfortable and/or secure when I visit or use the Library.	0.0% (0)	0.0% (0)	0.0% (0)	0
I would like free wireless Internet service in the Library.	0.0% (0)	0.0% (0)	0.0% (0)	0
			answered question	0
			skipped question	28

26. I would like the library hours to include(please select all that apply)				
		Response Percent	Response Count	
Earlier than 7:30AM		0.0%	0	
Later than 8PM		0.0%	0	
More Saturday hours		0.0%	0	
Sunday hours		0.0%	0	
No change in hours needed		0.0%	0	
I do not use the Library.		0.0%	0	
	Other (ple	ase specify)	0	
	answere	ed question	0	
	skippe	ed question	28	

27. I come to the Library to(please select all that apply)				
		Response Percent	Response Count	
Do research		0.0%	0	
Make photocopies		0.0%	0	
Return borrowed materials		0.0%	0	
Use reserve materials		0.0%	0	
Use the Internet		0.0%	0	
Use group study rooms		0.0%	0	
I do not use the Library.		0.0%	0	
	Other (ple	ase specify)	0	
	answered question		0	
	skippe	d question	28	

28. I use the Library in	the	
	Response Percent	Response Count
Morning	0.0%	0
Afternoon	0.0%	0
Evening	0.0%	0
I do not use the Library.	0.0%	0
	answered question	0
	skipped question	



30. Adequate access. Please indicate how strongly you agree or disagree with the following statements. Select N/A if you have not used the service.

	Yes	No	No Opinion	Response Count
Library services are adequate for my needs.	61.1% (11)	11.1% (2)	27.8% (5)	18
Library facilities are adequate for my needs.	77.8% (14)	0.0% (0)	22.2% (4)	18
I feel comfortable and/or secure when I visit or use the Library.	88.9% (16)	0.0% (0)	11.1% (2)	18
I would like free wireless Internet service in the Library.	77.8% (14)	0.0% (0)	22.2% (4)	18
			answered question	18
			skipped question	10

31. I would like the library hours to include(please select all that apply)					
		Response Percent	Response Count		
Earlier than 7:30AM		16.7%	3		
Later than 8PM		22.2%	4		
More Saturday hours		50.0%	9		
Sunday hours		5.6%	1		
No change in hours needed		22.2%	4		
I do not use the Library.		16.7%	3		
	Other (ple	ease specify)	1		
	answere	ed question	18		
	skippe	ed question	10		

32. I come to the Library to(please select all that apply)				
		Response Percent	Response Count	
Do research		41.2%	7	
Make photocopies		11.8%	2	
Return borrowed materials		29.4%	5	
Use reserve materials		5.9%	1	
Use the Internet		0.0%	0	
Use group study rooms		5.9%	1	
I do not use the Library.		35.3%	6	
	Other (ple	ase specify)	1	
	answered question		17	
	skippe	ed question	11	

33. I use the Library in the							
		Response Percent	Response Count				
Morning		38.9%	7				
Afternoon		33.3%	6				
Evening		11.1%	2				
I do not use the Library.		38.9%	7				
	answere	ed question	18				
	skippe	ed question	10				

34. In the past year, have you									
	Yes	No	Rating Average	Response Count					
Served on a hiring committee?	85.2% (23)	14.8% (4)	1.15	27					
Received training on selection criteria, recruitment and minimum qualifications for open positions?	77.8% (21)	22.2% (6)	1.22	27					
Received training in Equal Employment Opportunity guidelines?	81.5% (22)	18.5% (5)	1.19	27					
Received training in your job responsibilities (such as staff training or professional development)?	81.5% (22)	18.5% (5)	1.19	27					
answered question									
		skipped	question	1					

35. Please respond to the following statements. In your opinion...

	Strongly Agree	Agree	Neither Agree Nor Disagree	Disagree	Strongly Disagree	l Do Not Know	Rating Average	Respons Count
The college is proactive and consistent in supporting equal employment opportunities.	40.7% (11)	48.1% (13)	7.4% (2)	0.0% (0)	3.7% (1)	0.0% (0)	1.78	2
Personnel policies and procedures are fairly and consistently applied.	25.9% (7)	33.3% (9)	14.8% (4)	7.4% (2)	14.8% (4)	3.7% (1)	2.63	2
The college uses clear criteria for selecting applicants to interview for open positions.	37.0% (10)	33.3% (9)	11.1% (3)	14.8% (4)	3.7% (1)	0.0% (0)	2.15	2
The information in my personnel record is accurate and complete.	14.8% (4)	22.2% (6)	14.8% (4)	3.7% (1)	3.7% (1)	40.7% (11)	3.81	2
The college uses evaluations to encourage and improve employee performance.	29.6% (8)	40.7% (11)	11.1% (3)	7.4% (2)	11.1% (3)	0.0% (0)	2.30	2
The college promotes sensitivity to, and understanding of, the diverse academic, socioeconomic, cultural, disability, and ethnic backgrounds of its employees.	25.9% (7)	55.6% (15)	11.1% (3)	3.7% (1)	3.7% (1)	0.0% (0)	2.04	2
The college provides adequate opportunities for training to support faculty and staff in performing their jobs.	7.4% (2)	63.0% (17)	7.4% (2)	3.7% (1)	14.8% (4)	3.7% (1)	2.67	2
Human Resources is sensitive to, and maintains, the confidentiality of personnel records and information.	37.0% (10)	40.7% (11)	14.8% (4)	3.7% (1)	0.0% (0)	3.7% (1)	2.00	2
The job duties in my job description reflect the duties I perform.	25.9% (7)	48.1% (13)	0.0% (0)	14.8% (4)	3.7% (1)	7.4% (2)	2.44	2
The college hires highly qualified employees.	18.5% (5)	44.4% (12)	22.2% (6)	7.4% (2)	3.7% (1)	3.7% (1)	2.44	2
There is an adequate number of personnel to support the college programs and services.	0.0% (0)	11.1% (3)	7.4% (2)	51.9% (14)	29.6% (8)	0.0% (0)	4.00	2
The organizational structure of								

AVC's personnel adequately supports the college's programs and services.	0.0% (0)	37.0% (10)	25.9% (7)	22.2% (6)	14.8% (4)	0.0% (0)	3.15	2
					an	swered q	uestion	2
					S	skipped q	uestion	

36. Where can you find written documentation for each of the following?									
	Procedures on how to file a grievance	Procedures on how to file a complaint	Written Code of Professional Ethics	Information on Personnel Policies and Procedures	Response Count				
In the college catalog	25.0% (4)	75.0% (12)	43.8% (7)	6.3% (1)	16				
In the schedule of classes	44.4% (4)	77.8% (7)	22.2% (2)	11.1% (1)	9				
In the Student Code of Conduct pamphlet	18.8% (3)	75.0% (12)	50.0% (8)	12.5% (2)	16				
Online via the AVC Web or Intranet	57.9% (11)	63.2% (12)	68.4% (13)	78.9% (15)	19				
In the union contracts	95.7% (22)	52.2% (12)	30.4% (7)	43.5% (10)	23				
Posted in my work area	0.0% (0)	0.0% (0)	33.3% (1)	100.0% (3)	3				
In the student/employee/faculty handbook	62.5% (10)	87.5% (14)	87.5% (14)	50.0% (8)	16				
In various internal documents	71.4% (10)	71.4% (10)	78.6% (11)	85.7% (12)	14				
I looked, but could not find.	0.0% (0)	0.0% (0)	50.0% (1)	50.0% (1)	2				
I have not looked.	0.0% (0)	50.0% (1)	100.0% (2)	50.0% (1)	2				
			ans	swered question	26				
			S	kipped question	2				

37. Do you attend classes, teach classes, or work at the Lancaster campus? Second attend classes, teach classes, or work at the Lancaster campus? Response Percent Response Percent Yes 88.5% 23 No 11.5% 3 answer question 26

skipped question

2

38. In the past year, how often have you had problems accessing the following areas, buildings, or classrooms?

	Never	1-5 times	6-10 times	11 or more times	l Do Not Use This Facility	Rating Average	Response Count
Athletic Courts/Fields	60.9% (14)	4.3% (1)	0.0% (0)	0.0% (0)	34.8% (8)	2.43	23
Bookstore	91.3% (21)	0.0% (0)	4.3% (1)	4.3% (1)	0.0% (0)	1.22	23
Cafeteria	82.6% (19)	8.7% (2)	0.0% (0)	8.7% (2)	0.0% (0)	1.35	23
Classrooms	82.6% (19)	0.0% (0)	0.0% (0)	4.3% (1)	13.0% (3)	1.65	23
Computer Labs	69.6% (16)	4.3% (1)	0.0% (0)	4.3% (1)	21.7% (5)	2.04	23
Faculty Offices	69.6% (16)	8.7% (2)	0.0% (0)	0.0% (0)	21.7% (5)	1.96	23
Gym & Pool	60.9% (14)	4.3% (1)	0.0% (0)	0.0% (0)	34.8% (8)	2.43	23
Library	87.0% (20)	0.0% (0)	0.0% (0)	4.3% (1)	8.7% (2)	1.48	23
Learning Center	87.0% (20)	0.0% (0)	0.0% (0)	4.3% (1)	8.7% (2)	1.48	23
Student Services	91.3% (21)	0.0% (0)	0.0% (0)	4.3% (1)	4.3% (1)	1.30	23
Work Areas	82.6% (19)	4.3% (1)	4.3% (1)	4.3% (1)	4.3% (1)	1.43	23
					Other (pleas	e specify)	2
					answered	question	23
					skipped	question	5

39. For areas that you had difficulty accessing, please check all the reasons that apply.

	No access for the disabled	No keys to the building	No keys to the room	Hours of operation	N/A	Response Count	
Athletic Courts/Fields	0.0% (0)	0.0% (0)	0.0% (0)	0.0% (0)	100.0% (14)	14	
Bookstore	0.0% (0)	0.0% (0)	0.0% (0)	0.0% (0)	100.0% (13)	13	
Cafeteria	0.0% (0)	0.0% (0)	0.0% (0)	21.4% (3)	78.6% (11)	14	
Classrooms	0.0% (0)	0.0% (0)	0.0% (0)	0.0% (0)	100.0% (14)	14	
Computer Labs	0.0% (0)	0.0% (0)	7.7% (1)	0.0% (0)	92.3% (12)	13	
Faculty Offices	0.0% (0)	0.0% (0)	0.0% (0)	7.1% (1)	92.9% (13)	14	
Gym & Pool	0.0% (0)	0.0% (0)	0.0% (0)	0.0% (0)	100.0% (13)	13	
Library	0.0% (0)	0.0% (0)	0.0% (0)	0.0% (0)	100.0% (13)	13	
Learning Center	0.0% (0)	0.0% (0)	0.0% (0)	0.0% (0)	100.0% (13)	13	
Student Services	0.0% (0)	0.0% (0)	0.0% (0)	0.0% (0)	100.0% (13)	13	
Work Areas	0.0% (0)	0.0% (0)	0.0% (0)	0.0% (0)	100.0% (12)	12	
	Other (please specify)						
	answered question						
skipped question							

40. How adequate are the following areas, buildings, or classrooms? (For the following question, adequate means *meets or exceeds your needs*.)

	Completely Adequate	Somewhat Adequate	Neither Adequate Nor Inadequate	Somewhat Inadequate	Completely Inadequate	N/A	Ratiı Avera
Athletic Courts/Fields	17.4% (4)	21.7% (5)	8.7% (2)	4.3% (1)	4.3% (1)	43.5% (10)	2.
Bookstore	26.1% (6)	26.1% (6)	8.7% (2)	13.0% (3)	8.7% (2)	17.4% (4)	2
Cafeteria	34.8% (8)	21.7% (5)	4.3% (1)	17.4% (4)	8.7% (2)	13.0% (3)	2
Classrooms	21.7% (5)	39.1% (9)	0.0% (0)	4.3% (1)	4.3% (1)	30.4% (7)	2.
Computer Labs	18.2% (4)	31.8% (7)	0.0% (0)	4.5% (1)	4.5% (1)	40.9% (9)	2
Faculty Offices	8.7% (2)	26.1% (6)	4.3% (1)	4.3% (1)	4.3% (1)	52.2% (12)	2
Gym & Pool	9.1% (2)	18.2% (4)	9.1% (2)	9.1% (2)	4.5% (1)	50.0% (11)	2.
Library	43.5% (10)	21.7% (5)	4.3% (1)	0.0% (0)	4.3% (1)	26.1% (6)	1.
Learning Center	43.5% (10)	26.1% (6)	0.0% (0)	0.0% (0)	4.3% (1)	26.1% (6)	1.
Student Services	26.1% (6)	26.1% (6)	4.3% (1)	17.4% (4)	4.3% (1)	21.7% (5)	2.
Work Areas	21.7% (5)	34.8% (8)	13.0% (3)	4.3% (1)	8.7% (2)	17.4% (4)	2.
					Oth	er (pleas	e speci
					aı	nswered	questi
						skipped	questi

41. Please indicate how strongly you agree or disagree with the following statements. Select N/A if you have not used the service.

	Strongly Agree	Agree	Neither Agree Nor Disagree	Disagree	Strongly Disagree	l Do Not Know	N/A	Rating Average	R
I feel safe when I am on campus.	30.4% (7)	52.2% (12)	0.0% (0)	13.0% (3)	4.3% (1)	0.0% (0)	0.0% (0)	2.09	
The lighting on campus is adequate.	17.4% (4)	21.7% (5)	13.0% (3)	43.5% (10)	4.3% (1)	0.0% (0)	0.0% (0)	2.96	
The exterior campus looks attractive and inviting.	21.7% (5)	60.9% (14)	8.7% (2)	8.7% (2)	0.0% (0)	0.0% (0)	0.0% (0)	2.04	
The interior campus (i.e. classrooms, labs, and office areas) are well maintained.	17.4% (4)	34.8% (8)	13.0% (3)	30.4% (7)	4.3% (1)	0.0% (0)	0.0% (0)	2.70	
The classroom facilities (i.e. desks, tables, chairs, whiteboards) are adequate.	4.3% (1)	52.2% (12)	17.4% (4)	17.4% (4)	4.3% (1)	0.0% (0)	4.3% (1)	2.64	
						an	swered	question	
skipped question									

42. In the past month, how many times have you observed the presence of security officers on campus?

	Never	1-5 times	6-10 times	11 or more times	Not sure	N/A	Response Count
Lancaster Campus	0.0% (0)	4.3% (1)	13.0% (3)	78.3% (18)	4.3% (1)	0.0% (0)	23
					answered	l question	23
					skippea	l question	5

43. If you felt unsafe on campus within the past year, please descriwhen and where you felt unsafe and what you suggest can be done it.	
	Response Count
	6
answered question	6
skipped question	22

44. Have you observed areas that are a health or safety hazard?						
		Response Percent	Response Count			
No		72.7%	16			
Yes		27.3%	6			
	If yes, please	tell us about it.	5			
	answered question					
	ski	oped question	6			

45. Do you attend classes, teach classes, or work at the <u>Palmdale Site</u> ?								
		Response Percent	Response Count					
Yes		26.9%	7					
No		73.1%	19					
	answered	l question	26					
	skipped	l question	2					

46. In the past year, how often have you had problems accessing the following areas, buildings, or classrooms?

	Never	1-5 times	6-10 times	11 or more times	l Do Not Use This Facility	Rating Average	Response Count
Bookstore	100.0% (7)	0.0% (0)	0.0% (0)	0.0% (0)	0.0% (0)	1.00	7
Cafeteria	100.0% (7)	0.0% (0)	0.0% (0)	0.0% (0)	0.0% (0)	1.00	7
Classrooms	85.7% (6)	0.0% (0)	14.3% (1)	0.0% (0)	0.0% (0)	1.29	7
Computer Labs	71.4% (5)	28.6% (2)	0.0% (0)	0.0% (0)	0.0% (0)	1.29	7
Faculty Offices	85.7% (6)	0.0% (0)	0.0% (0)	0.0% (0)	14.3% (1)	1.57	7
Library	100.0% (7)	0.0% (0)	0.0% (0)	0.0% (0)	0.0% (0)	1.00	7
Learning Center	83.3% (5)	16.7% (1)	0.0% (0)	0.0% (0)	0.0% (0)	1.17	6
Student Services	85.7% (6)	0.0% (0)	14.3% (1)	0.0% (0)	0.0% (0)	1.29	7
Work Areas	83.3% (5)	0.0% (0)	16.7% (1)	0.0% (0)	0.0% (0)	1.33	6
					Other (pleas	e specify)	0
					answered	question	7
					skipped	question	21

47. For areas that you had difficulty accessing, please check all the reasons that apply.

	No access for the disabled	No keys to the building	No keys to the room	Hours of operation	N/A	Response Count
Bookstore	0.0% (0)	0.0% (0)	0.0% (0)	0.0% (0)	100.0% (5)	5
Cafeteria	0.0% (0)	0.0% (0)	0.0% (0)	0.0% (0)	100.0% (5)	5
Classrooms	0.0% (0)	0.0% (0)	0.0% (0)	0.0% (0)	100.0% (5)	5
Computer Labs	0.0% (0)	0.0% (0)	0.0% (0)	20.0% (1)	80.0% (4)	5
Faculty Offices	0.0% (0)	0.0% (0)	0.0% (0)	0.0% (0)	100.0% (5)	5
Library	0.0% (0)	0.0% (0)	0.0% (0)	0.0% (0)	100.0% (5)	5
Learning Center	0.0% (0)	0.0% (0)	0.0% (0)	0.0% (0)	100.0% (5)	5
Student Services	0.0% (0)	0.0% (0)	0.0% (0)	0.0% (0)	100.0% (5)	5
Work Areas	0.0% (0)	0.0% (0)	0.0% (0)	0.0% (0)	100.0% (5)	5
				Other (p	lease specify)	0
				answe	red question	5
				skipp	oed question	23

48. How adequate are the following areas, buildings, or classrooms? (For the following question, adequate means *meets or exceeds your needs*.)

	Completely Adequate	Somewhat Adequate	Neither Adequate Nor Inadequate	Somewhat Inadequate	Completely Inadequate	N/A	Ratiı Avera
Bookstore	28.6% (2)	14.3% (1)	0.0% (0)	14.3% (1)	14.3% (1)	28.6% (2)	2.
Cafeteria	42.9% (3)	0.0% (0)	0.0% (0)	14.3% (1)	14.3% (1)	28.6% (2)	2
Classrooms	57.1% (4)	42.9% (3)	0.0% (0)	0.0% (0)	0.0% (0)	0.0% (0)	1.
Computer Labs	28.6% (2)	57.1% (4)	0.0% (0)	0.0% (0)	14.3% (1)	0.0% (0)	2.
Faculty Offices	28.6% (2)	0.0% (0)	14.3% (1)	14.3% (1)	14.3% (1)	28.6% (2)	2
Library	28.6% (2)	28.6% (2)	0.0% (0)	0.0% (0)	14.3% (1)	28.6% (2)	2.
Learning Center	28.6% (2)	28.6% (2)	14.3% (1)	0.0% (0)	14.3% (1)	14.3% (1)	2
Student Services	28.6% (2)	14.3% (1)	14.3% (1)	0.0% (0)	14.3% (1)	28.6% (2)	2
Work Areas	28.6% (2)	57.1% (4)	0.0% (0)	0.0% (0)	14.3% (1)	0.0% (0)	2.
					Oth	er (pleas	e speci
					aı	nswered	questi
						skipped	questi

49. Please indicate how strongly you agree or disagree with the following statements. Select N/A if you have not used the service.

	Strongly Agree	Agree	Neither Agree Nor Disagree	Disagree	Strongly Disagree	l Do Not Know	N/A	Rating Average	R
I feel safe when I am at the Palmdale site.	57.1% (4)	42.9% (3)	0.0% (0)	0.0% (0)	0.0% (0)	0.0% (0)	0.0% (0)	1.43	
The lighting at the Palmdale site is adequate.	28.6% (2)	71.4% (5)	0.0% (0)	0.0% (0)	0.0% (0)	0.0% (0)	0.0% (0)	1.71	
The exterior site looks attractive and inviting.	14.3% (1)	28.6% (2)	42.9% (3)	14.3% (1)	0.0% (0)	0.0% (0)	0.0% (0)	2.57	
The interior site (i.e. classrooms, labs, and office areas) are well maintained.	57.1% (4)	42.9% (3)	0.0% (0)	0.0% (0)	0.0% (0)	0.0% (0)	0.0% (0)	1.43	
The classroom facilities (i.e. desks, tables, chairs, whiteboards) are adequate.	57.1% (4)	42.9% (3)	0.0% (0)	0.0% (0)	0.0% (0)	0.0% (0)	0.0% (0)	1.43	
						an	swered	question	
						s	kipped	question	

50. In the past month, how many times have you observed the presence of security officers on campus?

	Never	1-5 times	6-10 times	11 or more times	Not sure	N/A	Response Count
Palmda	ale Site 0.0% (0)	42.9% (3)	28.6% (2)	28.6% (2)	0.0% (0)	0.0% (0)	7
					answered	l question	7
					skipped	question	21

51. If you felt unsafe on campus within the past year, please descril when and where you felt unsafe and what you suggest can be done it.	
	Response Count
	0
answered question	0
skipped question	28

52. Have you observed areas that are a health or safety hazard?							
		Response Percent	Response Count				
No		71.4%	5				
Yes		28.6%	2				
	If yes, please tell	l us about it.	1				
	answere	ed question	7				
	skippe	ed question	21				

53. Do you attend classes, teach classes, or work at Fox Field ?								
		Response Percent	Response Count					
Yes		3.8%	1					
No		96.2%	25					
	answere	ed question	26					
	skippe	ed question	2					

54. In the past year, how often have you had problems accessing the following areas, buildings, or classrooms?

	Never	1-5 times	6-10 times	11 or more times	l Do Not Use This Facility	Rating Average	Response Count
Classrooms	100.0% (1)	0.0% (0)	0.0% (0)	0.0% (0)	0.0% (0)	1.00	1
Faculty Offices	100.0% (1)	0.0% (0)	0.0% (0)	0.0% (0)	0.0% (0)	1.00	1
Work Areas	100.0% (1)	0.0% (0)	0.0% (0)	0.0% (0)	0.0% (0)	1.00	1
					Other (pleas	e specify)	0
					answered	question	1
					skipped	question	27

55. For areas that you reasons that apply.	had diffic	ulty acce	essing, pl	ease chec	k all the			
	No access for the disabled	No keys to the building	No keys to the room	Hours of operation	N/A	Response Count		
Classrooms	0.0% (0)	0.0% (0)	0.0% (0)	0.0% (0)	0.0% (0)	0		
Faculty Offices	0.0% (0)	0.0% (0)	0.0% (0)	0.0% (0)	0.0% (0)	0		
Work Areas	0.0% (0)	0.0% (0)	0.0% (0)	0.0% (0)	0.0% (0)	0		
				Other (please specify)				
	answered question							
				skipp	ed question	28		

56. How adequate are the following areas, buildings, or classrooms? (For the following question, adequate means *meets or exceeds your needs*.)

	Completely Adequate	Somewhat Adequate	Neither Adequate Nor Inadequate	Somewhat Inadequate	Completely Inadequate	N/A	Ratin Averaç
Classrooms	100.0% (1)	0.0% (0)	0.0% (0)	0.0% (0)	0.0% (0)	0.0% (0)	1.0
Faculty Offices	100.0% (1)	0.0% (0)	0.0% (0)	0.0% (0)	0.0% (0)	0.0% (0)	1.C
Work Areas	100.0% (1)	0.0% (0)	0.0% (0)	0.0% (0)	0.0% (0)	0.0% (0)	1.0
					Othe	er (pleas	e specif <u></u>
					an	swered	questio
					s	kipped	questio

57. Please indicate how strongly you agree or disagree with the following statements. Select N/A if you have not used the service.

	Strongly Agree	Agree	Neither Agree Nor Disagree	Disagree	Strongly Disagree	N/A	Rating Average	Response Count
I feel safe when I am at Fox Field.	100.0% (1)	0.0% (0)	0.0% (0)	0.0% (0)	0.0% (0)	0.0% (0)	1.00	1
The lighting at Fox Field is adequate.	100.0% (1)	0.0% (0)	0.0% (0)	0.0% (0)	0.0% (0)	0.0% (0)	1.00	1
The classroom facilities (i.e. desks, tables, chairs, whiteboards) are adequate.	100.0% (1)	0.0% (0)	0.0% (0)	0.0% (0)	0.0% (0)	0.0% (0)	1.00	1
	answered question							
skipped question								

58. In the past month, how many times have you observed the presence of security officers at Fox Field?

	Never	1-5 times	6-10 times	11 or more times	Not sure	N/A	Response Count
I have observed security	100.0% (1)	0.0% (0)	0.0% (0)	0.0% (0)	0.0% (0)	0.0% (0)	1
	answered question					1	
	skipped question						27

59. If you felt unsafe at Fox Field within the past year, please describe when and where you felt unsafe and what you suggest can be done about it.





61. If the athletic equipment, audio-visual equipment, or other instructional technology available for your use is inadequate for your teaching, learning, or working needs, please tell us what equipment needs to be updated or replaced. Please be specific in your response. Response Response Percent Count I do not use instructional 63.6% 14 technology equipment. The instructional technology 22.7% 5 equipment is adequate. The instructional technology 13.6% 3 equipment is NOT adequatePlease tell us what equipment needs to be updated or replaced. 3 answered question 22 skipped question 6

62. If you participated in planning efforts to improve any of the physical resources on campus in the past year, please let us know Response Response Percent Count I did not participate in planning 64.0% 16 efforts. I participated in planning efforts 36.0% 9 and met with others to discuss... ...Please tell us what you discussed. 8 answered question 25 skipped question 3

63. For this question, technology is defined as computers, telephones, email, and the Internet. Please indicate what percentage of time you utilize technology for the following.

	More than 75%	50-74%	25-49%	1-25%	Never	N/A	Rating Average	Response Count
I use technology to enhance classroom instruction	0.0% (0)	4.0% (1)	0.0% (0)	8.0% (2)	12.0% (3)	76.0% (19)	4.17	25
I use technology for meetings, special events, training, etc	28.0% (7)	20.0% (5)	8.0% (2)	24.0% (6)	0.0% (0)	20.0% (5)	2.35	25
I use technology to perform my job duties	76.9% (20)	15.4% (4)	3.8% (1)	0.0% (0)	0.0% (0)	3.8% (1)	1.24	26
						answered	question	26
						skipped	question	2

64. Please indicate how strongly you agree or disagree with the following statements. Select N/A if you have not used the service.

	Strongly Agree	Agree	Neither Agree Nor Disagree	Disagree	Strongly Disagree	l Do Not Know	N/A	Rating Average	
Technology resources provided by the Information Technology Services (ITS) department are sufficient to meet my needs.	11.5% (3)	53.8% (14)	7.7% (2)	23.1% (6)	0.0% (0)	0.0% (0)	3.8% (1)	2.44	
Technology resources provided by the Information Technology Services (ITS) department are sufficient to <u>meet the needs of</u> <u>students</u> .	3.8% (1)	34.6% (9)	19.2% (5)	19.2% (5)	0.0% (0)	11.5% (3)	11.5% (3)	3.13	
Services provided by the Information Technology Services (ITS) department are sufficient to meet my needs.	15.4% (4)	50.0% (13)	11.5% (3)	23.1% (6)	0.0% (0)	0.0% (0)	0.0% (0)	2.42	
The ITS department values my input regarding acquisitions of computer hardware or software.	23.1% (6)	19.2% (5)	26.9% (7)	15.4% (4)	3.8% (1)	0.0% (0)	11.5% (3)	2.52	
Training offered in the use of technology on campus meets my needs.	16.0% (4)	40.0% (10)	20.0% (5)	12.0% (3)	0.0% (0)	0.0% (0)	12.0% (3)	2.32	
Training offered in the use of online technologies (i.e. distance education) meets my needs.	3.8% (1)	26.9% (7)	15.4% (4)	11.5% (3)	0.0% (0)	0.0% (0)	42.3% (11)	2.60	
						aı	nswered	question	
						:	skipped	question	

65. In the past year, ho	w often h	nave you.				
	None	1-5 times	6-10 times	11 or more times	Not applicable to my role	Response Count
attended staff training in the use of information technology related to your job?	23.1% (6)	69.2% (18)	0.0% (0)	0.0% (0)	7.7% (2)	26
used a campus computer lab?	38.5% (10)	26.9% (7)	7.7% (2)	7.7% (2)	19.2% (5)	26
referred a student to a campus computer lab?	16.0% (4)	24.0% (6)	20.0% (5)	24.0% (6)	16.0% (4)	25
used the Learning Center or Library information technology resources?	46.2% (12)	19.2% (5)	3.8% (1)	0.0% (0)	30.8% (8)	26
referred a student to the Learning Center or Library for information technology resources?	23.1% (6)	15.4% (4)	26.9% (7)	19.2% (5)	15.4% (4)	26
				answei	red question	26
				skipp	ed question	2

66. Please indicate how strongly you agree or disagree with the following statements. Select N/A if you have not used the service.

	Strongly Agree	Agree	Neither Agree Nor Disagree	Disagree	Strongly Disagree	l Do Not Know	Rating Average	Respons Count
Financial resources adequately support student learning outcomes/operational outcomes.	3.8% (1)	38.5% (10)	15.4% (4)	19.2% (5)	7.7% (2)	15.4% (4)	3.35	2
I understand how the budgeting process works at AVC.	11.5% (3)	50.0% (13)	19.2% (5)	7.7% (2)	3.8% (1)	7.7% (2)	2.65	2
I understand how planning and budget work together at AVC.	15.4% (4)	50.0% (13)	15.4% (4)	7.7% (2)	3.8% (1)	7.7% (2)	2.58	2
I have sufficient access to the college's annual budget information.	19.2% (5)	46.2% (12)	19.2% (5)	3.8% (1)	7.7% (2)	3.8% (1)	2.46	2
					ai	nswered	question	2
						skipped	question	

67. How involved are you in											
	Very Involved	Somewhat Involved	Neither Involved Nor Uninvolved	Somewhat Uninvolved	Very Uninvolved	Rating Average	Resp Co				
the planning and allocation of funds within your department?	73.1% (19)	15.4% (4)	0.0% (0)	0.0% (0)	11.5% (3)	1.62					
					answered	question					
					skipped	question					

68. Please indicate how strongly you agree or disagree with the following statement.

	Strongly Agree	Agree	Neither Agree Nor Disagree	Disagree	Strongly Disagree	l Do Not Know	Rating Average	Respons Count
The college clearly communicates information regarding the budget and planning process.	11.5% (3)	53.8% (14)	19.2% (5)	7.7% (2)	0.0% (0)	7.7% (2)	2.54	2
The college allows time for all constituents to provide input before planning and budget decisions are made.	19.2% (5)	50.0% (13)	11.5% (3)	11.5% (3)	0.0% (0)	7.7% (2)	2.46	2
Institutional spending and budget procedures are clearly connected to institutional goals.	12.0% (3)	40.0% (10)	16.0% (4)	20.0% (5)	0.0% (0)	12.0% (3)	2.92	2
The most recent and up-to-date news regarding changes in the budget that affect planning and allocation is easily accessible to me.	15.4% (4)	38.5% (10)	15.4% (4)	23.1% (6)	3.8% (1)	3.8% (1)	2.73	2
My input is valued regarding the planning and allocation of funds.	11.5% (3)	34.6% (9)	26.9% (7)	19.2% (5)	3.8% (1)	3.8% (1)	2.81	2
I am aware of the annual audit findings and resolutions of those findings.	16.0% (4)	40.0% (10)	16.0% (4)	16.0% (4)	4.0% (1)	8.0% (2)	2.76	2
					aı	nswered	question	2
						skipped	question	

69. How many OPPORTUNITIES (or requests) for input regarding budget and planning do you feel each of the following groups have before a decision is made?

	Ample opportunities (more than enough)	Adequate opportunities (enough)	Limited opportunities (less than enough)	No opportunity	l Do Not Know	Rating Average
Administrators	50.0% (13)	34.6% (9)	3.8% (1)	0.0% (0)	11.5% (3)	1.88
Adjunct faculty	3.8% (1)	19.2% (5)	26.9% (7)	11.5% (3)	38.5% (10)	3.62
Confidential Management	24.0% (6)	40.0% (10)	20.0% (5)	0.0% (0)	16.0% (4)	2.44
Classified Staff	20.0% (5)	32.0% (8)	24.0% (6)	4.0% (1)	20.0% (5)	2.72
Full-time faculty	16.0% (4)	40.0% (10)	12.0% (3)	0.0% (0)	32.0% (8)	2.92
Local Community	0.0% (0)	24.0% (6)	20.0% (5)	20.0% (5)	36.0% (9)	3.68
Students	12.0% (3)	20.0% (5)	28.0% (7)	8.0% (2)	32.0% (8)	3.28
				aı	nswered	question
					skipped	question

70. How often do you, or representatives from your group, PARTICIPAT the budget and planning process on campus?								
		Response Percent	Response Count					
Never		8.0%	2					
Limited participation (less than enough)		32.0%	8					
Adequate participation (enough)		24.0%	6					
Ample participation (more than enough)		36.0%	9					
	answere	ed question	25					
	skippe	ed question	3					

71. Please indicate if you have read or reviewed portions of the following AVC documents within the last year.

	l read the document	l referenced portions	l could not find the document	l am not familiar with this document	l did not look for, or read, this document	Rating Average	Respon Coun
Educational Master Plan	26.9% (7)	46.2% (12)	7.7% (2)	7.7% (2)	11.5% (3)	2.31	
Facilities Plan	32.0% (8)	28.0% (7)	8.0% (2)	8.0% (2)	24.0% (6)	2.64	
Technology Plan	38.5% (10)	11.5% (3)	7.7% (2)	7.7% (2)	34.6% (9)	2.88	
Board Policy	28.0% (7)	60.0% (15)	0.0% (0)	4.0% (1)	8.0% (2)	2.04	
Faculty Code of Ethics	23.1% (6)	7.7% (2)	3.8% (1)	19.2% (5)	46.2% (12)	3.58	
College Catalog	26.9% (7)	65.4% (17)	0.0% (0)	0.0% (0)	7.7% (2)	1.96	
Computer Use Guidelines	42.3% (11)	26.9% (7)	3.8% (1)	11.5% (3)	15.4% (4)	2.31	
Enrollment Management Plan	24.0% (6)	48.0% (12)	4.0% (1)	8.0% (2)	16.0% (4)	2.44	
Finance Plan	24.0% (6)	16.0% (4)	8.0% (2)	24.0% (6)	28.0% (7)	3.16	
Matriculation Plan	19.2% (5)	38.5% (10)	0.0% (0)	23.1% (6)	19.2% (5)	2.85	
Basic Skills Plan	12.0% (3)	36.0% (9)	0.0% (0)	16.0% (4)	36.0% (9)	3.28	
Human Resources Plan	16.0% (4)	28.0% (7)	8.0% (2)	20.0% (5)	28.0% (7)	3.16	
Equal Employment Opportunity Policy	26.9% (7)	50.0% (13)	7.7% (2)	0.0% (0)	15.4% (4)	2.27	
AB 1725 on participatory governance	11.5% (3)	42.3% (11)	3.8% (1)	15.4% (4)	26.9% (7)	3.04	
Student Equity Plan	15.4% (4)	38.5% (10)	0.0% (0)	15.4% (4)	30.8% (8)	3.08	
Student code of conduct	38.5% (10)	26.9% (7)	3.8% (1)	7.7% (2)	23.1% (6)	2.50	
College budget	12.0% (3)	68.0% (17)	8.0% (2)	0.0% (0)	12.0% (3)	2.32	
					answered	question	
					skipped	question	

72. Where can you find the agenda/minutes for each of the following campus committees and councils? Please check all that apply to you.

	In my campus mailbox or e-mail	Posted in my work area	Online in myAVC groups	The college's public Web site	l looked but could not find	l have not looked	Response Count
Academic Policy & Procedures (AP&P)	32.0% (8)	0.0% (0)	36.0% (9)	20.0% (5)	0.0% (0)	32.0% (8)	25
Academic Senate	25.0% (6)	0.0% (0)	33.3% (8)	16.7% (4)	4.2% (1)	33.3% (8)	24
Associated Student Organization (ASO)	8.3% (2)	4.2% (1)	29.2% (7)	12.5% (3)	4.2% (1)	58.3% (14)	24
AVC Board of Trustees	28.0% (7)	8.0% (2)	68.0% (17)	32.0% (8)	0.0% (0)	4.0% (1)	25
College Coordinating Council (CCC)	12.5% (3)	4.2% (1)	41.7% (10)	0.0% (0)	0.0% (0)	54.2% (13)	24
Distance Education Committee (DEC)	0.0% (0)	4.2% (1)	41.7% (10)	8.3% (2)	0.0% (0)	54.2% (13)	24
Strategic Planning & Budget Council (SPBC)	29.2% (7)	4.2% (1)	62.5% (15)	0.0% (0)	4.2% (1)	25.0% (6)	24
Enrollment Management	16.7% (4)	4.2% (1)	50.0% (12)	0.0% (0)	4.2% (1)	41.7% (10)	24
Accreditation Steering Committee	20.8% (5)	4.2% (1)	58.3% (14)	4.2% (1)	0.0% (0)	29.2% (7)	24
Mutual Agreement Council	8.3% (2)	4.2% (1)	12.5% (3)	0.0% (0)	4.2% (1)	83.3% (20)	24
Division/department minutes	58.3% (14)	4.2% (1)	20.8% (5)	4.2% (1)	4.2% (1)	33.3% (8)	24
Student Learning Outcomes Committee (SLO)	12.5% (3)	8.3% (2)	50.0% (12)	25.0% (6)	0.0% (0)	29.2% (7)	24
Assessment Committee	8.3% (2)	0.0% (0)	20.8% (5)	4.2% (1)	0.0% (0)	70.8% (17)	24
Professional Development Committee	4.2% (1)	4.2% (1)	25.0% (6)	12.5% (3)	0.0% (0)	66.7% (16)	24
					answered	25	
					skipped	d question	3

73. Please respond to the following statements. (Please check all that apply) During the past year, which opportunities did you have related to participatory governance?

	A committee meeting	A task force or work group	Strategic Planning & Budget Council	A Board of Trustees meeting	Response Count
I was invited to attend	81.0% (17)	52.4% (11)	47.6% (10)	71.4% (15)	21
I was invited to participate or be present at	84.2% (16)	57.9% (11)	26.3% (5)	42.1% (8)	19
I attended voluntarily	52.6% (10)	26.3% (5)	26.3% (5)	68.4% (13)	19
I participated or presented at	89.5% (17)	52.6% (10)	21.1% (4)	26.3% (5)	19
I became a member or representative on	100.0% (18)	50.0% (9)	27.8% (5)	11.1% (2)	18
I chaired or co-chaired	100.0% (14)	57.1% (8)	0.0% (0)	7.1% (1)	14
I read e-mails, memos, or minutes from	95.8% (23)	66.7% (16)	62.5% (15)	75.0% (18)	24
			ans	swered question	24
			S	kipped question	4

74. Please respond to the following statements. In general,

	Strongly Agree	Agree	Neither Agree Nor Disagree	Disagree	Strongly Disagree	l Do Not Know	Rating Average	Respons Count
Institutional leaders create an environment for empowerment, innovation, and excellence.	23.1% (6)	42.3% (11)	19.2% (5)	7.7% (2)	3.8% (1)	3.8% (1)	2.38	2
The role of leadership and the institution's governance and decision-making processes are regularly evaluated to assure institutional integrity and effectiveness.	19.2% (5)	42.3% (11)	15.4% (4)	7.7% (2)	3.8% (1)	11.5% (3)	2.69	2
Institutional leaders incorporate a collegial process that sets values, goals and priorities.	23.1% (6)	38.5% (10)	23.1% (6)	7.7% (2)	3.8% (1)	3.8% (1)	2.42	2
Institutional leaders work and communicate effectively with the communities served by the college.	16.0% (4)	52.0% (13)	16.0% (4)	4.0% (1)	8.0% (2)	4.0% (1)	2.48	2
Institutional leaders provide fair (equitable) distribution of resources to support the effectiveness of the college.	19.2% (5)	42.3% (11)	11.5% (3)	7.7% (2)	15.4% (4)	3.8% (1)	2.69	2
Institutional leaders provide effective and efficient leadership to support the teaching/learning environment.	34.6% (9)	26.9% (7)	23.1% (6)	3.8% (1)	7.7% (2)	3.8% (1)	2.35	2
					aı	nswered	question	2
						skipped	question	

75. Where do you get information on important college issues? (Please check all that apply)

		Response Percent	Response Count
Open forums with the President		34.6%	9
My vice president		53.8%	14
My dean, director, or supervisor		53.8%	14
My committee representatives		42.3%	11
My union representatives		15.4%	4
My Academic Senate representatives		19.2%	5
My co-workers		57.7%	15
AVC e-mail updates		88.5%	23
myAVC updates		53.8%	14
External sources (e.g., A.V. Press)		34.6%	9
Advisory Committee meetings		23.1%	6
	answere	ed question	26
	skippe	d question	2

76. Please respond to the following statements. (Please check all that apply)

	I am not able to attend.	l feel comfortable attending.	l feel comfortable voicing my opinion.	l do not feel comfortable voicing my opinion.	Response Count
Department Staff meetings	0.0% (0)	68.0% (17)	68.0% (17)	8.0% (2)	25
Division meetings	17.4% (4)	56.5% (13)	43.5% (10)	17.4% (4)	23
Staff meetings in other departments	47.8% (11)	34.8% (8)	26.1% (6)	8.7% (2)	23
Participatory governance Committee meetings (other than SPBC)	15.0% (3)	65.0% (13)	45.0% (9)	10.0% (2)	20
SPBC meetings	30.0% (6)	65.0% (13)	25.0% (5)	10.0% (2)	20
Board of Trustee meetings	8.0% (2)	80.0% (20)	16.0% (4)	16.0% (4)	25
Advisory Committee meetings	16.0% (4)	72.0% (18)	40.0% (10)	8.0% (2)	25
			ans	swered question	26
			Si	kipped question	2

77. If you are not able to attend, or do not feel comfortable at any of the above open meetings, please tell us why.

	Response Count
	6
answered question	6
skipped question	22

78. How long have you worked at AVC?				
		Response Percent	Response Count	
Less than one year		11.5%	3	
1-4 years		19.2%	5	
5-10 years		23.1%	6	
11-15 years		23.1%	6	
16-25 years		19.2%	5	
more than 25 years		0.0%	0	
I prefer not to answer		3.8%	1	
	answere	ed question	26	
	skippe	ed question	2	

79. What is your primary role on campus? (Check only ONE primary role.)			
		Response Percent	Response Count
Adjunct faculty		0.0%	0
Administrator		42.3%	11
Classified professional		7.7%	2
Confidential Management/Supervisory		34.6%	9
Full-time faculty		0.0%	0
Part-time hourly staff		0.0%	0
Student worker		0.0%	0
I prefer not to answer.		15.4%	4
	answere	ed question	26
	skippe	ed question	2

80. Which department or divisions do you work in? (Please check all that apply)

	Response Percent	Response Count
Academic Senate	0.0%	0
Administration	19.2%	5
Admissions & Records	3.8%	1
Physical Education and Athletics	0.0%	0
Bookstore	3.8%	1
Business, Computer Studies, and Economic Development	0.0%	0
Business Office	0.0%	0
Cafeteria	3.8%	1
Campus Security	0.0%	0
Career and Transfer Center	0.0%	0
Corporate and Community Services	0.0%	0
Counseling	3.8%	1
Facilities (Custodial, Grounds & Maintenance)	11.5%	3
GED	0.0%	0
Health Sciences	7.7%	2
Human Resources (incl. payroll)	0.0%	0
Information Technology Services	3.8%	1
Institutional Advancement	3.8%	1
Instructional Services/Extended Services	0.0%	0
IMC and Graphic Arts	0.0%	0
Language Arts	3.8%	1
Learning Center	0.0%	0

Library		0.0%	0
Math, Science, and Engineering		3.8%	1
Social & Behavioral Sciences		0.0%	0
Technical Education		3.8%	1
Student Development		3.8%	1
Student Services (CalWORKS, DSS, EOP&S) JPC, STAR, Veterans Affairs)		19.2%	5
Visual and Performing Arts		3.8%	1
Welcome Center		0.0%	0
I prefer not to answer		7.7%	2
Other (please specify)		3.8%	1
	answere	ed question	26
	skippe	ed question	2

81. What is your gender?				
		Response Percent	Response Count	
Female		42.3%	11	
Male		38.5%	10	
I prefer not to answer		19.2%	5	
	answer	ed question	26	
	skipp	ed question	2	

82. What is your race/ethnic identity? *Note: For the purposes of this study only, the term Hispanic/Latino refers to an individual who self-reports as a descendant of a Spanish-speaking heritage, and includes, but is not limited to, Mexican-Americans, Mexicans, Puerto Ricans, Cubans, and other Latin races.

		Response Percent	Response Count
African American/Black		11.5%	3
Asian/Pacific Islander (not Filipino)		0.0%	0
Caucasian/White		50.0%	13
Filipino		0.0%	0
Hispanic/Latino(a)		7.7%	2
Native American		3.8%	1
I prefer not to answer		19.2%	5
Other (please specify)		7.7%	2
	answere	ed question	26
	skippe	ed question	2