

3. Place a check under each topic that you have discussed AT LEAST THREE TIMES DURING THE 2008-2009 ACADEMIC YEAR with each of the following groups. (Check all that apply.)

	The college mission	Institutional planning	Student learning outcomes	Response Count
Discussed with students	24.4% (30)	26.0% (32)	94.3% (116)	123
Discussed with friends/public	36.4% (39)	50.5% (54)	72.9% (78)	107
Discussed with colleagues/coworkers	43.7% (69)	67.1% (106)	93.7% (148)	158
Discussed with members of SPBC	50.0% (15)	76.7% (23)	76.7% (23)	30
Discussed with members of AP&P	32.9% (23)	40.0% (28)	92.9% (65)	70
Discussed with members of the Academic Senate	47.8% (32)	65.7% (44)	94.0% (63)	67
Discussed during division/department/staff meetings	46.5% (67)	72.9% (105)	95.1% (137)	144
			answered question	173
			skipped question	16

4. In the past year, how many times have you participated in each of the following?

	None	1-5 times	6-10 times	11 or more times	Not applicable to my role	Response Count		
Gathered research data to support institutional planning	28.0% (49)	51.4% (90)	3.4% (6)	6.3% (11)	10.9% (19)	175		
Dialogued with other departments and observed how they carry out the campus mission	44.1% (75)	38.2% (65)	5.3% (9)	1.2% (2)	11.2% (19)	170		
Participated in extracurricular campus activities (e.g., Black History Month, Cinco de Mayo, Women's Conference)	29.7% (52)	49.7% (87)	12.0% (21)	4.6% (8)	4.0% (7)	175		
answered question								
				skipp	ed question	9		

5. In the past year, how many times have you worked with others in your department on each of the following?

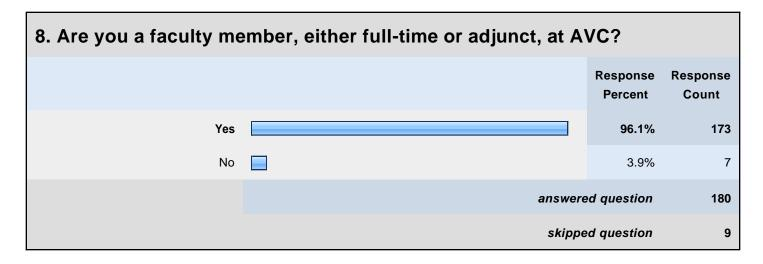
	None	1-5 times	6-10 times	11 or more times	Rating Average	Response Count			
Revising a department goal	31.8% (55)	57.8% (100)	7.5% (13)	2.9% (5)	1.82	173			
Developing a department/division student learning outcome	17.9% (31)	49.1% (85)	19.7% (34)	13.3% (23)	2.28	173			
Developing a department/division operational outcome	47.0% (79)	42.3% (71)	6.5% (11)	4.2% (7)	1.68	168			
		177							
		skipped question							

6. Please respond to the following statements:

	Strongly Agree	Agree	Neither Agree Nor Disagree	Disagree	Strongly Disagree	l Do Not Know	Rating Average	Respons Count
The campus uses the mission statement in decision-making.	12.2% (21)	44.2% (76)	16.9% (29)	4.1% (7)	2.9% (5)	19.8% (34)	3.01	17
The campus maintains an ongoing dialogue about continuous improvement.	19.1% (33)	57.8% (100)	9.2% (16)	5.8% (10)	5.8% (10)	2.3% (4)	2.28	17
The campus maintains a collegial dialogue about campus Program review is effectively used in the decision-making process.	11.6% (20)	40.7% (70)	25.0% (43)	9.3% (16)	5.8% (10)	7.6% (13)	2.80	17
The campus states its goals clearly.	12.9% (22)	47.4% (81)	21.1% (36)	9.4% (16)	5.3% (9)	4.1% (7)	2.59	17
The campus states its Institutional Learning Outcomes in measurable terms.	9.8% (17)	43.9% (76)	22.0% (38)	11.6% (20)	4.6% (8)	8.1% (14)	2.82	17
					a	nswered	question	17
						skipped	question	1

7. Have you used data from AVC's Office of Institutional Research and Planning (OISP) to support/consider changes in program effectiveness at AVC? If so, please tell us the name of the program and what was considered as a result of the findings.

	Response Count
	36
answered question	36
skipped question	153



9. Please respond to the following statements:										
	Always	Almost Always	Sometimes	Rarely	Never	l Do Not Know	Rating Average	Response Count		
I am able to identify learning support needs of my students.	25.2% (41)	46.6% (76)	27.0% (44)	0.6% (1)	0.6% (1)	0.0% (0)	2.05	163		
AVC provides services and programs that address the needs of my students.	26.7% (44)	47.9% (79)	24.2% (40)	1.2% (2)	0.0% (0)	0.0% (0)	2.00	165		
Counseling services support student development and success.	17.7% (29)	39.6% (65)	26.8% (44)	5.5% (9)	0.6% (1)	9.8% (16)	2.24	164		
Student support services use evaluations to identify the needs of students.	14.6% (24)	33.5% (55)	17.1% (28)	1.8% (3)	1.2% (2)	31.7% (52)	2.14	164		
Library and other learning support services use evaluations to better understand the needs of students.	17.6% (29)	31.5% (52)	10.3% (17)	1.8% (3)	0.6% (1)	38.2% (63)	1.97	165		
					é	answered	question	166		
						skipped	question	23		

10. Please respond to the following statements. Each semester...

	Always	Almost Always	Sometimes	Rarely	Never	Rating Average	Response Count
I develop my syllabus based on the course outline of record.	94.4% (152)	3.7% (6)	1.9% (3)	0.0% (0)	0.0% (0)	1.07	161
I identify student learning outcomes and assessments for my course or program.	77.4% (123)	13.2% (21)	7.5% (12)	1.3% (2)	0.6% (1)	1.35	159
I revise my methods of evaluation to measure achievement of student learning outcomes/measurable objectives.	61.5% (99)	24.2% (39)	9.3% (15)	3.1% (5)	1.9% (3)	1.60	161
I use AP&P procedures to develop or revise courses or programs.	62.5% (100)	15.6% (25)	10.0% (16)	5.0% (8)	6.9% (11)	1.78	160
I revise my methods of instruction to reflect the diverse needs and learning styles of my students.	64.2% (104)	25.9% (42)	7.4% (12)	1.9% (3)	0.6% (1)	1.49	162
	answered question						162
					skipped	question	27

11. Quality of instructional programs. Please indicate how strongly you agree or disagree with the following statements. Select N/A if you have not used the service.

	Always	Almost Always	Sometimes	Rarely	Never	Rating Average	Response Count	
I use equipment from the IMC to enhance classroom instruction.	18.5% (30)	11.7% (19)	33.3% (54)	22.2% (36)	14.2% (23)	3.02	162	
I use media from the IMC for meetings, special events, training, etc.	8.8% (14)	9.4% (15)	28.9% (46)	16.4% (26)	36.5% (58)	3.62	159	
I hold or attend a class or training in one of the multimedia classrooms in the IMC.	5.6% (9)	5.6% (9)	19.8% (32)	15.4% (25)	53.7% (87)	4.06	162	
I suggest multimedia titles to be purchased for the multimedia classrooms in the IMC.	4.4% (7)	3.8% (6)	17.5% (28)	23.1% (37)	51.3% (82)	4.13	160	
IMC services are sufficient to meet my needs.	21.5% (34)	38.6% (61)	25.9% (41)	6.3% (10)	7.6% (12)	2.40	158	
If IMC serv	vices are no	t sufficient to	o met your nee	ds, please	specify the c	leficiency.	35	
answered question								
					skipped	question	26	

12. Ongoing Instruction. Please indicate how strongly you agree or disagree the following statements. Select N/A if you have not used the service.

	Strongly Agree	Agree	Neither Agree Nor Disagree	Disagree	Strongly Disagree	l Do Not Know	I Do Not Attend IMC Training	Rating Average
Training from the IMC staff on the use of multimedia equipment is sufficient.	14.0% (23)	19.5% (32)	9.8% (16)	6.7% (11)	1.2% (2)	15.2% (25)	33.5% (55)	3.11
Training from IMC staff on podcasting is sufficient.	6.2% (10)	6.8% (11)	10.5% (17)	7.4% (12)	1.2% (2)	31.5% (51)	36.4% (59)	4.34
							answered	question
							skipped	question

13. Adequate access and IMC evaluation. Please indicate how strongly you a or disagree with the following statements. Select N/A if you have not used th service.

	Strongly Agree	Agree	Neither Agree Nor Disagree	Disagree	Strongly Disagree	l Do Not Know	N/A	Rating Average
The IMC hours of operation are adequate for my needs.	14.5% (24)	40.6% (67)	10.3% (17)	4.8% (8)	3.6% (6)	8.5% (14)	17.6% (29)	2.61
Equipment and multimedia from the IMC are adequate at the South Valley site.	2.5% (4)	6.8% (11)	8.1% (13)	2.5% (4)	0.6% (1)	42.9% (69)	36.6% (59)	4.90
						aı	nswered	question
						:	skipped	question

14. Please indicate how often you use the following for work or instruction:

	Always	Almost Always	Sometimes	Rarely	Never	Rating Average	Response Count
I use the IMC Web site	4.3% (7)	3.1% (5)	10.4% (17)	18.4% (30)	63.8% (104)	4.34	163
I use the IMC podcasting site	1.3% (2)	1.3% (2)	3.1% (5)	10.6% (17)	83.8% (134)	4.74	160
	answered question						
					skipped	question	25

15. Within the last year, have you participated in some form of evaluation for the following areas?

	Yes	Νο	I Do Not Remember	Response Count
Instructional Media Services (IMC)	11.5% (19)	70.9% (117)	17.6% (29)	165
Learning Center (LC)	19.4% (32)	68.5% (113)	12.1% (20)	165
Library Services	17.5% (29)	68.1% (113)	14.5% (24)	166
Information Technology Services (ITS)	50.9% (83)	41.7% (68)	7.4% (12)	163
			answered question	166
			skipped question	23

16. Quality of instructional programs. Please indicate how strongly you agree or disagree with the following statement.

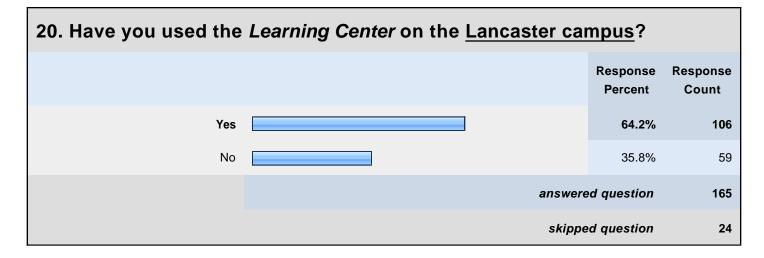
	Strongly Agree	Agree	Neither Agree Nor Disagree	Disagree	Strongly Disagree	I Do Not Use The Tutoring Services	Rating Average	Respc Cou
The learning center's tutoring options are comprehensive.	21.8% (36)	37.6% (62)	16.4% (27)	5.5% (9)	0.6% (1)	18.2% (30)	2.09	
	answered question							
						skipped	question	

17. Quality of instructional programs. Please respond to the following statements.

	Yes	Νο	Response Count
I have referred students to tutoring.	88.2% (142)	11.8% (19)	161
I have referred a student to be a tutor.	65.2% (105)	34.8% (56)	161
I have used the Learning Center's Web site.	33.5% (54)	66.5% (107)	161
Faculty from the Learning Center have conducted a workshop for my students.	37.8% (59)	62.2% (97)	156
		answered question	162
		skipped question	27

19. Adequate access, maintenance, and security. Please indicate how strongly you agree or disagree with the following statements regarding the Learning Center at the Palmdale site.

	Strongly Agree	Agree	Neither Agree Nor Disagree	Disagree	Strongly Disagree	Rating Average	Response Count
The Learning Center hours are adequate to meet my needs.	46.7% (7)	26.7% (4)	13.3% (2)	13.3% (2)	0.0% (0)	1.93	15
The Learning Center facilities meet my needs.	40.0% (6)	40.0% (6)	6.7% (1)	6.7% (1)	6.7% (1)	2.00	15
I would like more online services for the Learning Center.	28.6% (4)	35.7% (5)	21.4% (3)	14.3% (2)	0.0% (0)	2.21	14
					answered	question	15
					skipped	question	174



21. Adequate access, maintenance, and security. Please indicate how strongly you agree or disagree with the following statements regarding the Learning Center on the Lancaster campus.

	Strongly Agree	Agree	Neither Agree Nor Disagree	Disagree	Strongly Disagree	Rating Average	Response Count
The Learning Center hours are adequate to meet my needs.	27.4% (29)	54.7% (58)	14.2% (15)	3.8% (4)	0.0% (0)	1.94	106
The Learning Center facilities meet my needs.	26.4% (28)	53.8% (57)	17.0% (18)	0.9% (1)	1.9% (2)	1.98	106
I would like more online services for the Learning Center.	21.4% (22)	21.4% (22)	54.4% (56)	2.9% (3)	0.0% (0)	2.39	103
					answered	question	106
					skipped	question	83

22. Quality of instructional programs. Please indicate how strongly you agree or disagree with the following statements. Select N/A if you have not used the service.

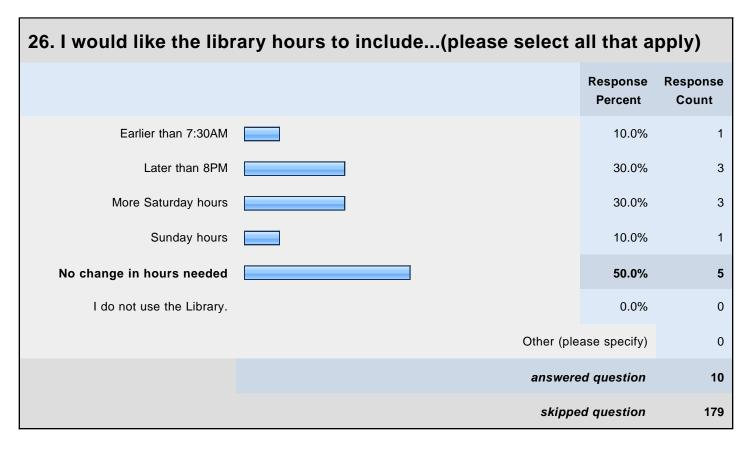
	Strongly Agree	Agree	Neither Agree Nor Disagree	Disagree	Strongly Disagree	l Do Not Know	Rating Average	Respons Count
The Library book collection is up to date.	3.1% (5)	32.9% (53)	23.0% (37)	11.8% (19)	5.6% (9)	23.6% (38)	3.55	16
answered question						16		
						skipped	question	2

23. Please respond to the following statements.						
	Yes	Νο	N/A	Response Count		
I have used the Library web site.	60.2% (97)	32.9% (53)	6.8% (11)	161		
As an instructor, I have contacted a librarian to recommend Library materials in my discipline.	42.1% (67)	48.4% (77)	9.4% (15)	159		
I have participated in weeding titles in my discipline from Library shelves.	19.5% (31)	65.4% (104)	15.1% (24)	159		
A faculty librarian has presented a research methods workshop for my students.	24.7% (39)	58.2% (92)	17.1% (27)	158		
			answered question	162		
			skipped question	27		

24. Have you used Library services at the Palmdale site?							
	Response Percent	Response Count					
Yes	4.3%	7					
No	95.7%	154					
answer	ed question	161					
skippe	ed question	28					

25. Adequate access. Please indicate how strongly you agree or disagree with the following statements. Select N/A if you have not used the service.

	Yes	No	No Opinion	Response Count
Library services are adequate for my needs.	80.0% (8)	20.0% (2)	0.0% (0)	10
Library facilities are adequate for my needs.	80.0% (8)	20.0% (2)	0.0% (0)	10
I feel comfortable and/or secure when I visit or use the Library.	90.0% (9)	10.0% (1)	0.0% (0)	10
I would like free wireless Internet service in the Library.	90.0% (9)	0.0% (0)	10.0% (1)	10
			answered question	10
			skipped question	179



27. I come to the Library to(please select all that apply)						
		Response Percent	Response Count			
Do research		37.5%	3			
Make photocopies		37.5%	3			
Return borrowed materials		37.5%	3			
Use reserve materials		25.0%	2			
Use the Internet		12.5%	1			
Use group study rooms		12.5%	1			
I do not use the Library.		25.0%	2			
	Other (ple	ase specify)	2			
	answere	ed question	8			
	skippe	ed question	181			

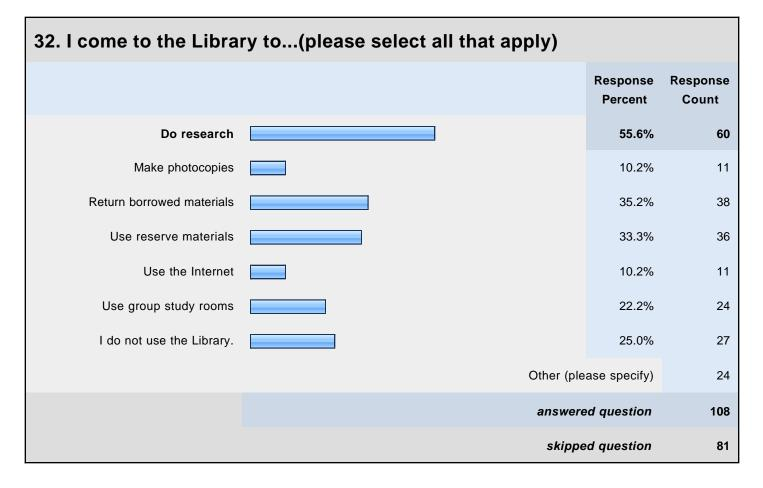
28. I use the Library in the							
		Response Percent	Response Count				
Morning		70.0%	7				
Afternoon		50.0%	5				
Evening		20.0%	2				
I do not use the Library.		20.0%	2				
	answere	ed question	10				
	skippe	ed question	179				

29. Have you used Library services at the Lancaster campus?						
		Response Percent	Response Count			
Yes		77.1%	121			
No		22.9%	36			
	answer	ed question	157			
	skipp	ed question	32			

30. Adequate access. Please indicate how strongly you agree or disagree with the following statements. Select N/A if you have not used the service.

	Yes	No	No Opinion	Response Count
Library services are adequate for my needs.	77.6% (97)	11.2% (14)	11.2% (14)	125
Library facilities are adequate for my needs.	79.8% (99)	9.7% (12)	10.5% (13)	124
I feel comfortable and/or secure when I visit or use the Library.	89.5% (111)	4.0% (5)	6.5% (8)	124
I would like free wireless Internet service in the Library.	71.2% (89)	4.0% (5)	24.8% (31)	125
			answered question	125
			skipped question	64

31. I would like the library hours to include(please select all that apply)							
			Response Percent	Response Count			
Earlier than 7:30AM			13.9%	17			
Later than 8PM			31.1%	38			
More Saturday hours			41.8%	51			
Sunday hours			14.8%	18			
No change in hours needed			37.7%	46			
I do not use the Library.			9.0%	11			
		Other (ple	ase specify)	6			
		answere	d question	122			
		skippe	d question	67			



33. I use the Library in the									
		Respo Perc		Response Count					
Morning		33	3.0%	37					
Afternoon		63	3.4%	71					
Evening		24	4.1%	27					
I do not use the Library.		23	3.2%	26					
		answered ques	tion	112					
		skipped ques	tion	77					

34. In the past year, have you									
	Yes	Νο	Rating Average	Response Count					
Served on a hiring committee?	37.9% (61)	62.1% (100)	1.62	161					
Received training on selection criteria, recruitment and minimum qualifications for open positions?	41.3% (66)	58.8% (94)	1.59	160					
Received training in Equal Employment Opportunity guidelines?	37.3% (59)	62.7% (99)	1.63	158					
Received training in your job responsibilities (such as staff training or professional development)?	66.9% (107)	33.1% (53)	1.33	160					
		answered	question	161					
		skipped	question	28					

35. Please respond to the following statements. In your opinion...

	Strongly Agree	Agree	Neither Agree Nor Disagree	Disagree	Strongly Disagree	l Do Not Know	Rating Average	Respons Count
The college is proactive and consistent in supporting equal employment opportunities.	28.1% (45)	40.0% (64)	16.9% (27)	4.4% (7)	0.6% (1)	10.0% (16)	2.39	16
Personnel policies and procedures are fairly and consistently applied.	17.5% (28)	38.8% (62)	15.0% (24)	11.3% (18)	3.8% (6)	13.8% (22)	2.86	16
The college uses clear criteria for selecting applicants to interview for open positions.	19.4% (31)	43.1% (69)	12.5% (20)	5.6% (9)	2.5% (4)	16.9% (27)	2.79	16
The information in my personnel record is accurate and complete.	15.0% (24)	28.8% (46)	5.6% (9)	2.5% (4)	0.0% (0)	48.1% (77)	3.88	16
The college uses evaluations to encourage and improve employee performance.	17.7% (28)	48.1% (76)	15.2% (24)	7.0% (11)	2.5% (4)	9.5% (15)	2.57	15
The college promotes sensitivity to, and understanding of, the diverse academic, socioeconomic, cultural, disability, and ethnic backgrounds of its employees.	25.8% (41)	44.0% (70)	13.8% (22)	4.4% (7)	0.0% (0)	11.9% (19)	2.45	15
The college provides adequate opportunities for training to support faculty and staff in performing their jobs.	13.8% (22)	43.8% (70)	18.1% (29)	15.0% (24)	3.8% (6)	5.6% (9)	2.68	16
Human Resources is sensitive to, and maintains, the confidentiality of personnel records and information.	15.1% (24)	42.8% (68)	13.2% (21)	1.9% (3)	0.0% (0)	27.0% (43)	3.10	15
The job duties in my job description reflect the duties I perform.	26.8% (42)	52.9% (83)	8.9% (14)	5.1% (8)	0.6% (1)	5.7% (9)	2.17	15
The college hires highly qualified employees.	17.5% (27)	46.8% (72)	20.8% (32)	7.1% (11)	2.6% (4)	5.2% (8)	2.46	15
There is an adequate number of personnel to support the college programs and services.	9.5% (15)	22.2% (35)	19.6% (31)	25.3% (40)	10.8% (17)	12.7% (20)	3.44	15
The organizational structure of								

AVC's personnel adequately supports the college's programs and services.	8.2% (13)	27.8% (44)	25.3% (40)	20.9% (33)	6.3% (10)	11.4% (18)	3.23	15
		answered question						
					5	skipped q	uestion	2

36. Where can you find written documentation for each of the following?									
	Procedures on how to file a grievance	Procedures on how to file a complaint	Written Code of Professional Ethics	Information on Personnel Policies and Procedures	Response Count				
In the college catalog	47.5% (28)	67.8% (40)	54.2% (32)	28.8% (17)	59				
In the schedule of classes	41.9% (13)	64.5% (20)	38.7% (12)	38.7% (12)	31				
In the Student Code of Conduct pamphlet	51.8% (29)	62.5% (35)	48.2% (27)	30.4% (17)	56				
Online via the AVC Web or Intranet	80.0% (60)	73.3% (55)	65.3% (49)	74.7% (56)	75				
In the union contracts	94.5% (86)	63.7% (58)	34.1% (31)	52.7% (48)	91				
Posted in my work area	69.2% (9)	30.8% (4)	53.8% (7)	38.5% (5)	13				
In the student/employee/faculty handbook	74.2% (69)	69.9% (65)	72.0% (67)	73.1% (68)	93				
In various internal documents	59.1% (26)	52.3% (23)	50.0% (22)	75.0% (33)	44				
I looked, but could not find.	100.0% (7)	71.4% (5)	57.1% (4)	57.1% (4)	7				
I have not looked.	72.0% (54)	85.3% (64)	81.3% (61)	64.0% (48)	75				
			ans	swered question	157				
			SI	kipped question	32				

37. Do you attend classes, teach classes, or work at the Lancaster campus? Response Response Percent Count Yes 95.6% 153 No 4.4% 7 answered question 160 skipped question 29

38. In the past year, how often have you had problems accessing the following areas, buildings, or classrooms?

	Never	1-5 times	6-10 times	11 or more times	l Do Not Use This Facility	Rating Average	Response Count
Athletic Courts/Fields	26.7% (39)	3.4% (5)	0.7% (1)	4.8% (7)	64.4% (94)	3.77	146
Bookstore	64.4% (94)	20.5% (30)	4.1% (6)	0.0% (0)	11.0% (16)	1.73	146
Cafeteria	60.7% (88)	18.6% (27)	0.7% (1)	4.1% (6)	15.9% (23)	1.96	145
Classrooms	61.0% (89)	24.7% (36)	6.2% (9)	6.8% (10)	1.4% (2)	1.63	146
Computer Labs	51.4% (75)	10.3% (15)	3.4% (5)	2.1% (3)	32.9% (48)	2.55	146
Faculty Offices	64.4% (94)	16.4% (24)	3.4% (5)	6.2% (9)	9.6% (14)	1.80	146
Gym & Pool	20.5% (30)	4.8% (7)	0.7% (1)	0.7% (1)	73.3% (107)	4.01	146
Library	67.1% (96)	15.4% (22)	0.7% (1)	2.1% (3)	14.7% (21)	1.82	143
Learning Center	67.8% (99)	10.3% (15)	2.7% (4)	0.0% (0)	19.2% (28)	1.92	146
Student Services	66.0% (95)	11.1% (16)	2.1% (3)	2.1% (3)	18.8% (27)	1.97	144
Work Areas	59.9% (85)	16.2% (23)	0.7% (1)	5.6% (8)	17.6% (25)	2.05	142
					Other (pleas	e specify)	8
					answered	question	147
					skipped	question	42

39. For areas that you had difficulty accessing, please check all the reasons that apply.

	No access for the disabled	No keys to the building	No keys to the room	Hours of operation	N/A	Response Count
Athletic Courts/Fields	0.0% (0)	1.2% (1)	1.2% (1)	6.2% (5)	91.4% (74)	81
Bookstore	0.0% (0)	0.0% (0)	1.3% (1)	28.2% (22)	70.5% (55)	78
Cafeteria	0.0% (0)	0.0% (0)	1.3% (1)	28.6% (22)	71.4% (55)	77
Classrooms	0.0% (0)	13.8% (11)	27.5% (22)	7.5% (6)	61.3% (49)	80
Computer Labs	0.0% (0)	1.4% (1)	5.4% (4)	6.8% (5)	87.8% (65)	74
Faculty Offices	1.4% (1)	15.1% (11)	5.5% (4)	4.1% (3)	78.1% (57)	73
Gym & Pool	0.0% (0)	1.3% (1)	2.7% (2)	2.7% (2)	93.3% (70)	75
Library	0.0% (0)	1.4% (1)	1.4% (1)	21.6% (16)	75.7% (56)	74
Learning Center	0.0% (0)	2.7% (2)	1.4% (1)	13.7% (10)	83.6% (61)	73
Student Services	0.0% (0)	0.0% (0)	1.4% (1)	13.7% (10)	84.9% (62)	73
Work Areas	1.3% (1)	9.0% (7)	9.0% (7)	9.0% (7)	80.8% (63)	78
				Other (pl	ease specify)	21
	answered question					
				skipp	ed question	79

40. How adequate are the following areas, buildings, or classrooms? (For the following question, adequate means *meets or exceeds your needs*.)

	Completely Adequate	Somewhat Adequate	Neither Adequate Nor Inadequate	Somewhat Inadequate	Completely Inadequate	N/A	Ratiı Avera
Athletic Courts/Fields	10.3% (14)	12.5% (17)	6.6% (9)	2.2% (3)	1.5% (2)	66.9% (91)	2.
Bookstore	28.8% (40)	41.0% (57)	7.2% (10)	9.4% (13)	2.2% (3)	11.5% (16)	2
Cafeteria	26.4% (37)	27.1% (38)	8.6% (12)	17.1% (24)	3.6% (5)	17.1% (24)	2.
Classrooms	19.0% (27)	38.0% (54)	8.5% (12)	26.8% (38)	2.8% (4)	4.9% (7)	2.
Computer Labs	19.7% (27)	22.6% (31)	9.5% (13)	10.9% (15)	0.7% (1)	36.5% (50)	2
Faculty Offices	21.4% (30)	32.9% (46)	8.6% (12)	15.0% (21)	8.6% (12)	13.6% (19)	2.
Gym & Pool	8.0% (11)	7.3% (10)	7.3% (10)	2.2% (3)	1.5% (2)	73.7% (101)	2.
Library	30.7% (43)	38.6% (54)	10.0% (14)	4.3% (6)	0.0% (0)	16.4% (23)	1.
Learning Center	28.3% (39)	39.9% (55)	6.5% (9)	2.9% (4)	0.0% (0)	22.5% (31)	1.
Student Services	19.6% (27)	37.0% (51)	10.9% (15)	2.2% (3)	2.2% (3)	28.3% (39)	2.
Work Areas	20.3% (27)	30.8% (41)	12.0% (16)	7.5% (10)	2.3% (3)	27.1% (36)	2.
					Oth	er (pleas	e speci
					ai	nswered	questi
						skipped	questi

41. Please indicate how strongly you agree or disagree with the following statements. Select N/A if you have not used the service.

	Strongly Agree	Agree	Neither Agree Nor Disagree	Disagree	Strongly Disagree	l Do Not Know	N/A	Rating Average	R
I feel safe when I am on campus.	31.8% (47)	46.6% (69)	11.5% (17)	8.8% (13)	1.4% (2)	0.0% (0)	0.0% (0)	2.01	
The lighting on campus is adequate.	23.6% (35)	31.1% (46)	14.2% (21)	23.0% (34)	5.4% (8)	2.7% (4)	0.0% (0)	2.64	
The exterior campus looks attractive and inviting.	24.3% (36)	43.2% (64)	16.2% (24)	11.5% (17)	4.7% (7)	0.0% (0)	0.0% (0)	2.29	
The interior campus (i.e. classrooms, labs, and office areas) are well maintained.	7.5% (11)	32.7% (48)	22.4% (33)	28.6% (42)	8.2% (12)	0.0% (0)	0.7% (1)	2.97	
The classroom facilities (i.e. desks, tables, chairs, whiteboards) are adequate.	10.2% (15)	29.9% (44)	12.2% (18)	32.7% (48)	12.9% (19)	0.7% (1)	1.4% (2)	3.10	
	answered question								
skipped question									

42. In the past month, how many times have you observed the presence of security officers on campus?

	Never	1-5 times	6-10 times	11 or more times	Not sure	N/A	Response Count	
Lancaster Campus	2.0% (3)	26.4% (39)	16.2% (24)	52.7% (78)	2.7% (4)	0.0% (0)	148	
	answered question							
					skippea	l question	41	

43. If you felt unsafe on campus within the past year, please describe when and where you felt unsafe and what you suggest can be done about it.					
		Response Count			
		27			
	answered question	27			
	skipped question	162			

44. Have you observed areas that are a health or safety hazard?								
		Response Percent	Response Count					
No		58.5%	83					
Yes		41.5%	59					
	If yes, please te	ell us about it.	52					
	answe	red question	142					
	skipp	ed question	47					

45. Do you attend classes, teach classes, or work at the Palmdale Site?								
	Response Percent	Response Count						
Yes	16.2%	25						
No	83.8%	129						
	answered question	154						
	skipped question	35						

Г

46. In the past year, how often have you had problems accessing the following areas, buildings, or classrooms?

	Never	1-5 times	6-10 times	11 or more times	l Do Not Use This Facility	Rating Average	Response Count
Bookstore	33.3% (8)	4.2% (1)	0.0% (0)	0.0% (0)	62.5% (15)	3.54	24
Cafeteria	39.1% (9)	4.3% (1)	0.0% (0)	0.0% (0)	56.5% (13)	3.30	23
Classrooms	56.0% (14)	28.0% (7)	0.0% (0)	4.0% (1)	12.0% (3)	1.88	25
Computer Labs	39.1% (9)	8.7% (2)	0.0% (0)	4.3% (1)	47.8% (11)	3.13	23
Faculty Offices	45.8% (11)	16.7% (4)	0.0% (0)	4.2% (1)	33.3% (8)	2.63	24
Library	41.7% (10)	0.0% (0)	0.0% (0)	4.2% (1)	54.2% (13)	3.29	24
Learning Center	52.2% (12)	0.0% (0)	0.0% (0)	4.3% (1)	43.5% (10)	2.87	23
Student Services	41.7% (10)	4.2% (1)	0.0% (0)	4.2% (1)	50.0% (12)	3.17	24
Work Areas	47.8% (11)	4.3% (1)	0.0% (0)	4.3% (1)	43.5% (10)	2.91	23
					Other (pleas	e specify)	2
					answered	question	25
					skipped	question	164

47. For areas that you had difficulty accessing, please check all the reasons that apply.

	No access for the disabled	No keys to the building	No keys to the room	Hours of operation	N/A	Response Count
Bookstore	6.7% (1)	0.0% (0)	0.0% (0)	0.0% (0)	93.3% (14)	15
Cafeteria	6.7% (1)	0.0% (0)	0.0% (0)	0.0% (0)	93.3% (14)	15
Classrooms	11.1% (2)	22.2% (4)	27.8% (5)	0.0% (0)	55.6% (10)	18
Computer Labs	0.0% (0)	12.5% (2)	0.0% (0)	0.0% (0)	87.5% (14)	16
Faculty Offices	6.3% (1)	6.3% (1)	6.3% (1)	0.0% (0)	81.3% (13)	16
Library	0.0% (0)	6.7% (1)	0.0% (0)	0.0% (0)	93.3% (14)	15
Learning Center	0.0% (0)	7.1% (1)	0.0% (0)	0.0% (0)	92.9% (13)	14
Student Services	0.0% (0)	6.3% (1)	6.3% (1)	6.3% (1)	81.3% (13)	16
Work Areas	0.0% (0)	12.5% (2)	0.0% (0)	0.0% (0)	87.5% (14)	16
				Other (p	lease specify)	3
answered question						19
				skipp	oed question	170

48. How adequate are the following areas, buildings, or classrooms? (For the following question, adequate means *meets or exceeds your needs*.)

	Completely Adequate	Somewhat Adequate	Neither Adequate Nor Inadequate	Somewhat Inadequate	Completely Inadequate	N/A	Ratiı Avera
Bookstore	16.0% (4)	20.0% (5)	0.0% (0)	0.0% (0)	12.0% (3)	52.0% (13)	2.
Cafeteria	16.0% (4)	20.0% (5)	0.0% (0)	4.0% (1)	12.0% (3)	48.0% (12)	2.
Classrooms	30.8% (8)	50.0% (13)	0.0% (0)	11.5% (3)	0.0% (0)	7.7% (2)	1.
Computer Labs	12.0% (3)	36.0% (9)	4.0% (1)	4.0% (1)	12.0% (3)	32.0% (8)	2
Faculty Offices	20.0% (5)	36.0% (9)	0.0% (0)	8.0% (2)	16.0% (4)	20.0% (5)	2
Library	12.5% (3)	20.8% (5)	0.0% (0)	4.2% (1)	12.5% (3)	50.0% (12)	2
Learning Center	16.0% (4)	32.0% (8)	0.0% (0)	8.0% (2)	8.0% (2)	36.0% (9)	2.
Student Services	12.0% (3)	40.0% (10)	4.0% (1)	4.0% (1)	16.0% (4)	24.0% (6)	2
Work Areas	12.0% (3)	28.0% (7)	4.0% (1)	8.0% (2)	12.0% (3)	36.0% (9)	2.
					Oth	er (pleas	e speci
					a	nswered	questi
						skipped	questi

49. Please indicate how strongly you agree or disagree with the following statements. Select N/A if you have not used the service.

	Strongly Agree	Agree	Neither Agree Nor Disagree	Disagree	Strongly Disagree	l Do Not Know	N/A	Rating Average	R
I feel safe when I am at the Palmdale site.	30.8% (8)	38.5% (10)	3.8% (1)	19.2% (5)	3.8% (1)	0.0% (0)	3.8% (1)	2.24	
The lighting at the Palmdale site is adequate.	15.4% (4)	34.6% (9)	0.0% (0)	15.4% (4)	11.5% (3)	15.4% (4)	7.7% (2)	3.21	
The exterior site looks attractive and inviting.	11.5% (3)	23.1% (6)	26.9% (7)	26.9% (7)	7.7% (2)	0.0% (0)	3.8% (1)	2.96	
The interior site (i.e. classrooms, labs, and office areas) are well maintained.	23.1% (6)	53.8% (14)	15.4% (4)	3.8% (1)	0.0% (0)	0.0% (0)	3.8% (1)	2.00	
The classroom facilities (i.e. desks, tables, chairs, whiteboards) are adequate.	26.9% (7)	46.2% (12)	15.4% (4)	7.7% (2)	0.0% (0)	0.0% (0)	3.8% (1)	2.04	
						an	swered	question	
						s	kipped	question	

50. In the past month, how many times have you observed the presence of security officers on campus?

	Never	1-5 times	6-10 times	11 or more times	Not sure	N/A	Response Count
Palmdale Site	0.0% (0)	30.8% (8)	15.4% (4)	42.3% (11)	0.0% (0)	11.5% (3)	26
					answered	d question	26
					skipped	d question	163

51. If you felt unsafe on campus within the past year, please describe when and where you felt unsafe and what you suggest can be done it.	
	Response Count
	6
answered question	6
skipped question	183

52. Have you observed areas that are a health or safety hazard?								
		Response Percent	Response Count					
No		75.0%	18					
Yes		25.0%	6					
	If yes, please tel	l us about it.	6					
	answere	ed question	24					
	skippe	ed question	165					

53. Do you attend classes, teach classes, or work at <u>Fox Field</u> ?									
		Response Percent	Response Count						
Yes		2.6%	4						
No		97.4%	149						
	answere	ed question	153						
	skippe	ed question	36						

Г

54. In the past year, how often have you had problems accessing the following areas, buildings, or classrooms?

	Never	1-5 times	6-10 times	11 or more times	I Do Not Use This Facility	Rating Average	Response Count
Classrooms	71.4% (5)	14.3% (1)	0.0% (0)	14.3% (1)	0.0% (0)	1.57	7
Faculty Offices	85.7% (6)	14.3% (1)	0.0% (0)	0.0% (0)	0.0% (0)	1.14	7
Work Areas	57.1% (4)	28.6% (2)	0.0% (0)	0.0% (0)	14.3% (1)	1.86	7
					Other (pleas	e specify)	0
					answered	question	7
					skipped	question	182

55. For areas that you had difficulty accessing, please check all the reasons that apply.									
	No access for the disabled	No keys to the building	No keys to the room	Hours of operation	N/A	Response Count			
Classrooms	14.3% (1)	28.6% (2)	14.3% (1)	0.0% (0)	71.4% (5)	7			
Faculty Offices	16.7% (1)	0.0% (0)	0.0% (0)	0.0% (0)	83.3% (5)	6			
Work Areas	16.7% (1)	0.0% (0)	0.0% (0)	0.0% (0)	83.3% (5)	6			
Other (please specify)						1			
answered question						7			
				skipp	ed question	182			

56. How adequate are the following areas, buildings, or classrooms? (For the following question, adequate means *meets or exceeds your needs*.)


	Completely Adequate	Somewhat Adequate	Neither Adequate Nor Inadequate	Somewhat Inadequate	Completely Inadequate	N/A	Ratiı Avera
Classrooms	28.6% (2)	0.0% (0)	0.0% (0)	42.9% (3)	14.3% (1)	14.3% (1)	3.
Faculty Offices	28.6% (2)	28.6% (2)	0.0% (0)	14.3% (1)	14.3% (1)	14.3% (1)	2
Work Areas	14.3% (1)	0.0% (0)	0.0% (0)	42.9% (3)	14.3% (1)	28.6% (2)	3.
					Oth	er (pleas	e speci
					ai	nswered	questi
skipped questi							

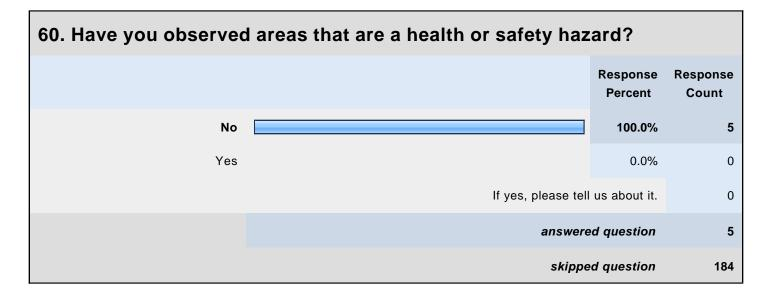
57. Please indicate how strongly you agree or disagree with the following statements. Select N/A if you have not used the service.

	Strongly Agree	Agree	Neither Agree Nor Disagree	Disagree	Strongly Disagree	N/A	Rating Average	Respons Count
I feel safe when I am at Fox Field.	42.9% (3)	14.3% (1)	0.0% (0)	0.0% (0)	0.0% (0)	42.9% (3)	1.25	
The lighting at Fox Field is adequate.	28.6% (2)	0.0% (0)	0.0% (0)	28.6% (2)	0.0% (0)	42.9% (3)	2.50	
The classroom facilities (i.e. desks, tables, chairs, whiteboards) are adequate.	14.3% (1)	0.0% (0)	0.0% (0)	14.3% (1)	14.3% (1)	57.1% (4)	3.33	
					answered question			
				skipped question			18	

58. In the past month, how many times have you observed the presence of security officers at Fox Field? 11 or 6-10 Response 1-5 times Not sure N/A Never more times Count times I have observed security... 0.0% (0) 7 14.3% (1) 28.6% (2) 0.0% (0) 14.3% (1) 42.9% (3) answered question 7 skipped question 182

59. If you felt unsafe at Fox Field within the past year, please describe when and where you felt unsafe and what you suggest can be done about it.





61. If the athletic equipment, audio-visual equipment, or other instructional technology available for your use is inadequate for your teaching, learning, or working needs, please tell us what equipment needs to be updated or replaced. Please be specific in your response.

		Response Percent	Response Count	
I do not use instructional technology equipment.		13.7%	19	
The instructional technology equipment is adequate.		46.0%	64	
The instructional technology equipment is NOT adequate		40.3%	56	
	Please tell us what equipment needs to be updated or replaced.			
	answered question			
skipped question				

62. If you participated in planning efforts to improve any of the physical resources on campus in the past year, please let us know Response Response Percent Count I did not participate in planning 78.8% 115 efforts. I participated in planning efforts 21.2% 31 and met with others to discuss... ...Please tell us what you discussed. 26 answered question 146 skipped question 43

63. For this question, technology is defined as computers, telephones, email, and the Internet. Please indicate what percentage of time you utilize technology for the following.

	More than 75%	50-74%	25-49%	1-25%	Never	N/A	Rating Average	Response Count
I use technology to enhance classroom instruction	58.9% (89)	16.6% (25)	7.9% (12)	10.6% (16)	2.0% (3)	4.0% (6)	1.75	151
I use technology for meetings, special events, training, etc	34.0% (49)	13.2% (19)	10.4% (15)	18.1% (26)	4.9% (7)	19.4% (28)	2.34	144
I use technology to perform my job duties	73.0% (111)	14.5% (22)	5.3% (8)	6.6% (10)	0.0% (0)	0.7% (1)	1.45	152
						answered	question	153
						skipped	question	36

64. Please indicate how strongly you agree or disagree with the following statements. Select N/A if you have not used the service.

	Strongly Agree	Agree	Neither Agree Nor Disagree	Disagree	Strongly Disagree	l Do Not Know	N/A	Rating Average
Technology resources provided by the Information Technology Services (ITS) department are sufficient to meet my needs.	13.9% (21)	37.7% (57)	7.9% (12)	18.5% (28)	17.2% (26)	2.6% (4)	2.0% (3)	2.95
Technology resources provided by the Information Technology Services (ITS) department are sufficient to <u>meet the needs of</u> <u>students</u> .	8.7% (13)	25.3% (38)	12.0% (18)	24.7% (37)	11.3% (17)	15.3% (23)	2.7% (4)	3.52
Services provided by the Information Technology Services (ITS) department are sufficient to meet my needs.	12.6% (19)	35.1% (53)	10.6% (16)	21.2% (32)	15.9% (24)	3.3% (5)	1.3% (2)	3.03
The ITS department values my input regarding acquisitions of computer hardware or software.	9.9% (15)	15.9% (24)	15.9% (24)	9.9% (15)	18.5% (28)	15.2% (23)	14.6% (22)	3.67
Training offered in the use of technology on campus meets my needs.	11.9% (18)	27.2% (41)	19.2% (29)	18.5% (28)	11.9% (18)	5.3% (8)	6.0% (9)	3.08
Training offered in the use of online technologies (i.e. distance education) meets my needs.	12.8% (19)	27.7% (41)	17.6% (26)	10.1% (15)	10.1% (15)	8.1% (12)	13.5% (20)	3.02
						aı	nswered	question
							skipped	question

65. In the past year, ho	w often h	ave you.				
	None	1-5 times	6-10 times	11 or more times	Not applicable to my role	Response Count
attended staff training in the use of information technology related to your job?	25.3% (38)	66.0% (99)	6.7% (10)	1.3% (2)	0.7% (1)	150
used a campus computer lab?	33.1% (49)	29.1% (43)	2.7% (4)	20.3% (30)	14.9% (22)	148
referred a student to a campus computer lab?	14.7% (22)	25.3% (38)	19.3% (29)	35.3% (53)	5.3% (8)	150
used the Learning Center or Library information technology resources?	30.7% (46)	28.0% (42)	8.7% (13)	23.3% (35)	9.3% (14)	150
referred a student to the Learning Center or Library for information <u>technology resources</u> ?	15.2% (23)	35.1% (53)	11.3% (17)	33.1% (50)	5.3% (8)	151
				answei	red question	151
				skipp	ed question	38

66. Please indicate how strongly you agree or disagree with the following statements. Select N/A if you have not used the service.

	Strongly Agree	Agree	Neither Agree Nor Disagree	Disagree	Strongly Disagree	l Do Not Know	Rating Average	Respons Count
Financial resources adequately support student learning outcomes/operational outcomes.	6.8% (10)	20.3% (30)	18.2% (27)	16.9% (25)	6.8% (10)	31.1% (46)	3.90	14
I understand how the budgeting process works at AVC.	3.4% (5)	23.6% (35)	19.6% (29)	19.6% (29)	12.2% (18)	21.6% (32)	3.78	14
I understand how planning and budget work together at AVC.	4.8% (7)	23.1% (34)	23.8% (35)	17.0% (25)	12.2% (18)	19.0% (28)	3.66	14
I have sufficient access to the college's annual budget information.	4.7% (7)	24.3% (36)	21.6% (32)	11.5% (17)	12.2% (18)	25.7% (38)	3.79	14
					a	nswered	question	14
						skipped	question	4

67. How involved are you in										
	Very Involved	Somewhat Involved	Neither Involved Nor Uninvolved	Somewhat Uninvolved	Very Uninvolved	Rating Average	Resp Co			
the planning and allocation of funds within your department?	10.8% (16)	29.7% (44)	23.0% (34)	8.1% (12)	28.4% (42)	3.14				
					answered	question				
					skipped	question				

68. Please indicate how strongly you agree or disagree with the following statement.

	Strongly Agree	Agree	Neither Agree Nor Disagree	Disagree	Strongly Disagree	l Do Not Know	Rating Average	Respons Count
The college clearly communicates information regarding the budget and planning process.	5.4% (8)	29.9% (44)	20.4% (30)	25.2% (37)	10.9% (16)	8.2% (12)	3.31	14
The college allows time for all constituents to provide input before planning and budget decisions are made.	5.4% (8)	23.8% (35)	22.4% (33)	17.7% (26)	10.2% (15)	20.4% (30)	3.65	14
Institutional spending and budget procedures are clearly connected to institutional goals.	6.1% (9)	29.3% (43)	25.2% (37)	12.2% (18)	8.2% (12)	19.0% (28)	3.44	14
The most recent and up-to-date news regarding changes in the budget that affect planning and allocation is easily accessible to me.	7.6% (11)	28.3% (41)	18.6% (27)	13.8% (20)	9.0% (13)	22.8% (33)	3.57	14
My input is valued regarding the planning and allocation of funds.	5.4% (8)	18.4% (27)	26.5% (39)	18.4% (27)	15.0% (22)	16.3% (24)	3.68	14
I am aware of the annual audit findings and resolutions of those findings.	4.1% (6)	17.2% (25)	22.1% (32)	15.9% (23)	17.9% (26)	22.8% (33)	3.94	14
					a	nswered	question	14
						skipped	question	4

69. How many OPPORTUNITIES (or requests) for input regarding budget and planning do you feel each of the following groups have before a decision is made?

	Ample opportunities (more than enough)	Adequate opportunities (enough)	Limited opportunities (less than enough)	No opportunity	l Do Not Know	Rating Average
Administrators	39.2% (56)	22.4% (32)	3.5% (5)	2.1% (3)	32.9% (47)	2.67
Adjunct faculty	0.7% (1)	10.3% (15)	37.2% (54)	22.8% (33)	29.0% (42)	3.69
Confidential Management	9.2% (13)	19.0% (27)	6.3% (9)	2.8% (4)	62.7% (89)	3.91
Classified Staff	2.8% (4)	14.8% (21)	21.1% (30)	4.9% (7)	56.3% (80)	3.97
Full-time faculty	8.4% (12)	29.4% (42)	34.3% (49)	4.2% (6)	23.8% (34)	3.06
Local Community	1.4% (2)	9.2% (13)	19.7% (28)	9.9% (14)	59.9% (85)	4.18
Students	1.4% (2)	10.6% (15)	20.4% (29)	16.2% (23)	51.4% (73)	4.06
				aı	nswered	question
					skipped	question

70. How often do you, or representatives from your group, PARTICIPATE in the budget and planning process on campus?								
		Response Percent	Response Count					
Never		31.9%	46					
Limited participation (less than enough)		36.8%	53					
Adequate participation (enough)		22.9%	33					
Ample participation (more than enough)		8.3%	12					
	answere	ed question	144					
	skippe	ed question	45					

71. Please indicate if you have read or reviewed portions of the following AVC documents within the last year.

	l read the document	l referenced portions	l could not find the document	l am not familiar with this document	l did not look for, or read, this document	Rating Average	Respon Coun
Educational Master Plan	16.8% (24)	39.2% (56)	0.7% (1)	9.1% (13)	34.3% (49)	3.05	1
Facilities Plan	9.2% (13)	40.1% (57)	2.1% (3)	6.3% (9)	42.3% (60)	3.32	1
Technology Plan	5.0% (7)	24.3% (34)	6.4% (9)	17.9% (25)	46.4% (65)	3.76	1
Board Policy	3.5% (5)	39.4% (56)	1.4% (2)	12.7% (18)	43.0% (61)	3.52	1
Faculty Code of Ethics	24.3% (34)	31.4% (44)	4.3% (6)	6.4% (9)	33.6% (47)	2.94	1
College Catalog	40.6% (58)	52.4% (75)	0.0% (0)	0.0% (0)	7.0% (10)	1.80	1
Computer Use Guidelines	20.7% (29)	30.7% (43)	3.6% (5)	9.3% (13)	35.7% (50)	3.09	1
Enrollment Management Plan	6.4% (9)	19.3% (27)	5.0% (7)	19.3% (27)	50.0% (70)	3.87	1
Finance Plan	1.5% (2)	14.0% (19)	3.7% (5)	22.8% (31)	58.1% (79)	4.22	1
Matriculation Plan	5.0% (7)	17.1% (24)	2.9% (4)	17.9% (25)	57.1% (80)	4.05	1
Basic Skills Plan	12.0% (17)	31.0% (44)	2.1% (3)	12.7% (18)	42.3% (60)	3.42	1
Human Resources Plan	5.7% (8)	12.1% (17)	7.8% (11)	21.3% (30)	53.2% (75)	4.04	1
Equal Employment Opportunity Policy	22.0% (31)	20.6% (29)	4.3% (6)	8.5% (12)	44.7% (63)	3.33	1
AB 1725 on participatory governance	13.5% (19)	22.0% (31)	4.3% (6)	12.1% (17)	48.2% (68)	3.60	1
Student Equity Plan	6.5% (9)	15.2% (21)	4.3% (6)	16.7% (23)	57.2% (79)	4.03	1
Student code of conduct	34.7% (50)	32.6% (47)	2.1% (3)	3.5% (5)	27.1% (39)	2.56	1
College budget	5.8% (8)	35.5% (49)	9.4% (13)	13.0% (18)	36.2% (50)	3.38	1
					answered	question	1
					skipped	question	

72. Where can you find the agenda/minutes for each of the following campus committees and councils? Please check all that apply to you.

	In my campus mailbox or e-mail	Posted in my work area	Online in myAVC groups	The college's public Web site	l looked but could not find	l have not looked	Response Count
Academic Policy & Procedures (AP&P)	17.6% (25)	1.4% (2)	50.7% (72)	24.6% (35)	1.4% (2)	28.2% (40)	142
Academic Senate	21.4% (30)	2.1% (3)	47.1% (66)	25.0% (35)	2.1% (3)	25.0% (35)	140
Associated Student Organization (ASO)	3.6% (5)	0.7% (1)	19.3% (27)	13.6% (19)	2.1% (3)	65.7% (92)	140
AVC Board of Trustees	17.7% (25)	1.4% (2)	48.2% (68)	21.3% (30)	0.0% (0)	29.8% (42)	141
College Coordinating Council (CCC)	5.1% (7)	0.7% (1)	18.1% (25)	8.0% (11)	3.6% (5)	68.8% (95)	138
Distance Education Committee (DEC)	7.1% (10)	0.0% (0)	28.6% (40)	15.7% (22)	2.9% (4)	53.6% (75)	140
Strategic Planning & Budget Council (SPBC)	6.5% (9)	0.0% (0)	26.8% (37)	13.0% (18)	5.1% (7)	55.8% (77)	138
Enrollment Management	6.5% (9)	0.0% (0)	18.8% (26)	8.0% (11)	3.6% (5)	68.1% (94)	138
Accreditation Steering Committee	12.3% (17)	0.0% (0)	33.3% (46)	15.2% (21)	0.7% (1)	51.4% (71)	138
Mutual Agreement Council	4.4% (6)	0.0% (0)	16.9% (23)	7.4% (10)	3.7% (5)	72.1% (98)	136
Division/department minutes	53.9% (76)	6.4% (9)	16.3% (23)	7.1% (10)	5.0% (7)	20.6% (29)	141
Student Learning Outcomes Committee (SLO)	25.0% (35)	4.3% (6)	36.4% (51)	22.1% (31)	2.9% (4)	27.1% (38)	140
Assessment Committee	10.2% (14)	0.0% (0)	22.6% (31)	10.2% (14)	2.2% (3)	59.9% (82)	137
Professional Development Committee	21.3% (30)	0.7% (1)	34.8% (49)	22.0% (31)	2.8% (4)	33.3% (47)	141
					answered	d question	142

73. Please respond to the following statements. (Please check all that apply) During the past year, which opportunities did you have related to participatory governance?

	A committee meeting	A task force or work group	Strategic Planning & Budget Council	A Board of Trustees meeting	Response Count
I was invited to attend	84.5% (87)	51.5% (53)	16.5% (17)	47.6% (49)	103
I was invited to participate or be present at	78.9% (71)	44.4% (40)	17.8% (16)	37.8% (34)	90
I attended voluntarily	83.0% (73)	38.6% (34)	3.4% (3)	37.5% (33)	88
I participated or presented at	89.7% (70)	37.2% (29)	6.4% (5)	16.7% (13)	78
I became a member or representative on	87.8% (72)	41.5% (34)	7.3% (6)	1.2% (1)	82
I chaired or co-chaired	76.2% (32)	45.2% (19)	7.1% (3)	2.4% (1)	42
I read e-mails, memos, or minutes from	91.6% (109)	54.6% (65)	29.4% (35)	56.3% (67)	119
			an	swered question	129
			s	kipped question	60

74. Please respond to the following statements. In general,

	Strongly Agree	Agree	Neither Agree Nor Disagree	Disagree	Strongly Disagree	l Do Not Know	Rating Average	Respons Count
Institutional leaders create an environment for empowerment, innovation, and excellence.	16.9% (24)	38.7% (55)	22.5% (32)	10.6% (15)	4.9% (7)	6.3% (9)	2.67	14
The role of leadership and the institution's governance and decision-making processes are regularly evaluated to assure institutional integrity and effectiveness.	11.3% (16)	32.6% (46)	20.6% (29)	10.6% (15)	5.7% (8)	19.1% (27)	3.24	14
Institutional leaders incorporate a collegial process that sets values, goals and priorities.	12.1% (17)	44.0% (62)	19.9% (28)	10.6% (15)	3.5% (5)	9.9% (14)	2.79	14
Institutional leaders work and communicate effectively with the communities served by the college.	12.1% (17)	34.0% (48)	20.6% (29)	9.9% (14)	3.5% (5)	19.9% (28)	3.18	14
Institutional leaders provide fair (equitable) distribution of resources to support the effectiveness of the college.	9.3% (13)	32.1% (45)	21.4% (30)	13.6% (19)	3.6% (5)	20.0% (28)	3.30	14
Institutional leaders provide effective and efficient leadership to support the teaching/learning environment.	12.1% (17)	37.9% (53)	21.4% (30)	10.0% (14)	7.1% (10)	11.4% (16)	2.96	14
					aı	nswered	question	14
						skipped	question	4

75. Where do you get information on important college issues? (Please check all that apply)

		Response Percent	Response Count
Open forums with the President		26.2%	38
My vice president		11.7%	17
My dean, director, or supervisor		77.2%	112
My committee representatives		49.7%	72
My union representatives		49.0%	71
My Academic Senate representatives		58.6%	85
My co-workers		70.3%	102
AVC e-mail updates		90.3%	131
myAVC updates		41.4%	60
External sources (e.g., A.V. Press)		31.7%	46
Advisory Committee meetings		18.6%	27
	answere	ed question	145
	skippe	ed question	44

76. Please respond to the following statements. (Please check all that apply)

	I am not able to attend.	l feel comfortable attending.	l feel comfortable voicing my opinion.	l do not feel comfortable voicing my opinion.	Response Count
Department Staff meetings	21.0% (26)	50.8% (63)	59.7% (74)	5.6% (7)	124
Division meetings	16.0% (23)	56.3% (81)	63.9% (92)	6.9% (10)	144
Staff meetings in other departments	65.1% (71)	22.0% (24)	20.2% (22)	4.6% (5)	109
Participatory governance Committee meetings (other than SPBC)	50.4% (61)	33.1% (40)	31.4% (38)	5.8% (7)	121
SPBC meetings	73.1% (76)	19.2% (20)	8.7% (9)	8.7% (9)	104
Board of Trustee meetings	44.8% (56)	41.6% (52)	12.8% (16)	15.2% (19)	125
Advisory Committee meetings	45.0% (50)	33.3% (37)	30.6% (34)	5.4% (6)	111
			ans	swered question	145
			Si	kipped question	44

77. If you are not able to attend, or do not feel comfortable at any of the above open meetings, please tell us why.

	Response Count
	50
answered question	50
skipped question	139

78. How long have you worked at AVC?				
		Response Percent	Response Count	
Less than one year		7.4%	11	
1-4 years		20.3%	30	
5-10 years		31.1%	46	
11-15 years		10.8%	16	
16-25 years		18.9%	28	
more than 25 years		8.8%	13	
I prefer not to answer		2.7%	4	
	answere	ed question	148	
	skippe	ed question	41	

79. What is your primary role on campus? (Check only ONE primary role.)			
		Response Percent	Response Count
Adjunct faculty		30.4%	45
Administrator		1.4%	2
Classified professional		2.0%	3
Confidential Management/Supervisory	0	0.7%	1
Full-time faculty		63.5%	94
Part-time hourly staff	0	0.7%	1
Student worker		0.0%	0
I prefer not to answer.		1.4%	2
	answere	ed question	148
	skippe	ed question	41

80. Which department or divisions do you work in? (Please check all that apply)

		Response Percent	Response Count
Academic Senate		4.1%	6
Administration	0	0.7%	1
Admissions & Records		0.0%	0
Physical Education and Athletics		3.4%	5
Bookstore	0	0.7%	1
Business, Computer Studies, and Economic Development		6.8%	10
Business Office		0.0%	0
Cafeteria		0.0%	0
Campus Security		0.0%	0
Career and Transfer Center		0.0%	0
Corporate and Community Services		0.0%	0
Counseling		3.4%	5
Facilities (Custodial, Grounds & Maintenance)		0.0%	0
GED		0.0%	0
Health Sciences		9.5%	14
Human Resources (incl. payroll)	0	0.7%	1
Information Technology Services		0.0%	0
Institutional Advancement		0.0%	0
Instructional Services/Extended Services		2.7%	4
IMC and Graphic Arts		0.0%	0
Language Arts		19.6%	29
Learning Center		2.7%	4

Library		2.7%	4
Math, Science, and Engineering		13.5%	20
Social & Behavioral Sciences		11.5%	17
Technical Education		6.8%	10
Student Development		0.0%	0
Student Services (CalWORKS, DSS, EOP&S) JPC, STAR, Veterans Affairs)		2.7%	4
Visual and Performing Arts		6.1%	9
Welcome Center		0.0%	0
I prefer not to answer		10.8%	16
Other (please specify)	0	0.7%	1
	answere	ed question	148
	skippe	ed question	41

81. What is your gender?				
		Response Percent	Response Count	
Female		49.3%	73	
Male		39.9%	59	
I prefer not to answer		10.8%	16	
	answere	ed question	148	
	skippe	ed question	41	

82. What is your race/ethnic identity? *Note: For the purposes of this study only, the term Hispanic/Latino refers to an individual who self-reports as a descendant of a Spanish-speaking heritage, and includes, but is not limited to, Mexican-Americans, Mexicans, Puerto Ricans, Cubans, and other Latin races.

		Response Percent	Response Count
African American/Black		4.1%	6
Asian/Pacific Islander (not Filipino)		4.7%	7
Caucasian/White		60.8%	90
Filipino		0.0%	0
Hispanic/Latino(a)		5.4%	8
Native American		2.7%	4
I prefer not to answer		19.6%	29
Other (please specify)		2.7%	4
	answere	ed question	148
	skippe	ed question	41