

# STRATEGIC PLANNING and BUDGET COMMITTEE JOINT MEETING AGENDA

IN-PERSON AND ZOOM MEETING

WEDNESDAY, April 28, 2021 SSV-151

2:30 PM - 4:00 PM

TYPE OF MEETING: SPC & BC Joint Meeting NOTE TAKERS: Jerene Kelly / Rhonda Burgess

PLEASE REVIEW/BRING: Agenda, Minutes, and Supporting Documents

#### **Strategic Planning Committee Members:**

- 1. Meeta Goel, Co-Chair (Dean, IERP/Library)
- 2. Van Rider, Co-Chair (AS: President)
- 3. Rashitta Brown–Elize (Director, EOPS)
- 4. Allison Burch (AS: Library Faculty)
- 5. Svetlana Deplazes (Director, IR)
- 6. Nate Dillon (Faculty Union)
- 7. Michael Dioquino ((Exec. Director or Designee-IT)
- 8. Laureano Flores (Dean, Academic Affairs)
- 9. Jim Landreth (Classified Union: CTE)
- 10. James Nasipak (Director, Business Services)
- 11. Angela Koritsoglou (Co-Chair, Enrollment Mgmt)
- 12. Suzanne Olson (Classified: Acad. Affairs)
- 13. Jenell Paul (Classified: Student Services)
- 14. Rodney Schilling (AS: Transfer Faculty)
- 15. Kim Sennett (AS: CTE/Vocational Faculty)
- 16. Veronica Sirotzki (Classified Union)
- 17. Erin Tague (Exec. Director or Designee-Facilities)
- 18. Jill Zimmerman (Dean, Student Services)

#### **Vacant**

ASO

**CMS** 

#### **Budget Committee Members:**

- 1. Sarah Miller, Co-Chair (Exec. Dir., Fiscal & Fin. Services)
- 2. Ty Mettler(AS: President)
- 3. Wendy Rider (Adjunct Faculty Staff)
- 4. Samuel Zhu (ASO: Student Rep.)
- 5. Wade Saari (Classified Staff)
- 6. Nichelle Williams (CMS Staff)
- 7. Duane Rumsey (Dean, Academic Affairs)
- 8. LaDonna Trimble (Dean, Student Services)
- 9. Svetlana Deplazes (Enrollment Management Committee)
- 10. Mike Maher (Facilities)
- 11. Karen Heinzman (Faculty)
- 12. Harmony Miller (Human Resources)
- 13. Rick Shaw (ITS)
- 14. Richard Fleishman (Program Review Committee)
- 15. Vanessa Gibson (Student Success Committee)
- 16. Pamela Ford (Classified Union)
- 17. David Adams (Faculty Union)

#### **Vacant**

Outcomes Committee

#### **Ex-Officios**

Edward Knudson (Superintendent/President)
Betsy Sanchez (Executive Director, Marketing)

Isabelle Saber (VP, Academic Affairs)

Erin Vines (VP, Student Services)

ITEMS	PERSON(S)	ISSUES DISCUSSED/ACTION ITEMS
	RESPONSIBLE	
STANDING ITEMS:		
I. Approval of Minutes:	M. Goel	
October 7, 2020	V. Rider	
	S. Miller	
	T. Mettler	
INFORMATION/DISCUSSION		
ITEMS:		
II. Opening Comments from Co-	M. Goel	
Chairs	V. Rider	
	S. Miller	
	T. Mettler	
III. Progress with 2019-2022	M. Goel	<u>Issues Discussed:</u>
College Goals (Attachments)	S. Deplazes	



IV. Next Steps for the Mission Statement Statement and Value Statement-From the Leadership Acader (Attachments)	, Vision Rider/All ues e 2019-2020	Issues Discussed:
V. Review Prioritizati (Attachments)	on Lists S. Miller	<u>Issues Discussed:</u>
VI. Budget Topics	S. Miller	Issues Discussed:
NEXT SPC & BC JOIN	NT MEETING DATE: October	6, 2021



# STRATEGIC PLANNING and BUDGET COMMITTEE JOINT MEETING MINUTES

(DRAFT)

WEDNESDAY, October 7, 2020

VIA ZOOM

2:30PM - 4:00PM

TYPE OF MEETING: SPC & BC Joint Meeting NOTE TAKERS: Jerene Kelly / Rhonda Burgess

PLEASE REVIEW/BRING: Agenda, Minutes, and Supporting Documents

#### **Strategic Planning Committee Members:**

Meeta Goel, Co-Chair (Dean, IERP/Library)

Van Rider, Co-Chair (AS: President) Rashitta Brown–Elize (Director, EOPS) Allison Burch (AS: Library Faculty) Svetlana Deplazes (Director, IR) Nate Dillon (Faculty Union)

Michael Dioquino ((Exec. Director or Designee-IT)

Laureano Flores (Dean, Academic Affairs)
Jim Landreth (Classified Union: CTE)
James Nasipak (Director, Business Services)
Angela Koritsoglou (Co-Chair, Enrollment Mgmt)

Suzanne Olson (Classified: Acad. Affairs) Jenell Paul (Classified: Student Services) Rodney Schilling (AS: Transfer Faculty) Kim Sennett (AS: CTE/Vocational Faculty) Veronica Sirotzki (Classified Union)

Erin Tague (Exec. Director or Designee-Facilities)

Jill Zimmerman (Dean, Student Services)

#### Vacant

Student: ASO

AS: Student Services Faculty
Enrollment Management Committee

CMS

#### **Budget Committee Members:**

Sarah Miller, Co-Chair (Exec. Dir., Business Services)

Van Rider (AS: President)

Kevin North (Adjunct Faculty Staff) Violet Christopher (Faculty Union) Riley Dwyer (Dean, Academic Affairs) Richard Fleishman (Outcomes Committee)

Pamela Ford (Classified Union)

Vanessa Gibson (Student Success Committee)

Harmony Miller (Human Resources)

Richard Fleishman (Program Review Committee)

Karen Heinzman (Outcomes Committee) Cameron Zappetta (ASO: Student Rep.)

Rick Shaw (ITS)

Jared Simmons (Facilities) Wade Saari (Classified Staff) Nichelle Williams (CMS Staff)

Jill Zimmerman (Dean, Student Services)

#### Vacant

Faculty Staff

**Enrollment Management Committee** 

#### **Ex-Officios**

Jennifer Burchett (VP, Human Resources)
Edward Knudson (Superintendent/President)
Betsy Sanchez (Executive Director, Marketing)
Les Uhazy (VP, Academic Affairs)
Erin Vines (VP, Student Services)

ITEMS	PERSON(S)	ISSUES DISCUSSED/ACTION ITEMS
	RESPONSIBLE	
STANDING ITEMS:		
I. Approval of Minutes:	M. Goel	Minutes were approved as presented.
October 19, 2019	V. Rider	
	S. Miller	
	T. Mettler	
INFORMATION/DISCUSSION		
ITEMS:		



II. Opening Comments from Co- Chairs	M. Goel V. Rider S. Miller T. Mettler	The Co-Chairs welcomed everyone. Meeta explained to the new members that we have two joint meetings a year (typically in April & October-November). The last meeting was in October 2019.
III. Planning & Budget	President Knudson	Issues Discussed:  The President wasn't feeling well and unable to attend. He was going to talk to the committee about his thoughts on Planning and Budget. We will schedule him to attend a future meeting.
IV. 2019-2022 College Goals/Board Initiatives (Attachment)	M. Goel V. Rider	Issues Discussed:  Meeta reviewed and discussed the 2019-2022 College Goals and Board Initiatives. She noted that the goals are part of a 10-year plan. There are some over-arching priorities listed below, and they're going to continue:  - Marketing and Outreach - Community Participation - EMP Goal#1: Commitment to strengthen Institutional Effectiveness measures and practices.  2019-2020: For Program Review and Budgeting Request, the focus was on the following Goals: - EMP Goal#1: Commitment to strengthen Institutional Effectiveness measures and practices - EMP Goal #2: Increase efficient and effective use of all resources EMP Goal #4: Advance more students to college-level coursework.  2020-2021: The only change was to switch out Goal #4 with Goal #5, which is: - EMP Goal#5: Align instructional programs to the skills identified by the labor market Meeta shared no massive changes from year to year and that we're sticking to the five goals we have had since 2016. She stated that what's going to be different is the "how" we achieve the goals because we have had to respond to the current environment.  Meeta stated that these are the goals that everyone should keep in mind as they submit their budgets. Although, it doesn't mean that they should stop working on the rest of them.  Van expressed that it's essential to be aware of what the priorities and goals are for the institution to develop appropriate ones for our areas.
V. AVC Institution Set Standards for ACCJC (Attachment)	M. Goel	Issues Discussed:  Meeta shared that the Institution Set Standards (ISS), required by accreditation, which is our regional accreditation-ACCJC. She stated that we have to report progress on the standards, and SPC must review them at least annually. Meeta noted that annually, at the College-Wide Retreat, we look at these ISS and other information. She wanted SPC-BC to look at whether AVC could have a stretch or aspirational goal.



		Meeta said that every year on the annual report to ACCJC is left blank but should be stretching beyond the 69.1, mainly because
		going up by ½ to 1 percent is a big deal. She took it to Executive Council after SPC, and they will go with the five-year average. She asked the committee what they think and if it's good to have a
		stretch goal. Meeta thanked Svetlana for working on the data. Erin recommended that AVC shoots higher.
		Jill asked how other colleges compared. Meeta answered that other
		colleges (Canyons, Bakersfield, and Pasadena) were higher. Meeta shared that AVC has been improving, compared to ourselves, which
		is very good, but there's more room for improvement. Meeta further discussed with the committee that AVC has been increasing for
		Degrees and Certificates awarded. She shared that AVC's
		Institutional Set Standard is very low, but going to leave it there based on what SPC agreed to, and the Executive Council was okay
		with leaving the Standards alone for now. Meeta noted that the
		Degrees and Certificates are separated.
		Meeta asked everyone if they are okay with having stretch goals as the 5-year average, and the committee agreed.
VI. College Vision, Mission, & Values and AP3250 (Attachment)	M. Goel	Issues Discussed:  Meeta noted that per AP3250, the college should take a look at the College Vision, Mission, and Values once a year. She shared that the Leadership Academy reviewed the College Vision, Mission, and Values, but not sure what came out of it. Meeta watched their presentation and didn't see a plan or timeline (maybe they have one). Back in 2015-2016, the word "Transforms" was added to the College Vision. Meeta stated that she will find out more about what was done by the Leadership Academy. She also shared and discussed data on the "2019-2020 Student Demographics.  Meeta gave a presentation on "Strategic Planning Committee & Budget Committee Joint Meeting: AVC Vision, Mission, & Values. SPC-BC received a copy of the presentation.
		Action Item: Invite the Leadership Academy group to share their presentation on the College Vision at the next SPC meeting.
VII. 2020-2021 Budget Presentation	S. Miller	Issues Discussed: Sarah gave a presentation on "2020-2021 Adopted Presentation Strategic Planning and Budget Committee Joint Meeting." SPC-BC received a copy of the presentation.
NEXT SPC & BC JOINT MEETING	DATE: TBD	



## **VISION FOR SUCCESS GOALS 3.0**

GOAL/ Metric Name (Chancellor's Office Target)	AVC's Target	2016- 2017 Baseline	2017- 2018	2018- 2019	2019- 2020	Current Status	Change by 2021- 2022
GOAL 1: Completion							
AA/AS+ADT (↑20%)	▲ 20%	1,352	1,352	1,565	1,565	<b>©</b>	1,622
Earned a CO Approved Credit Certificate (†20%)	▲ 20%	789	871	1,098	1,020	<b>©</b>	947
Earned an Associate Degree (AA/AS) (†20%)	▲ 20%	947	868	972	933	<b>(2)</b>	1,136
Attained the Vision Goal Completion (†20%)	▲ 20%	1,344	1,369	1,601	1,545	<b>(1)</b>	1,613
GOAL 2: Transfer							
Earned an Associate Degree for Transfer (ADT) (†35%)	▲35%	405	484	593	649	<b>©</b>	547
All Students Who Transferred to a CSU or UC (†35%)	▲35%	645	669	756		<b>(2)</b>	871
GOAL 3: Unit Accumulation 🛮							
AVG. Number of Units Accumulated by All Associate Degree Earners (1 from 87 to 79, -9%)	<b>▼12</b> %	89.5	89.5	89.6	87.6	<b>(4)</b>	79
GOAL 4: Workforce s							
Median Annual Earnings, (\$) (†10%)	▲5%	23,766	26,308	25,520		$\odot$	24,954
Attained the Living Wage (†10%)	▲ 20%	1,049	1,170	1,167		<b>©</b>	1,258
Attained the Living Wage (%) (†10%)	▲ 20%	30%	33%	32%		<b>©</b>	36%
Job Closely Related to Field of Study (↑ from 60% to 69%)	▲ 1%	71%	68%			<b>©</b>	72%

 $\odot$  - on target

😊 - exceeds target

😊 - needs more effort/below target

Data Source: <u>CalPass Plus.org</u>, SSM 3.0

#### **Metrics Definitions**



**Number of students who attained the Vision Goal Completion Definition:** Students who earned a Chancellor's Office (CO)approved credit certificate, or an associate degree, or a community college bachelor's degree, among students enrolled in the current or any prior year.

**Number of students who transferred to CSU or UC institution:** Students who completed 12+ credits at any community college, exited the community college system, and were enrolled at a CSU or UC in the year following the selected year.

Average number of credits earned by students who earned an associate degree: Among students who were enrolled and who earned an associate degree for the first time in the selected year, the average number of semester units in the California community college system earned up to and including the selected year.

**Job Closely Related to Field of Study**: Proportion of CTE Outcome Survey (CTEOS) respondents who were enrolled in the selected year, who were found as exiting all postsecondary in the subsequent year, and who responded to the CTEOS question on employed in the field of study, where were part of:

#### Credit Cohort:

- Completers: Have received a vocational/CTE award that is Chancellor's Office approved and enroll in 0-5 units each semester the next year (not enrolled or only minimally enrolled).
- Terminal Certificates: Received a vocational/CTE award of at least 6 units that is not Chancellor's Office approved (such as certificates with less than 12 units) and are not enrolled the following year.
- Skills Builders: Have completed 9 units SAM coded A-D, with at least one course SAM coded A-C (within the prior 3 years), have not received a vocational/CTE award of 6 or more units, and are not enrolled the following year.

Noncredit Cohort (after 2019-2020):

- Completers: Students who enrolled and received a noncredit vocational/CTE award and enrolled 0 hours in CTE each semester the next year (not enrolled in CTE anywhere in the system).
- Students who did not earn an award in 2018-19. These students enrolled in noncredit CTE coursework, completed at least 48 hours in that year, and enrolled 0 hours in CTE each semester the next year (not enrolled in CTE anywhere in the system).

**Median Annual Earnings**: Among students who exited the community college system and who did not transfer to any postsecondary institution, median earning following the academic year of exit.

**Median earnings gain of exiting students**: Among students who were not enrolled in the community college system, and were also not enrolled in any other postsecondary institution, and were matched in the Unemployment Insurance wage file in the second fiscal quarter before entering the CCC system and in the second fiscal quarter after exiting the CCC system, difference in wages prior to entry and after exit, adjusted for inflation.

(Note: Based on a CO's decision, the living wage for a single adult has been updated to 2020 values. The SCFF for 2020-21 still uses 2018 living wages. In most counties, the cost of living increased between 2018 and 2020 while earnings did not. Therefore, the number of students attaining the living wage decreased.

**Attained the Living Wage:** Among students who exited the community college system and who did not transfer to any postsecondary institution, the proportion who attained the district county living wage for a single adult measured immediately following the academic year of exit.



# 2019-2022 Strategic Plan

	: Commitment to streng					<u> </u>		
#	Sub Goal	Sponsor/ Responsibility	Completion Date 2019-2020	Completion Date 2020-2021	Completion Date 2021-2022 & Beyond	Resources Needed	Measure of Success**	Status
1.1	Implement Climate Change and Sustainability Resolution and Policy of the Board of Governors for California Community Colleges No. 2019-11	General Services/ All Campus			Ongoing through 2030	Research / staffing	Updated AP's and BP's. Consistent measurements to ensure compliance with stated goals.	In process
1.2	Institutionalize the Dreamers Center	Kenya Johnson, Jill Zimmerman, Erin Vines Ed Knudson				Institutional Funding & Staff	Increase number of undocumented students enrolled, retained and successfully Completing.	Ongoing
1.3	Establish a Basic Needs Center	Jill Zimmerman, Erin Vines Ed Knudson				HHIP funding/ SEA/ ASO/ Others	Increase the success features for students needing basic needs, increase the number of basic needs provided to student, increase the number of community partners	Ongoing
1.4	CARES Funding	FAO/ Business Services				HHERF Funding	Additional Financial aid support in to all AVC students due to CoronaVirus disruption	Ongoing
1.5	Meeting measurable goals of Student Equity plan	Student Equity staff and Committee				As outlined in the plan	Increase the students who are retained, successful and complete	Ongoing
1.6	Continued Outreach to the Community and local High Schools	Student Equity				SEA Funding	Increase in enrollment in SE Programs	Ongoing

1.7	Increase student financial wellness	FA, 2YE and Student Health Services			Number of students participating in financial wellness activities, programing, completion of scholarship applications, increase in FAFSA and CADAA applications. Increase the amount of dollars available.
1.8	Evaluate the Books Help Program	Student Equity, Institutional Research		SEA funding	Access the academic successor the students using the Book Help Program
1.9	Student Health Service Voucher Program. Vision/Dental/In-person medical services	Student Health			Determine the number of students using the services to determine if we should continue to provide opportunities for student wellness and add other voucher programs in the future.
1.10	Title V 19-24 supports the campus in the purchase of equipment, software and licenses	Title V 19-24		Title V 19-24	Amount of allowable resources allocated to support the grant activities and the impact those activities have for the college
1.11	Institutionalize the Umoja Program	Student Equity		SEA	Increased number of Umoja students enrolled, retained and successfully completing.
1.12	Outreach Monthly eNewsletter	Outreach Staff			Number of students attending AVC and High School Yields.
1.13	Institutionalize the Guardian Scholars Program.	Student Equity			Increased number of Guardian Scholars students enrolled, retained and successfully completing.
1.14	Develop a PP3 program for College Housing	Ed Knudson/ Erin Vines/ Jill Zimmerman		HHIP Funds	Implement the PP3 College Housing program
1.15	Expand EOPS/CARE services to greater number of AVC students	EOPS Staff	Fall 2022		Increase in number of EOPS participants by 10% by fall 2022
1.16	Increase in number of EOPS/CARE graduates	EOPS Staff	Fall 2022/ on- going		Increase In graduates from spring 2020 – 2022 by 10%

1.17	Increase # of program participants who complete all three appointments by 20%	EOPS Staff		Ongoing		Increase in number of students completing 3 EOPS appointments BY 20%. Compare data from fall 2020 to fall 2022
1.18	SCFF Data Management - Facilitate the standardization of documentation of procedures, internal controls, roles & responsibilities and flow of information	Enrollment Services ITS	May 2021		CCFS 320 data owners	A single comprehensive manual documenting In a list of reports, process schedules, process steps & internal controls, roles & responsibility
1.19	Attendance Accounting Audit	IAS	April 2021		Services; Possible assistance with ITS	I-dentification of areas needing stronger controls to ensure complete and accurate data -Recommendations that prove to be value added, increase confidence in know –how, consistent accuracy, minimize need to recalculate contact hours
1.20	Continue to demonstrate commitment to providing high quality early learning experiences and the continuous improvement of the program through participation in Quality Start Los Angeles (QSLA).	Child Development Center	June 2021	June 2022	State Preschool Program)	Desired Results Developmental Profile (child assessment); Early Childhood Environment Rating Scale (Environment assessment); Parent Survey (Parent satisfaction)
1.21	Lead the new website project, which is directly tied to furthering the Guided Pathways Implementation.	Marketing		Fall 2022		Website redesign completed
1.22	Increase awareness of Measure AV's progress with key milestones through story telling.	Marketing		2022 & Beyond		
1.23	Support strategic planning efforts by examining and creating new marketing outreach using video and social media in new ways e.g. to support enrollment management.	Marketing		2022 & Beyond		Increased awareness and driving of critical messages based on usage data
1.24	Improve connections with the labor market through social media plans and outreach and build out CTE programs within AVC's digital media presence.	Marketing		2022 & Beyond		Increased awareness and driving of critical messages based on usage data

1.25	Expand Educational Plans for all Student Athletes to include all semesters to graduation or transfer	Kinesiology / Athletics			Fall 2021	Collaboration with Counseling and more counseling hours	All student athletes	
1.26	Implement multiple measures admission for Vocational Nursing program entrance.	Nursing Faculty	7/1/2019	7/1/2020	7/1/2021	None	Increase LVN graduates by 25%+	In Progress
1.27	Implement multiple measures admission for Respiratory Care program entrance.	Respiratory Care Faculty	N/A	7/1/2020	7/1/2021	None	Increase in RCP graduates by 10%	In Progress
1.28	Implement multiple measures admission for LVN-RN Bridge program	Nursing Faculty	N/A	7/1/2020	7/1/2021	None	Increase retention of Bridge Program students.	In Progress
1.29	Implement prerequisites of ENG 101 and MTH 102 or higher for MOA students	MOA Faculty	N/A	7/1/2020	7/1/2021	None	Increase retention of MOA students	In Progress
1.30	Move all incarcerated students to ADT – COMM degree plan	HSS Division / Counseling	N/A	7/1/2020	7/1/2021	None	Increase the number of incarcerated student graduates	In Progress
1.31	Develop a sustainable Undergraduate Research Program in STEM	Zia Nisani/Christos Valiotis/Acad Senate			Spring 2022	Funds for faculty stipends Student travel funds Student supplies	1) # of students participating 2) Comparison of student outcomes (retention, success, degree completion, transfer rates) between in UR vs student snot in UR 3) Faculty and student satisfaction surveys	
1.32	Develop an interdisciplinary Data Science degree	Math Dept/CS Dept/Christos Valiotis			Spring 2022	Unclear at the moment	-Number of students enrolling in the program -Success, retention, degree completion, and transfer rates for enrolled students.	
1.33	Develop an interdisciplinary Plant Science degree	BES Dept/Ag Dept/Christos Valiotis			Spring 2022	Unclear at the moment	-Number of students enrolling in the program -Success, retention, degree completion, and transfer rates for enrolled students.	

1.34	In an effort to increase usage of the Library, renovate and expand the number of quiet and collaborative spaces for students.	Library Dean, Faculty & Staff with Facilities & ITS		Spring 2022	Re-vamped study rooms, renovated first floor e.g. AVC color palette paint, new furniture, large monitors, smart boards; number of patrons using the Library; amount of time patrons use materials that are checked out; number of computer reservations; more outlets/portable chargers, etc., as well as an increase in awareness of library services and usage by patrons compared with fall 2019 based on surveys and other informal and formal feedback.	In Progress
1.35	Increased outreach to faculty, staff, students, etc. regarding Library Services, an improved Web presence/use of social media, and access to reference and circulation services.	Library Dean, Faculty & Staff, Marketing	Ongoing	Ongoing	An increase in awareness of library services and usage by patrons compared with fall 2019 based on surveys and other informal and formal feedback; more events held (after hours too) e.g. Meet Your Librarian & Staff; improved communication and collection development with Faculty & Staff; usage of curbside check-in and drop box for library materials; increased number of workshops e.g. Flex session for Faculty Outreach, information literacy.	
1.36	Increased outreach to faculty & staff regarding IERP services.	IERP Dean & IR Staff	Ongoing	Ongoing	An increase in awareness and usage of IERP services compared with fall 2019 based on surveys and other informal and formal feedback; Growth mindset and data literacy at college professional development events and meetings e.g. presentations using CCSSE results at Campus Woke Days, Opening Day, sharing tableau dashboards and other information at college meetings.	In Progress
1.37	An increase in conversations focused on metrics for the purpose of continuous improvement e.g. Vision for Success goals, program review, Guided Pathways, Equity-related data.	IERP Dean & IR Staff	Ongoing	Ongoing	An increase in awareness and usage of, as well as satisfaction with IERP services compared with fall 2019 based on surveys and other informal and formal feedback; decreased use of jargon from the IR field; increased provision of information users desire and can use e.g. via tableau and surveys; sharing information at college meetings; progress on the strategic plan, as well as the college's accreditation efforts, and key metrics related to Vision for Success Goals, ISS, program review.	In Progress
1.38						

#	Sub Goal	Sponsor/ Responsibility	Completion Date 2019-2020	Completion Date 2020-2021	Completion Date 2021- 2022 & Beyond	Resources Needed	Measure of Success**	Statu
2.1.A	Title V 19-24 supports the campus in the purchase of equipment, software and licenses	Title V 19-24				Title V		In proces
2.1.B	Identify opportunities to increase resources, to enable broader access, available training, and services, to address the support needs of the college community.	ITS/ HR / IMC		Spring 2022			Institution wide access to Vision Resource Center for access to training and peer resource	plannin
2.1.C	Increase reliability and stability of information technical resources to improve student outcomes-	ITS	Ongoing	Ongoing			10% decrease from baseline of unexpected IT resource non-availability-Objective of 99.999 uptime; Objective of effective change management process to provide regular and effective communication to college community	
2.1.D	Improve campus information awareness of and participation in industry standard practices-Security awareness and education planning.	ITS		Ongoing			Do analysis and establish baseline over past 24 months, and push for 10% increase in end users training annually. Partner with CCCCO Tech Center Security Group; Implement annual awareness training cycle, and actively promote safe computing	
2.1.E	Kognito Training Tool and ISP Program (Interactive Suicide Screening Program)	Student Health Jill Zimmerman Jen Winn				Addition of Kognito programs and continuing ISP grant will require funding through Student Health Services funds	Kognito – Number of staff and students completing training modules and ISP – number of students completing anonymous questionnaires at each outreach during the semester.	Ongoin

2.1.F	Campus Logic Implementation	Financial Aid/ ITS Nichelle Williams Vanessa Gibson Daniel Conner			Spring 2021		Number of students that will complete financial aid files and receive financial aid faster by using a completely paperless process than the current paper method	Ongoing
2.1.G	Assist in the implementation of Edunav, Ocelot, myPath	Student Life and Services Division					Review the number of students assisted and the student response to the programs	Ongoing
2.1.H	Evaluate the TimelyMD program	Student Health Jill Zimmerman Jen Winn				Student Health funds	Student utilization of students that have connected to and are using tele counseling and tele medical services	Ongoing
2.1.1	Increased Digital Content offered to students	All members of the Division of Student Life and Services					Assess the number of students who receive services using our online platform, IE Canvas pages, zoom meetings, front counter etc.	Ongoing
2.1.J	Veterans App	Veterans staff, students					Re-launch the MyVRC app which allows us to easily connect with veteran students with each other and community resources.	Ongoing
2.1.K	Effective scheduling of 3 mandatory EOPS appointments using online scheduling by 20%	EOPS Staff			Fall 2022		Compare number of students who scheduled appointments online, and who called the office in spring 2021 vs. spring 2022.	
2.1.L	Create opportunities for Instructors to become certified in Online Education.	Kinesiology / Athletics			Fall 2021	Funding for Professional Development	Kinesiology Faculty will be certified to teach Kinesiology courses online.	
2.1.M	Purchase of new X-Ray Machine	Radiation Tech Faculty	7/1/2020	N/A	N/A	Perkins Funds	Better prepare RADT students for clinic rotations and job preparation	In process
2.1.N	Purchase of Pyxis machine	Nursing Faculty	7/1/2020	N/A	N/A	SWF Funds	Better prepare NS and VN students for clinic rotations and job preparation	In process

#	Sub Goal	Sponsor/ Responsibility	Completion Date 2019-2020	Completion Date 2020-2021	Completion Date 2021-2022 & Beyond	Naphad	Measure of Success**	Status
2.2.A	Covid-19 Responsiveness  - Ensure safety of staff, faculty, students and community via revised cleaning and sanitization protocols and distribution of PPE Provide proper preparation of facilities for reopening via Los Angeles County Department of Public Health and California State regulations	Facilities Services – All departments			Ongoing	Additional State funding	Adequate PPE availability, proper cleaning procedures revised to meet state codes for prevention, transmission and killing of Coronavirus	Ongoing
2.2.B	Measure AV Bond Projects (In Construction) - Sage Hall - Security - Marauder Complex Discovery Lab	Facilities Services – Facilities Planning			2021		All projects as noted will be completed in 2021 for student use	In Process
2.2.C	Strong Workforce Funded Projects – Completed - Fox Field Hangar - Fox Field Facility - Palmdale Tech Facility	Facilities Services  – Facilities Planning			2021		All projects have been completed	Completed
2.2.D	Measure AV Bond Projects (In DSA or Design) - Gym Renovation - The Commons - Cedar Hall	Facilities Services – Facilities Planning			2024		All projects are in DSA or design phase	In process
2.2.E	Sustainability plan – Implement viable sustainability practices for all Facilities Services departments – Maintenance and Operations, Grounds, Campus Events, Custodial in order to align with the state required Climate Change and Sustainability Resolution  - Water conservation  - LED lighting  - Efficient building scheduling to save on utilities costs	Facilities Services – All departments			2025		Measured by meeting the Climate Change and Sustainability Policy goals provided by the California Community Colleges office	In process

2.2.F 2.2.G	Safe and comfortable learning environment – Ongoing grounds and facilities maintenance to provide the most beneficial learning atmosphere - Waste and Recycling Center implemented in 2020  Effective space utilization	Facilities Services  – All departments  All departments	Ongoing		Measured via the Facilities Master Plan, ongoing measurement of utilities and ongoing waste reduction  Any tentative revisions made to space will be	
	review of space usage to determine it's being used to its most valuable extent within Facility Soft and Onuma System	·			reviewed with the Space Planning consultant to determine overall usefulness and benefit	process
2.2.H	Security protocols expansion Electronic lock expansion	Facilities Services  – Maintenance and Operations	2021		Majority of system has gone to lock system as opposed to physical key system	In process
2.2.1	Facility renovation and expansion as determined by funding  - Scheduled Maintenance funding  - Bond measure funding  - District funding  - Other funding type	Facilities Services - Facilities Planning Maintenance and Operations	Ongoing		The Facilities Master Plan supports the renovations and expansions as reviewed and needed for the campus	In process
2.2.J	Campus Design Standards made available as electronic documents	Facilities Services Facilities Planning	2021		Accessible documentation for a better understanding and more effective planning	In process
2.2.K	Vehicle Management	Facilities Services Maintenance and Operations	2021		Improve efficiency of tracking vehicle transportation	In process
2.2.L	Expand course offerings in the following programs that are primarily CTE.  Programs sharing three rooms are: Art – for digital drawing Commercial Music Digital Media Film & Television Photography	Arts & Humanities		Rooms, computers, instructors, staff	Increase in available number of course offerings in order to facilitate student completion of certificates and degrees	

Juai 2	: Increase efficient and effo	ective use of	resources. Z	Z racilities.		1	T T	
#	Sub Goal	Sponsor/ Responsibility	Completion Date 2019-2020	Completion Date 2020-2021	Completion Date 2021-2022 & Beyond	Resources Needed	Measure of Success**	Status
2.2.M	, ,	IAS; Collaboration with GS		December 2021		TBD	Internal audit report complete with recommendations that strengthen internal controls and process efficiency	Not started
2.2.N	Measure AV Disbursement Audits	IAS		Ongoing	Ongoing	Assistance of BS	Routine reports documenting results  Decreased exception rate (effective controls)	Begin in March 2021
2.2.0	Increase Security Posture	ITS/M&O			Ongoing	Measure AV	Complete deployment of security cameras to enhance physical safety. Upgrade of BluePhones and update physical standard for ADA	
2.2.P		Division for Student Life and Services					Work with Facilities as to the opening of the new buildings	
2.2.Q	Assess needs of programs that were not included in the new building design, IE. Guardian Scholars, LGBTQIIA+, Dreamers Center, Puente, etc.						Assessing the needs of students so that all feel connected to AVC	Ongoing
2.2.R	Building of Umoja Village in new building	Student Equity					Work with Facilities as to the opening of the new buildings	

#	Sub Goal	Sponsor/ Responsibility	Completion Date 2019-2020	Completion Date 2020-2021	Completion Date 2021- 2022 & Beyond	Resources Needed	Measure of Success**	Stat
2.3.A	Title V 19-24 supports the campus with the hiring of personnel for the SYE Program, including students	Title V 19-24					Amount of allowable resources allocated to support the grant activities and the impact those activities have for the college	In prod
2.3.B	CA Promise supports the campus with the hiring of personnel for the FYE program, including students	Michelle Hernandez Kenya Johnson				CA Promise	Amount of allowable resources allocated to support the initiative activities and the impact those activities have for the college	In pro
2.3.C	AVID for Higher Education professional development offered campus-wide	Title V 19-24					Increase number of AVID staff and faculty by 5%	In pro
2.3.D	Realigning categorical funding to support personnel request	Dean via personal requests					Reviewing the funding for each request	Annua
2.3.E	On boarding student work training	JPC Staff HR staff					Assess the number of students who complete the training and the evaluation of the training	Ongoi
2.3.F	Utilizing SEA funds to support Division of Student Life staffing	SEA key stakeholder Erin Vines Ed Knudson					Develop the institutional goals for program development and align budget allocations to meet the needs of our student.	Ongoi
.3.G	Continue to education the Faculty and Staff on submitting BIT/CARE Team Reports	BIT/CARE Team Jill Zimmerman				funds for certifications,	Support provided to faculty and staff via collaborative effort between BIT/CARE team and HR – using in-house resources for faculty and staff to better support student success.	Ongoir
2.3.H	Professional Development related to undocumented students	Dreamers Center staff				SEA	Number of faculty/Staff participating in professional development	

2.3.1	Professional Development related to DEI	Student Equity				Number of faculty/Staff participating in professional development	
2.3.J	Routine audits of payroll disbursements	IAS	Ongoing	Ongoing		-Decreased exception rate (effective controls)	Begin in March 2021
2.3.K		Office of Risk Management		June 2021		The presence of Workers' Compensation forms on Risk Management webpage and the absence of them on the HR webpage.	
2.3.L	Update Safety Committee webpage	Office of Risk Management		December 2021	Time and ITS help	Accessible Safety Committee webpage	
2.3.M	Convert Workers' Compensation forms on Risk Management webpage to fillable-form format.	Office of Risk Management		June 2022	· ·	Workers' Compensation forms on Risk Management webpage will be in fillable-form format.	
2.3.N	Implement Faculty Load & Compensation module (FLAC)/Banner Self-Service 9	HR/Payroll		June 2022	Affairs	Less manual data entry involved to create job records and process calculations during payroll processing.	
2.3.0	Implement direct reporting of retirement data to CalPERS	Payroll		March 2022	·	Reduce the middleman from reporting. Less processing time for review, updates, and corrections.	
2.3.P	Implementation of NEOGOV phase II and the Onboarding Module	HR		Summer 2021		More streamlined processing of recruitments shorter turn-a-round time for new hire processing and job setup. More welcoming and comprehensive experience for new employees being onboarded.	
2.3.Q	Digitizing of HR forms, and more widespread use of Adobe E-Signature	HR		Fall 2021	Help	Increased number of forms available to stakeholders and increase customer satisfaction feedback.	

	Consider new 3 <sup>rd</sup> Party Vendor for 403b/457 plans	HR		Fall 2021	Help	Increased timely electronic processing, reporting, reconciliation, and flexibility in the administration of this function by HR. Increased customer satisfaction by employees with this flexible benefit.	

#	Sub Goal	Sponsor/ Responsibility	Completion Date 2019-2020	Completion Date 2020-2021	Completion Date 2021-2022 & Beyond	Resources Needed	Measure of Success**	State
2.4.A	Consolidate banking and utilize Intellicheck software for student refunds to streamline financial aid process and move towards weekly FA distributions	IT BS FA			2022	Consultant	Weekly FA disbursements	In progre
2.4.B	Implement the use of the Bank mobile card for all student disbursement financial and nonfinancial aid	IT BS FA			2023	Consultant	Student "one" card	Plann stage
2.4.C	Expand the department's involvement in the budget development process utilizing banner budgeting tools	IT BS			2024	Consultant	Sharing ownership with the campus, particularly Grant and Categorical managers to minimize variances between tentative and adopted budgets and reduce number of budget transfers	
2.4.D	Evaluate reducing the credit card refund process	IT BS			2024	Consultant (NelNet)		Plann stage
2.4.E	Expand, Automate and Improve Various District Tracking and Processes	IT BS FA			2022	Software consultant (Chrome River) Temp staffing	Automating vendor invoice submittal and	progr Pendi fundir

2.4.F	Automatic removal of holds with limited exceptions	BS FA	2020				Student can immediately register once fine/debt is paid allowing them to register without waiting for someone to manually remove hold. Some exceptions would apply.	Completed
2.4.G	Acquire a Contract Management System	BS/PACS			2022	Contract Mgmt System and Funding	Have all new and bond contracts input for appropriate follow up on critical updates – term dates, current insurance and file dates, etc. A contract management system would also provide the following: In-process contract workflow/editing in/signature, ability to track spend, reporting, ease of access contract template storage, notifications, and contract storage.	Pending funding
2.4.H	Consolidation of campus events, catering and space planning into one department	BS/AS FS/CE			TBD	Planning	The creation of a one-stop location for customers to reserve space for events, request room set-up and order catering.	Hold due to COVID
2.4.1	Separate auxiliary accounts administration from state funded accounts	BS/AS					Accounts administered separately	Complete d Jul 2020
2.4.J	Community postal office	BS/AS		2022		New postal machines, and a POS station, location	shipping services to the AVC community	Possible start Jul 2021
2.4.K	Mail room remodel	BS/PACS			TBD	Funding		Pending funding
2.4.L	Federal Work study	FAO/ Business Services, JPC					Revamp the Work Study program. Funnel student through FWS (Federal dollars) prior to other funding sources. Will increase FAFSA completion overall, where students may be eligible for additional financial aid.	Ongoing
2.4.M	To improve program Financial management through the use of the Fund Management Report and technical Assistance provided by Business Office.	STAR Program Director		08/31/2021		Accurate reports and Financial planning with B.O. Assistance.	better utilization of existing funds. By	Ongoing/ In Progress
2.4.N	Routine audits of commercial disbursements	IAS	Ongoing	Ongoing	Ongoing	Assistance of BS	-Routine reports documenting results -Decreased exception rate	Ongoing

2.4	1.0	Expand Fraud Awareness & Ethics Training		Admin Council Complete	Expand audience	·	Marketing Assistance	Employees that identify themselves as the first line of defense to protect the institution and assist in the achievement of AVC objectives.	Ongoing
2.4	1.P	Cash Handling Audits	IAS		Ongoing	0 0		Employees that are knowledgeable in proper segregation of duties & cash controls.	Ongoing

#	Sub Goal	Sponsor/ Responsibility	Completion Date 2019-2020	Completion Date 2020-2021	Completion Date 2021-2022 & Beyond	Resources Needed	Measure of Success**	Status
3.1	AVID for Higher Education high impact strategies utilized campuswide with student groups and coursework	Title V 19-24			6/30/2022	CA Promise/Title V 19-24	Increase number of AVID staff and faculty by 5%, survey campus on knowledge of and use of strategies	In process
3.2	Provide wrap around basic needs support for students so they can navigate community resource once they complete their educational program	Dean of Student Life and Services and Basic Needs team					Assess student Basic Needs resource usage and assess if there are any gaps that need to be adjusted	
3.3	Assess the feasibility of developing a Family Resource Center to meet our student with children needs						Assess student Basic Needs resource usage and assess if there are any gaps that need to be adjusted	
3.4	Institute AVID Practices in all areas of Student life. FYE, SYE, Outreach, Financial Aid, Veterans, Dreamers, Basic needs etc.							
3.5	Revamp the Leadership Development Program and expand opportunities for Student Government and Student club leadership					Staffing to support	Expand the Leadership opportunities for student engagement and leadership development	Ongoing
3.6	Institute Umoja Practices in all areas of Student life. FYE, SYE, Outreach, Financial Aid, Veterans, Dreamers, Basic needs etc.	Student Equity						
3.7	Develop a sustainable Undergraduate Research Program in STEM	Zia Nisani/Christos Valiotis/Acad Senate		Spring 2022		Funds for faculty stipends Student travel funds Student supplies	1) # of students participating 2) Comparison of student outcomes (retention, success, degree completion, transfer rates) between in UR vs student snot in UR 3) Faculty and student satisfaction surveys	
3.8	Implement multiple measures admission for Radiation Technology program entrance	Radiation Technology Faculty	7/1/2020	7/1/2021	7/1/2022	None	Increase student knowledge depth and improve student scores.	In Proces

3.9	Increase in workshops offered by EOPS	EOPS Staff			Ongoing	Offer 3 EOPS Workshops each semester.
3.10	Increased outreach to faculty, staff, students, etc. regarding Library Services, an improved Web presence/use of social media, and access to reference and circulation services.	Library Dean, Faculty & Staff, Marketing	Ongoing	Ongoing		An increase in awareness of library services and usage by patrons compared with fall 2019 based on surveys and other informal and formal feedback; more events held (after hours too) e.g. Meet Your Librarian & Staff; improved communication and collection development with Faculty & Staff; usage of curbside check-in and drop box for library materials; increased number of workshops e.g. Flex session for Faculty Outreach, information literacy.

#	Sub Goal	Sponsor/ Responsibility	Completion Date 2019-2020	Completion Date 2020-2021	Completion Date 2021-2022 & Beyond	Resources Needed	Measure of Success**	Status
4.1	Implementation of Puente Program	SYE; Rhetoric & Literacy		3/31/21 Recruitment & Registration	1st cohort	Title V 19- 24/Puente	Established faculty, established student cohort and scheduled courses, professional development, cohort completion and success in coursework and progress towards transfer, engagement in community mentorship program.	In proces
4.2	Continue to build Second Year Experience program to support students through to completion	SYE			Complete in 2024	Title V 19-24	Peer mentorship interaction, success rates and unit completion, engagement in Canvas course, alignment with GPS@AVC, promotion and use of EduNav	In process
4.3	Collaborative AVC Summer Programming to transition students between HS to 1 <sup>st</sup> year, and 2 <sup>nd</sup> year to completion	Student Services and Academic Affairs; FYE/SYE		8/6/2021		Various	Number of engagement activities, use of resources, participation rates, etc.	In process
4.4	Laptop Lending Program	ITS / Student Services		Ongoing	Ongoing		Establish recurring efforts to continue laptop and hotspot lending program to enhance student access to resources.	
4.5	Outreach efforts to include checks on student success steps	Outreach Staff				SEA/ Promise Funds	Number of students attending Student Success Kickoff event.	
4.6	Early Outreach- 15 to finish, major selection, career readiness, college readiness, SSK onboarding students	Outreach Staff				SEA/Promise funds	ds Number of Outreach Workshops, high school yields	
4.7	Concurrent Enrollment, Special Admit and Dual Enrollment	Dean. of Student Life and Services				SEA, Promise Funds	Increase the number of student enrolled, and retained	
4.8	Work with special student populations regarding course awareness, selection and transfer.					SEA/ Guided Pathway	Increase the number of students to complete their degree in 2 years, less than 72 units and earn a degree and transfer	Ongoing

4.9	Support for students that are above 60 units	Job Placement Staff			Helping / supporting with job seeking skills for off campus employment	Ongoing
4.10	SOAR	SOAR Administrative team			Student completion, GPA, Transfer and scholarships earned	Annually
4.11	Campus Tours for K-12 students in collaboration with faculty and staff. Tours aligned with Guided Pathways areas of study.	Outreach Staff		SEA	Number of students attending Tours number of faculty assisting with tours.	
4.12	Continue to build Umoja program to support students through to completion	Student Equity		SEA	Peer mentorship interaction, success rates and unit completion, engagement in Canvas course.	
4.13	Continue to build Guardian Scholars program to support students through to completion			SEA	Peer mentorship interaction, success rates and unit completion, engagement in Canvas course.	
4.14	Continue to build ARCHES program to support students through to completion			SEA	Peer mentorship interaction, success rates and unit completion, engagement in Canvas course.	
4.15	Continue to build FOCUS 180 program to support students through to completion			SEA	Peer mentorship interaction, success rates and unit completion, engagement in Canvas course.	

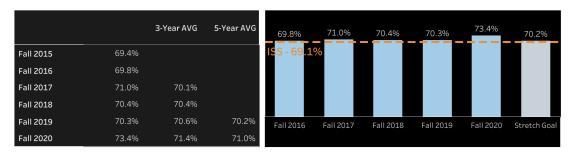
#	Sub Goal	Sponsor/ Responsibility	Completion Date 2019-2020	Completion Date 2020-2021	Completion Date 2021-2022 & Beyond	Resources Needed	Measure of Success**	Status
5.1	Work in collaboration with AVC WorkForce Dev, Career Center, Transfer Center and GPS Committee to integrate career readiness and job market analyses within the F/SYE	WorkForce Dev, Career Center, GPS Committee, Transfer Center, F/SYE			6/30/2022	Title V 19-24, GPS & WFD	Number of engagements, participation rates, completion rates, transfer rates, resource use, job placement, NWOW badging, etc.	
5.2	In class presentations to specific disciplines	JPC Staff					Following up with students, employers and instructors	
5.3	Institute New World of Work programs	JPC Staff					Number of students completing digital badges	Ongoing
5.4	Expand internships and Externships in College Central Network	JPC Staff					Number of students placed and completion of their academic program	Ongoing
5.5	Integrate labor market information in programing						Outreach with Employers hiring and internships	
5.5	Implement the Youth Apprenticeship, Home Visitor programs	Youth Apprenticeship team						Each semeste
5.6	Programing aimed at supporting high dollar borrowers re: Financial Aid	FAO staff					Personalized Workshops designated for students who have borrowed \$30,000+. This is a debt management tool so students are aware of funding remaining to make better educational decisions.	Ongoing

5.7	Veterans -JVS, Northrop collaboration	Veterans staff					partnering with CTE, to educate veterans in the community about the various Veteran opportunities in the AFAB programs in collaboration with Northrop	Ongoing
5.8	Create apprenticeship with local aerospace companies for advanced structures certificates.	AST Dept (Dr. Clinton & Faculty)						
5.9	Develop Metrology certificate to meet gap in aerospace industry needs	AST Dept (Dr. Clinton & Faculty)						
5.10	Develop Aircraft Painting certificate	TT Dept (Dr. Clinton & Faculty)						
5.11	Obtain ASE certification for Automotive Program	TT Dept (Dr. Clinton & Faculty)						
5.12	Maintain career pathway with Rosamond and Cal City High Schools into AERO & AFAB programs	AST Dept (Dr. Clinton & Faculty)						
5.13	Develop Cyber Security program to meet the needs of DoD Industry	BCS Dept (Dr. Clinton & Faculty)						
5.14	Implement clinic rotations for MOA students.	MOA Faculty / HSS Division	N/A	7/1/2021	7/1/2022	None	Students will be more job placement ready.	In Process

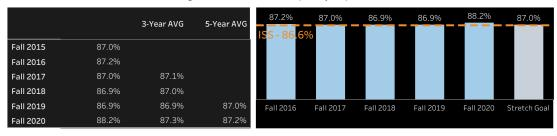
#	Sub Goal	Sponsor/ Responsibility	Completion Date 2019-2020	Completion Date 2020-2021	Completion Date 2021-2022 & Beyond	Resources Needed	Measure of Success**	Status
5.15	Develop an interdisciplinary Data Science degree	Math Dept/CS Dept/Christos Valiotis		Spring 2022	Беуопа		Number of students enrolling in the program     Success, retention, degree completion, and transfer rates for enrolled students.	
5.16	Develop an interdisciplinary Plant Science degree	BES Dept/Ag Dept/Christos Valiotis		Spring 2022		Unclear at the moment	Number of students enrolling in the program. Success, retention, degree completion, and transfer rates for enrolled students.	
5.17	Increase the number of completers in the following CTE programs  Commercial Music	Arts & Humanities				Rooms, Computers, Instructors, Staff	Number of completers in each program will increase	
5.18	Increase number of completers in the following CTE Program Alcohol and Other Drug Studies	Social & Behavioral Sciences				Instructors	This is a new program that should see completers within the next two academic years.	

\*Indicates College-Wide Priorities for 2019-2022 as of fall 2019 & 2020. \*\*Vision for Success Goals (VfS)/Metrics; Equity; Guided Pathways; Institutional Set Standards (ISS); Institutional Learning Outcomes (ILOs); Program Review-Related Data via Tableau Dashboards, and any additional measures of success/key performance indicators (KPI) will be reviewed at least annually and serve as overall indicators of success.

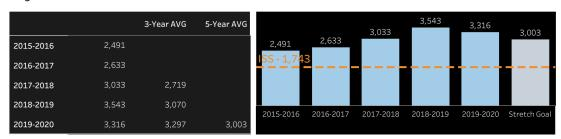
Course Completion - Number of students who receive a successful grade (A, B, C, or P) over the number of students enrolled at census



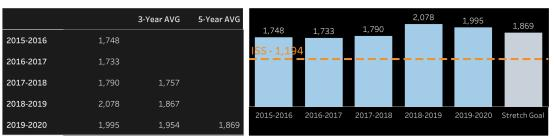
Retention - Number of students remaining in the course after the no-penalty drop



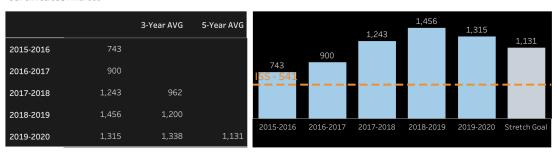
#### Degrees and Certificates Awarded



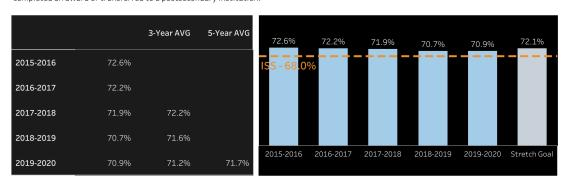
#### Degrees Awarded



#### Certificates Awarded



Fall to Spring Persistense - proportion of students who retained from fall to spring at AVC in the selected year, excluding students who completed an award or transferred to a postsecondary institution.



## **Mission**

Antelope Valley College, a public institution of higher education strives to provide a sustainable, intersectional, enriching, and transformative education. We recognize the cultural equity in the values and strengths of our learners and community which includes but is not limited to, those who have been historically marginalized and oppressed based on race, ethnicity, age, disability, hearing status, sexual orientation, gender, gender identity, socioeconomic status, citizenship status or religion. Our goal is to cultivate an atmosphere of collective community engagement, accountability, social responsibility, academic excellence, justice, and life-long learning, while seeking to create a safe space and the ability to thrive in a global context.

In the spirit of collective community engagement and accountability we acknowledge the sovereign Indigenous nations whose land we currently occupy. The relentless pursuit of equity, diversity, and inclusion guides all of our work.

## **VISION**

In service to our community, our vision is to provide an enriching, transformative education to a diverse group of learners, while instilling the values of integrity, social responsibility, empathy, inclusivity, community, respect, and academic excellence built upon equity, diversity, and inclusion.

## **VALUES**

**Integrity** – We recognize that ethical behavior and trust is a personal, professional, institutional, and societal responsibility due to students, staff, faculty, administration, and the communities we serve.

**Social Responsibility** – We recognize the historical role that educational institutions have had in reproducing social inequities and strive to address the most pressing social and political issues of our time through the critical engagement of curriculum, training, and support services.

**Empathy** – We believe in the power of empathy as an essential tool and critical skill for organizational decision-makers as a vehicle for moral recognition of ethical situations, and a greater breadth of understanding of student, employee, and community impact and success. We celebrate each individual's unique capacity to be an integral part of a dynamic community of learners, continuously learning from each other through their varied experiences. We embrace the concepts of learning from each other and their distinctive perspectives.

Proposed Mission Statement, Vision Statement and Values Statement.

**Inclusivity** – We recognize that a diverse community of learners, faculty, staff, and administration enriches our educational environment and our commitment to inspire all to act locally and think globally.

**Community** – We strive to work collectively in service to, and in conjunction with members of our community to create and foster relationships between AVC and its diverse constituents: students, faculty, staff, alumni, and the community at large.

**Respect** – We cultivate, embrace, nurture, and empower all individuals, regardless of race, ethnicity, ability, gender, age, sexual orientation, class status, or religious belief.

**Academic Excellence** – We embrace the potential of all students, and we strive to uphold a transformative standard of academic excellence in their pursuit of certificates, degrees, transfer, and lifelong learning.

Below is a copy of the above document with color coding to demonstrate the cohesion between our proposed Mission, Vision and Values statements.

Version: 2/4/2021

#### Mission

Antelope Valley College, a public institution of higher education strives to provide a sustainable, intersectional, enriching, and transformative education. We recognize the cultural equity in the values and strengths of our learners and community which includes but is not limited to, those who have been historically marginalized and oppressed based on race, ethnicity, age, disability, hearing status, sexual orientation, gender, gender identity, socioeconomic status, citizenship status or religion. Our goal is to cultivate an atmosphere of collective community engagement, accountability, social responsibility, academic excellence, justice, and life-long learning, while seeking to create a safe space and the ability to thrive in a global context. In the spirit of collective community engagement and accountability we acknowledge the sovereign Indigenous nations whose land we currently occupy. The relentless pursuit of equity, diversity, and inclusion guides all of our work.

#### VISION

In service to our community, our vision is to provide an enriching, transformative education to a diverse group of learners, while instilling the values of integrity, social responsibility, empathy, inclusivity, community, respect, and academic excellence built upon equity, diversity, and inclusion.

#### **REVISED STATEMENT OF VALUES**

Integrity – We recognize that ethical behavior and trust is a personal, professional, institutional, and societal responsibility due to students, staff, faculty, administration, and the communities we serve.

Social Responsibility – We recognize the historical role that educational institutions have had in reproducing social inequities and strive to address the most pressing social and political issues of our time through the critical engagement of curriculum, training, and support services.

Empathy – We believe in the power of empathy as an essential tool and critical skill for organizational decision-makers as a vehicle for moral recognition of ethical situations, and a greater breadth of understanding of student, employee, and community impact and success. We celebrate each individual's unique capacity to be an integral part of a dynamic community of learners, continuously learning from each other through their varied experiences. We embrace the concepts of learning from each other and their distinctive perspectives.

Inclusivity – We recognize that a diverse community of learners, faculty, staff, and administration enriches our educational environment and our commitment to inspire all to act locally and think globally.

Community – We strive to work collectively in service to, and in conjunction with members of our community to create and foster relationships between AVC and its diverse constituents: students, faculty, staff, alumni, and the community at large.

Respect – We cultivate, embrace, nurture, and empower all individuals, regardless of race, ethnicity, ability, gender, age, sexual orientation, class status, or religious belief.

Academic Excellence – We embrace the potential of all students, and we strive to uphold a transformative standard of academic excellence in their pursuit of certificates, degrees, transfer, and lifelong learning.

## From the Website AVC's Current Philosophy, Vision, Mission, and Values

#### Philosophy

Antelope Valley College is a comprehensive community college in the California Community College System dedicated to providing services to a broad range of students with a variety of educational goals. Antelope Valley College is dedicated to providing educational programs and services as expressed in the California Master Plan for Higher Education. The College is committed to equal educational opportunity and reinforces that commitment through a program of active affirmation of diversity.

Antelope Valley College is dedicated to meeting the dynamic needs of a changing community. The College addresses the educational needs of a diverse and evolving population. The College recognizes that it is uniquely capable of responding to the requirements of regional business, industry, and public service, as well as the social and cultural needs of the Antelope Valley.

Antelope Valley College affirms the rights of the individual and respects human dignity. The programs and activities of the College foster the individual's ability to think clearly, critically, and independently to meet the demands of an increasingly complex society. The student is the primary concern of the College. The curriculum, activities, and services of the College help students understand their physical, cultural, ethnic, and social environment. The preservation of academic freedom provides a college environment in which students and faculty can examine ideas freely.

This philosophy is reflected in the curriculum, the student-faculty relationships, the services and resources, and the policies of the College.

#### Vision

To provide quality education that transforms lives

#### Mission

Antelope Valley College, a public institution of higher education, provides a quality, comprehensive education to a diverse population of learners. We are committed to student success offering value and opportunity, in service to our community.

We offer:

#### Associate Degree Programs

Associate degree programs comprised of general education courses, proficiency requirements, designated courses in a specific major or area of emphasis. Associate degrees provide students

with "the ability to think and to communicate clearly and effectively both orally and in writing; to use mathematics; to understand the modes of inquiry of the major disciplines; to be aware of other cultures and times; to achieve insights gained through experience in thinking about ethical problems; and to develop the capacity for self-understanding."

#### **Career Technical Programs**

Certificate and degree programs comprised of "essential career technical instruction" in a variety of business, technical, and occupational courses designed to enhance students' knowledge and skills leading to employment, career advancement, certification, and state or federal licensure. We award both Chancellor's Office approved Certificates of Achievement and locally approved Certificates of Proficiency.

#### Transfer/General Education Courses

Transfer/general education courses in communication and critical thinking, the physical and biological sciences, arts and humanities, social and behavioral sciences, and technical education. Completion of these courses allows students to fulfill degree requirements or enroll in upper division courses and programs at accredited four-year institutions through our articulation agreements.

#### **Basic Skills Courses**

Basic skills courses in reading, writing, mathematics, English as a Second Language, and learning and study skills. These courses offer students essential foundation skills that are necessary for success in college-level degree applicable courses.

#### Student Support and Instructional Support

A variety of services in academic, career, and personal counseling, in library instruction and course support, in learning assistance. These services support the needs of students in pursuing and achieving their educational goals.

#### Workforce Preparation and Economic Development

Workforce programs, job preparation courses (non-degree applicable) and a variety of services that contribute to the educational and economic well being of the community.

### Personal Enrichment and Professional Development

Community service offerings, non-credit, not-for-credit classes and services that develop the knowledge, skills and attitudes necessary for students to be effective members of the community. These classes enhance the community's social, cultural, and economic well-

being. Non-credit course offerings may lead to a Certificate of Completion and/or Certificate of Competency.

#### **Values**

**Education** - We are dedicated to students, faculty, staff, and alumni in their endeavor for lifelong learning.

**Integrity** - We expect honesty, trust, candor, and professionalism from one another.

**Excellence** – We commit to the highest quality in all our endeavors, being responsive to our community in innovative ways.

**Community** – We create and foster relationships between AVC and its diverse constituents: students, faculty, staff, alumni, and the community at large.

#### **Practices**

Students and learning are primary in decision making.

Mutual respect and courtesy is the basis of our relationships.

Professional standards, collaboration and teamwork are demonstrated.

Innovation, accomplishments and creativity are recognized and rewarded.

Open access to educational programs is provided to meet student needs.

Safe physical environment and a secure infrastructure improves and supports student success and learning.

Stewards of the college place service to the institution and community above self-interest.

We strive to enhance the visibility of the Antelope Valley Community College District.

We recognize that people make up the college and value them as individuals.

3/23/2021 AVC Web Services



# **Master List Report**

▼ Select a Report Type One Time Fiscal Year: 2021-2022 ✓ Get Report Dept/Division Priority Description Amount Org Account Program Funded Source Score Water Lead Sampling for Child 8000.00 1075 1 11032 5100 679900 Management **Development Center** Sample airborne exposures of Risk 20100.00 11032 5100 679900 1075 6 various M&O job tasks Management Facilities 4 **ELECTRONIC LOCK UPGRADE** 100,000.00 14505 6100 710000 1072 Services Group Dynamics Action-Planning Workshop and Table Risk 7 29500.00 11031 5100 679900 1033 Management Top w/Field Exercise for **Incident Command Staff** Facilities 3 **NEW BOOM LIFT** 80,000.00 14505 6100 710000 1023 Services **Facilities NEW TE7 BOILER** 90,000.00 14505 6100 710000 1009 Services Office of Human Resources / 2 COVID-19 Screening Stations 50,000 11030 6400 673000 986 Payroll Risk Ergonomic Equipment 5 15000.00 11033 4500 676990 953 Management increase in funding IERP / Library Tableau Maintenance and 2 7,500 11100 5310 612000 919 Services IERP / Library Library Services Platform (LSP) 30,000 913 1 27106 3006 120000 Services Office of Human COVID-19 Reporting 85,000 11030 2320 673000 867 Resources / Temporary Employee Payroll IERP / Library 4 Library Renovationj 100,000 27104 5306 120000 851 Services IERP / Library 3 **Funding for Print Books** 100,000 27106 3006 120000 801 Services Need for an Electric Reach Business 2 52,000 14020 6400 677000 750 Services Truck, New IERP / Library Additional new charger 5 10,000 27104 5006 120000 750 Services stations in library Legal references, guides, Office of the 2 books and other legal 5000 11025 4200 660000 648 President reference material Office of the 3 **Consulting Services** 100,000 11025 5100 660000 581 President Office of the Legal Billing Software and 15000 11025 4400 660000 580 President reference material

Budget System > Master List Report

Dashboard

**Budget Request** 

## Support Departments

Approve Request Support

## Business Services

Approve Requests/Set Priorities

#### **Modify Data**

**Modify System** 

#### **Reports**

All Requests Report

**Skew Report** 

Master List Report

Requests by Department

## Budget Committee

Score Requests

#### **Reports**

Master List Report

Requests by Department

Exit the system

3/23/2021 AVC Web Services



# **Master List Report**

Fiscal Year: 2021-2022 ▼ Select a Report Type On Going ✓ Get Report **Dept/Division Priority Description** Amount Org Account Program Funded Source Score NEW PARKING LOT TICKET **Facilities** 1092 22,000.00 14505 6100 710000 Services **MACHINES** Asbestos & Lead Awareness Risk Training and Confined Space 679900 8000.00 11032 5100 1075 Management Entry Training for employees who could come in Quarterly Safety Inspections of Risk all 3 District Locations & Annual 17,818.00 11032 5100 679900 1047 Management Hazardous Materials Inspection Funding to Sustain the Student Life & Dreamers Center beyond the 122,260 62423 xxxx 696500 1043 Services end of CA Catalyst Fund Grant, ends 6-30-21 **Emergency Management** Risk Training for all new FT 11250.00 11031 5100 679900 988 3 Management employees & all instructors Facilities 5 PARKING LOT REPAIRS 120,000.00 14505 6100 710000 979 Services **Business** \$40,000 -677000 832 1 Contract Management Software 14020 5310 Services \$60,000

Budget System > Master List Report

Dashboard

**Budget Request** 

## Support Departments

Approve Request Support

## Business Services

Approve Requests/Set Priorities

#### **Modify Data**

**Modify System** 

#### **Reports**

All Requests Report

**Skew Report** 

Master List Report

Requests by Department

## Budget Committee

Score Requests

#### **Reports**

Master List Report

Requests by Department

Exit the system

# **Antelope Valley College**

# Memo

To: Professor Van Rider, Academic Senate President

From: Ed Knudson, President

cc: Isabelle Saber, Sheryl Williams, Jennifer Burchett, Ana Patin

**Date:** January 15, 2021

Re: Faculty Hiring Prioritization for 2021-2022

I appreciate the work of the faculty department chairs and division deans in preparing the faculty prioritization list for the 2021-2022 academic year. The recommended list follows:

- 1. Psychology\*
- 2. Nursing
- 3. Computer Applications Cybersecurity \*
- 4. Engineering \*
- 5. Child/family Education \*
- 6. Spanish
- 7. Medical Office Administration
- 8. History
- 9. Theater Arts \*
- 10. Computer Applications
- 11. Administration of Justice
- 12. Computer Information Science
- 13. Biology (2)
- 14. Welding
- 15. Chemistry
- 16. Math\*
- 17. Spanish 2

The first five may be recruited and hired for an August 2021 start. Additionally, two biology instructors with specialties in Anatomy and Physiology may be hired. This is due to retirements in that area.

2021-2022 Hr Subgroup Prioritization Totals	Total	
NON-CMS		
Videographer/Photographer Marketing Dept. 100% Funding	315	1
Maintenance Asst. Facilities 50% Funding	310	2
Instructional Assist. AFAB 100% Funding	309	3
Nursing Lab Technician, Health & Safety Sciences 100% Funding	303	4
Custodian I Facilities 100% Funding	282	5
Activities Coordinator Of Student Engagement 100% Dist Fund Student Serv.	262	6
Lab Technician/Film & Television,Photography 100% Funding	260	7
Accountant Grants 100% Fiscal Services	259	8
Clerical III 100% Dist Funding Student Services	241	9
Restricted Funds		
Activities Coordinator of Dreamers Center Categorical Funds Student Serv.	150	1
Technical Analysis Categorical Funds Student Services	130	2
Director of Basic Needs Categorial Funded Student Services	130	2
Program Specialist for the Dreamer Ctr Categorical Funds Student Serv	100	3
Activities Coordinator for First Year Experience Categorical Fund Student Serv.	100	3
Cares Act Funds		
HR Tech - COVID-19 CARES ACT Funding		1
CMS		
Human Resources Technician 100% Funding	279	1