		2:30 PM - 4:00 PM					
TYPE OF MEETING: SPC & BC	0						
NOTE TAKERS: Jerene Kelly / An							
PLEASE REVIEW/BRING: Agen	da, Minutes, and Supp	porting Documents					
Strategic Planning Committee Me	embers:	Budget Committee Members:					
1. Meeta Goel, Co-Chair (Dean, IE		1. Sarah Johnston, Co-Chair (Exec. Dir., Fiscal & Fin.					
2. Tamira Despain, Co-Chair (AS:	•	Services)					
3. Svetlana Deplazes (Director, IR		2. Tamira Despain, Co-Chair (AS: President)					
4. Michael Dioquino ((Exec. Direc		3. Gem DeJesus (ASO: Student Rep.)					
5. Michelle Hernandez (CMS: Dire	e ,	4. Suzanne Olson (Classified Staff)					
6. Jim Landreth (Classified Union:		5. Angela Musial (CMS Staff)					
 Marc Ledezma (Director, Maint 		6. Thomas Gang (Dean, Athletics & Kinesiology)					
8. Desiree Lee (Classified Union)		7. LaDonna Trimble (Dean, Student Services)					
9. James Nasipak (Director, Busin	ess Services)	 8. Svetlana Deplazes (Enrollment Management) 					
10. Jenell Paul (Classified: Student		 Svetiana Deplazes (Enformment Management) Marvin Guzman (Facilities) 					
11. Rodney Schilling (AS: Counseli							
12. Casey Scudmore (CMS Staff)	ing i acarty)	10. Karen Heinzman (Faculty)					
13. Kim Sennett (AS: CTE/Vocation	nal Faculty)	11. James Firth (Human Resources)					
14. Veronica Sirotzki (Classified Un		12. Daniel Conner (ITS)					
15. Jill Zimmerman (Dean, Student		13. Richard Fleishman (Program Review Committee)					
16. Gem DeJesus (ASO: Student Re	<i>,</i>	14. Pamela Ford (Classified Union)					
10. Gem Desesus (1150. Student In	-P)	15. Kent Moser (Faculty Union)					
Vacant		X 7 4					
Faculty Union		Vacant Adjunct Faculty Staff					
Enrollment Mgmt, Co-Chair		Adjunct Faculty Staff					
At Large Faculty		Outcomes Committee					
Library Faculty							
Adjunct Faculty							
5 5							
Ex-Officio's							
Jennifer Zellet (Superintendent/Pres							
Shami Brar (VP, Administrative Ser	· · · · · · · · · · · · · · · · · · ·						
Howard Davis (VP, Academic Affa							
Idania Padron (VP, Student Service	s)						
Victoria Simmons (VP, Human Res							
Alejandro Guzman (Exec. Director,	Marketing)						
Agenda Items	PERSON(S)	ISSUES DISCUSSED / ACTION ITEMS					
	RESPONSIBLE						
INFORMATION/DISCUSSION							
ITEMS:							
I. Opening Comments from	M. Goel,						
Co-Chairs	T. Despain						
	S. Johnston						
II Dianning Lista	Dungidant	Lanag Disauggada					
II. Planning Update	President	Issues Discussed:					
		Action Item:					

III. Review of Some Key Data (attachment)	Meeta & Svetlana	Issues Discussed: Action Item:
IV. Program Review Template	Meeta & Svetlana	Issues Discussed: Action Item:
V. FY 23-24 Budget Development Timeline (attachment)	Shami	Issues Discussed: Action Item:
VI. Governor's Proposed Budget Update (attachment)	Shami	Issues Discussed: Action Item:
NEXT SPC & BC JOINT MEETING	G: TBD	





Course Completion - Number of students who receive a successful grade (A, B, C, or P) over the number of students enrolled at census

		3-Year AVG	5-Year AVG	71.0%	70.4%	70.3%	73.4%	70.8%	70.9%	70.2%
Fall 2017	71.0%			ISS - 69.	1%					
Fall 2018	70.4%									
Fall 2019	70.3%	70.6%								
Fall 2020	73.4%	71.4%								
Fall 2021	70.8%	71.5%	71.2%	Fall 2017	Fall 2018	Fall 2019	Fall 2020	Fall 2021	Fall 2022	Stretch
Fall 2022	70.9%	71.7%	71.2%							Goal

Retention - Number of students remaining in the course after the no-penalty drop devided by the number of students enrolled at census



Degrees and Certificates Awarded

		3-Year AVG	5-Year AVG		3,543	3,328	3,306	3,800	
				3,033		3,320	3,300		3,003
2017-2018	3,033			100 1 74	2				
2018-2019	3,543			ISS - 1,74					
2019-2020	3,328	3,301							
2020-2021	3,306	3,392		2017-2018	2018-2019	2019-2020	2020-2021	2021-2022	Stretch Goal
2021-2022	3,800	3,478	3,402	2017 2010	2010 2010	2019 2020	2020 2021	LULI LULL	

Degrees Awarded

		3-Year AVG	5-Year AVG	1,790	2,078	1,995	1,902	2,172	1,869
2017-2018	1,790			ISS - 1,194	1				
2018-2019	2,078								
2019-2020	1,995	1,954							
2020-2021	1,902	1,992		2017-2018	2018-2019	2019-2020	2020-2021	2021-2022	Stretch Goal
2021-2022	2,172	2,023	1,987	2017 2010	2010 2015	2013 2020	LOLO LOLI	LULI LULL	Stretten doar



		3-Year AVG	5-Year AVG	1,243	1,456	1,315	1,308	1,557	
2017-2018	1,243			1,245					1,131
2018-2019	1,456			ISS - 541.	0				
2019-2020	1,315	1,338							
2020-2021	1,308	1,360		2017-2018	2018-2019	2019-2020	2020-2021	2021-2022	Stretch Goal
2021-2022	1,557	1,393	1,376	2017-2018	2010-2019	2019-2020	2020-2021	2021-2022	Stretch Goal

Fall to Spring Persistense - proportion of students who retained from fall to spring at AVC in the selected year, excluding students who completed an award or transferred to a postsecondary institution.

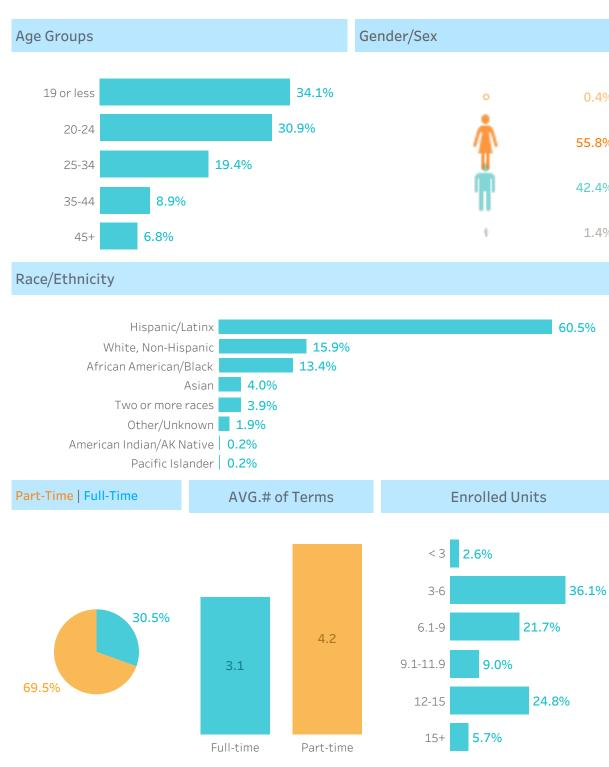
		3-Year AVG	5-Year AVG	72.2%	71.9%	70.7%	70.9%	71.2%	72.1%
2016-2017	72.2%			ISS - 68.0)%				
2017-2018	71.9%								
2018-2019	70.7%	71.6%							
2019-2020	70.9%	71.2%							
2020-2021	71.2%	70.9%	71.4%	2016-2017	2017-2018	2018-2019	2019-2020	2020-2021	Stretch Goal

Bachelor's Degrees Awarded: 2018-2019: 9 | 2019-2020: 6 | 2020-2021: 15 | 2021-2022: 13 ISS - 7 | Stretch Goal - 10 Data Source: CCCCO's DataMart

SPRING 2023 Student Profile (as of 1/23/23 | Snapshot) Each bar works as Filter

Cohort Selector

All Students



.4%	Avg. # of Terms	3.9
	Avg. GPA	2.74
.8%	Avg. AVC Earned Hours	34
.4%	Completion Rate	77.9%
	Avg. Enrolled Units	8.6
.4%	Number of Students	11,644

Top Majors (if more than 10)

Metrics

1	Registered Nursing	11.7%
2	AS-T Business Admin 2.0, AS-T Business Admini	5.2%
3	AA-T Psychology	4.7%
4	LAS: Arts and Humanities	4.7%
5	AS-T Biology & Biological Sciences	4.7%
6	Administration of Justice & AS-T Administration	3.9%
7	Undeclared	3.5%
8	Aircraft Fabrication&Assembly	3.0%
9	Radiologic Technology	2.8%
10	General Business	2.5%
11	AS-T Early Childhood Education	2.3%
12	Mechanical Engineering	2.1%
13	Aircraft Fab & Assem Cert	2.1%
14	AA-T Kinesiology	2.1%
15	LAS: Social/Behavioral Science	2.0%
16	Child & Family Education	2.0%
17	AA-T Sociology	1.9%
18	AS-T Computer Science	1.9%
19	AA-T Communication Studies	1.4%
20	AA-T English, English - Non Transfer & Transfer	1.3%

2023-2024 Budget Development Governor's Proposed Budget March 22, 2023





Big Three Tax Revenues (in millions)

	2021	1-22	202	2-23	2023-24		
	2022-23 Enacted Budget	Governor's Budget	2022-23 Enacted Budget	Governor's Budget	2022-23 Enacted Budget	Governor's Budget	
Personal Income Tax	\$136,497	\$136,762	\$137,506	\$128,905	\$143,755	\$126,695	
Corporation Tax	\$46,395	\$45,298	\$38,464	\$38,482	\$42,013	\$39,308	
Sales and Use Tax	\$32,750	\$32,915	\$33,992	\$32,851	\$35,145	\$33,599	

The 2023-24 Governor's Budget assumes that tax revenues from all three main taxes (personal income corporation tax, and sales and use tax) will decrease from 2022-23 although the revenue estimates do not forecast a recession.





ANTELOPE

FGF

- Under the proposal, the overall state budget would be lower than in 2022-23, decreasing by about 3% to \$297.7 billion, affected by a substantial decline in the share of personal income tax revenues from capital gains.
- General Fund spending would decrease by over \$10 billion (4.6%) to \$223.6 billion

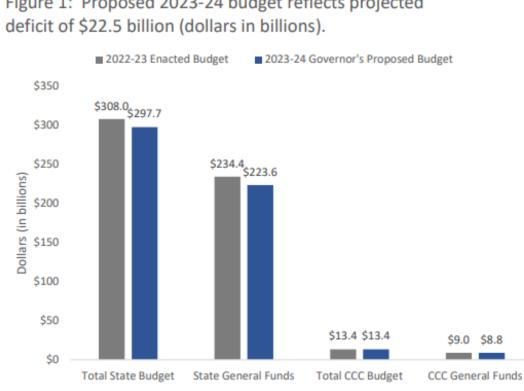
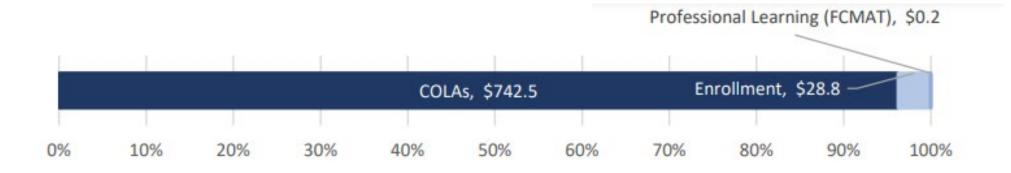


Figure 1: Proposed 2023-24 budget reflects projected



- The proposed budget for 2023-24 provides about \$778 million in Proposition 98 augmentations over the prior year, nearly all of it as ongoing spending.
- The proposal for additional ongoing spending includes \$652.6 million for an 8.13% COLA for community college apportionments, about \$90 million for COLAs and adjustments to certain categorical programs, and \$28.8 million for systemwide enrollment growth of 0.5%.







- One-time funding in the proposal is largely dedicated to student retention and enrollment efforts in the context of enrollment that has dropped by over 16% since the beginning of the pandemic.
- The \$200 million proposed for that purpose is offset by a proposal to reduce that approximate amount of one-time funding for deferred maintenance included in the 2022-23 budget.



VALLEY STUDENT CENTERED FUNDING FORMULA

Table 2: Proposed 2023-24 Changes in Proposition 98 Funding for the System (In Millions)

POLICY ADJUSTMENTS	
Ongoing (Proposition 98)	
Provide 8.13% COLA for SCFF	\$652.6
Provide 8.13% COLA for Adult Education Program	\$48.5
Provide 0.5% for SCFF growth	\$28.8
Provide 8.13% COLA for Extended Opportunity Programs and Services (EOPS)	\$13.8
Provide 8.13% COLA for Disabled Students Programs and Services (DSPS)	\$13.0
Provide COLA and a technical adjustment for Apprenticeship (community college districts)	\$4.7
Provide 8.13% COLA for CalWORKs student services	\$4.1
Provide 8.13% COLA and an enrollment-based adjustment for Mandates Block Grant and reimbursements	\$3.0
Provide 8.13% COLA for Cooperative Agencies Resources for Education (CARE)	\$2.5
Provide 8.13% COLA for Childcare tax bailout	\$0.3
Increase FCMAT funding for Professional Learning Opportunities	\$0.2
Subtotal Ongoing (Proposition 98) Policy Adjustments	\$771.5
One-Time (Proposition 98)	
Support retention and enrollment strategies	\$200.0
Workforce Training Grants	\$14.0
Prior year SCFF funding	\$5.7
FCMAT Professional Learning Opportunities	\$0.1
Reduce prior year deferred maintenance funding	-\$213.0
Subtotal One-Time Policy Adjustments	\$6.8
TECHNICAL ADJUSTMENTS	
Student Centered Funding Formula (SCFF) other base adjustments (aside from COLA and Growth)	-\$314.4
Subtotal Technical Adjustments	-\$314.4
TOTAL CHANGES	\$463.9

California Community Colleges Funding

The Governor's Budget includes \$771 million in ongoing policy adjustments for the community college system, compared to 2022-23 expenditure levels, as reflected in Table 2.

Considering technical adjustments along with changes to funding, the system would receive approximately \$461 million in additional funding.

Source: Joint Analysis: Governor's January Budget, January 10, 2023

VALLEY COLLEGE STUDENT CENTERED FUNDING FORMULA

ANTELOPE VALLEY

COLLEGE

Table 3: Proposed 2023-24 Student Centered Funding Formula Rates (rounded)

Allocations	2022-23 Advance Rates	Estimated Proposed 2023-24 Rates**	Estimated Change from 2022-23 Advance	Estimated Change from 2022-23 (Percent)
Base Credit*	\$ 4,840	\$ 5,234	\$ 394	8.13%
Incarcerated Credit*	6,788	7,340	552	8.13%
Special Admit Credit*	6,788	7,340	552	8.13%
CDCP	6,788	7,340	552	8.13%
Noncredit	4,082	4,414	332	8.13%
Supplemental Point Value	1,145	1,238	93	8.13%
Student Success Main Point Value	675	730	55	8.13%
Student Success Equity Point Value	170	184	14	8.13%
Single College District				
Small College	5,950,421	6,434,191	483,769	8.13%
Medium College	7,933,899	8,578,925	645,026	8.13%
Large College	9,917,373	10,723,656	806,282	8.13%

ANTELOPE CALIFORNIA COMMUNITY COLLEGES ONGOING FUNDING BY PROGRAM (MILLIONS)

Table 4: California Community Colleges Ongoing Funding by Program^a (In Millions)

VALLEY COLLEGE

Program	2022-23 Revised	2023-24 Proposed	Change Amount	Percent Change	Explanation of Change	
Student Centered Funding Formula	\$8,734.0	\$9,101.0	\$367.0	4.2%	COLA, growth, and other base adjustments (estimated based on available info)	
Adult Education Program – Main ^b	603.1	651.7	48.5	8.0%	COLA	
Student Equity and Achievement Program	524.0	524.0	0.0	0.0%		
Student Success Completion Grant	412.6	412.6	0.0	0.0%		
Strong Workforce Program	290.4	290.4	0.0	0.0%		
Part-time faculty health insurance	200.5	200.5	0.0	0.0%		
Extended Opportunity Programs and Services (EOPS)	169.2	182.9	13.8	8.13%	COLA	
Disabled Students Programs and Services (DSPS)	159.7	172.7	13.0	8.13%	COLA	
Full-time faculty hiring	150.0	150.0	0.0	0.0%		
California College Promise (AB 19)	91.2	91.2	0.0	0.0%		
Integrated technology	89.5	89.5	0.0	0.0%		
Financial aid administration	81.6	81.6	0.0	0.0%		
Apprenticeship (community college districts)	69.2	73.9	4.7	6.7%	COLA and technical adjustment	
CalWORKs student services	50.9	55.0	4.1	8.13%	COLA	
NextUp (foster youth program)	50.0	50.0	0.0	0.0%		
Basic needs centers	40.0	40.0	0.0	0.0%		

Program	2022-23	2023-24	Change	Percent	Explanation of
	Revised	Proposed	Amount	Change	Change
Student Centered Funding Formula	\$8,734.0	\$9,101.0	\$367.0	4.2%	COLA, growth, and other base adjustments (estimated based on available info)



The 2021 Budget Act extended the Student-Centered Funding Formula's (SCFF) hold harmless provision through 2024-25, under which districts will earn at least their 2017-18 total computational revenue (adjusted by COLA each year). The 2022 Budget Act extended the revenue protections in a modified form beginning in 2025-26, with a district's 2024-25 funding representing its new "floor." Starting in 2025-26, districts will be funded at their SCFF generated amount that year or their "floor" (2024-25 funding amount), whichever is higher. This revised hold harmless provision will no longer include adjustments to reflect cumulative COLAs over time, as is the case with the provision in effect through 2024-25, so a district's hold harmless amount would not grow.





Governor Newsom does not propose additional funding the California State Teachers' Retirement System (CalSTRS) or the California Public Employees' Retirement System (CalPERS) employer contribution rate relief. Based on current assumptions, CalSTRS employer contributions would not increase, however, CalPERS employer contribution rates would increase from 25.37% in FY 2022-23 to 27.00% in FY 2023-24 and are projected to reach 29.20 in FY 2026-27

OTHER PLANNING FACTORS									
Facto	2022-23	2023-24	2024-25	2025-26	2026-27				
California CPI		6.00%	3.44%	2.77%	2.49%	2.74%			
California Lottery	Unrestricted per FTES**	\$170	\$170	\$170	\$170	\$170			
	Restricted per FTES	\$67	\$67	\$67	\$67	\$67			
Mandate Block Grant	\$32.68	\$35.34	\$36.59	\$37.80	\$39.02				
Interest Rate for Ten-Year Trea	3.78%	3.23%	2.79%	2.70%	2.80%				
CalSTRS Employer Rate ²	19.10%	19.10%	19.10%	19.10%	19.10%				
CalPERS Employer Rate ²	25.37%	27.00%	28.10%	28.80%	29.20%				
Unemployment Insurance Rate ³	0.50%	0.20%	0.20%	0.20%	0.20%				
Minimum Wage ⁴	\$15.50	\$16.00	\$16.40	\$16.80	\$17.20				

*Career development and college preparation

**Full-time equivalent student

ANTELOPE

Source: School Services of California Community College Financial Projection Dartboard 2023-24 Governor's Budget