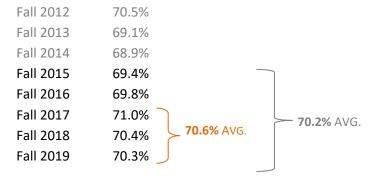


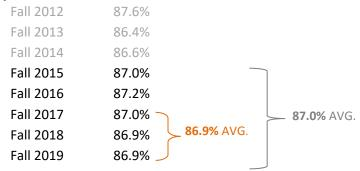
2019-2020

Completion: Number of students who receive a successful grade (A, B, C, or P) over the number of students enrolled at census.



Institutional Standard: 69.1%

Retention: Number of students remaining in the course after the no-penalty drop date divided by the number of students enrolled at census.



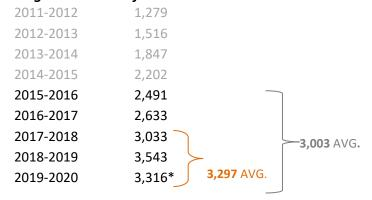
Institutional Standard: 86.6%

Fall to Spring Persistence: proportion of students who retained from fall to spring at AVC in the selected year, excluding students who completed an award or transferred to a postsecondary institution.



Institutional Standard: 68.0%

All Degrees and Certificates awarded:



Institutional Standard: 1,743

Degrees awarded:

2011-2012	858
2012-2013	1,017
2013-2014	1,349
2014-2015	1,475
2015-2016	1,748
2016-2017	1,733
2017-2018	1,790 1,869 AVG.
2018-2019	2,078 1,954 AVG.
2019-2020	1,995*

Institutional Standard: 1,194

Certificates awarded:

2011-2012	421			
2012-2013	499			
2013-2014	498			
2014-2015	727			
2015-2016	743	_		
2016-2017	900			
2017-2018	1,243)	_	1,131 AVG.
2018-2019	1,456	1,338 AVG.		
2019-2020	1,315* _	J		

Institutional Standard: 541

Bachelor's Degrees awarded:

2018-2019 9 2019-2020 6

Data source: CCCCO's Data Mart

^{*} Pending (extracted from AVC Banner System on 8/20/20)