

### **Strategic Planning Committee** Agenda

Type of Meeting: Regular Note Taker:

**Jerene Kelly** Agenda, Minutes and Supporting Documents Please Review/Bring:

Person

### **Committee Members:**

Vacant Positions:

Items

**NEXT MEETING DATE:** 

ITS

Co-Chair: Van Rider (AS: President) Co-Chair: Meeta Goel (Dean, IERP/Library) Nate Dillon (Faculty Union) Carolyn Burrell (AS: Library Faculty) Rodney Schilling (AS: Transfer Faculty) Wendy Dumas (CMS) Kim Fite (Classified Union) Kyle Faber (Classified: ITS) Rosa Fuller (AS: Student Services Faculty) Doug Jensen (Exec. Director, Facilities) Angela Koritsoglou (Enrollment Mgmt)

Wednesday, June 6, 2018 SSV-151 2:30pm – 4:00pm

Laureano Flores (Dean: Academic Affairs) Connie Martinez (ASO) Suzanne Olson (Classified: Academic Affairs) Jenell Paul (Classified, Student Services) LaDonna Trimble (Dean, Student Services) James Nasipak (Exec. Director or Designee BUS)

### **Ex-Officios:**

Ed Knudson (Superintendent/President) Mark Bryant (EVP, Human Res.) Bonnie Suderman (EVP, Academic Affairs) Erin Vines (EVP, Student Services) Elizabeth Diachun (Exec. Dir. MKTG)

Action

I.	Approval of Minutes: February 7, 2018	All	
II.			
III.	Opening comments from the Co-Chairs	Meeta &	Issues Discussed:
	CO-Chairs	Van	Action Taken:
			Follow Up Items:
IV.	Subgroup/Committee Reports	All	Issues Discussed:
	1		Action Taken:
			Follow Up Items:
V.	2018-2019 Tentative Budget	Diana	Issues Discussed:
			Action Taken:
			Follow Up Items:
VI.	2018 AVC Scorecard	Meeta	Issues Discussed:
			Action Taken:
			Follow Up Items:

July 2018 (Day TBD)



### SPC MEETING DATES (JULY 1, 2017 – MAY 2, 2018) SSV-151 @ 2:30 – 4:00pm

### 2017–2018 SPC MEETINGS (I<sup>st</sup> Wednesday/Monthly)

<del>July 5, 2017</del> <del>cancelled</del>	November 1, 2017 (joint SP&BC meeting)	March 7, 2018
August 2, 2017 (rescheduled for Aug. 9)	December 6, 2017 <del>cancelled</del>	April 25, 2018 (Joint SP&BC Meeting) (spring break, April 2nd – 7th)
September 6, 2017	January 3, 2018 <del>cancelled</del>	<del>May 2, 2018</del>
<del>October 4, 2017</del> <del>cancelled</del>	February 7, 2018	June 6, 2018



Strategic Planning Committee	
Minutes (DRAFT)	

### Wednesday, February 7, 2018 SSV-151, 2:30pm – 4:00pm

Type of Meeting: Regular					
Note Taker: Jerene Kell	•				
	inutes and S	upporting Documents			
<b>Committee Members:</b> Co-Chair: Van Rider (AS: President) Co-Chair: Meeta Goel (Dean, IERP/L Carolyn Burrell (AS: Library Faculty) Nate Dillon (Faculty Union) Wendy Dumas (CMS) Kyle Faber (Classified: ITS) Kim Fite (Classified Union) <i>Absent</i> Laureano Flores (Dean: Academic Af Rosa Fuller (AS: Student Services Fac Doug Jensen (Exec. Director, Facilitie Angela Koritsoglou (Enrollment Mgn Connie Martinez (ASO) <i>Absent</i> <b>Vacant Positions</b> : ITS	fairs) culty) s) Absent	James Nasipak (Exec. Director or Designee BUS) Suzanne Olson (Classified: Academic Affairs) <i>Absent</i> Jenell Paul (Classified, Student Services) <i>Absent</i> Rodney Schilling (AS: Transfer Faculty) LaDonna Trimble (Dean, Student Services) <u><b>Ex-Officios:</b></u> Ed Knudson (Superintendent/President) Mark Bryant (EVP, Human Res.) Bonnie Suderman (EVP, Academic Affairs) <i>Absent</i> Erin Vines (EVP, Student Services) <i>Absent</i> Elizabeth Diachun (Exec. Dir. MKTG) <i>Absent</i>			
Items	Person	Action			
I. Approval of Minutes: September 6, 2017	All	<ul> <li>Minutes were approved with the following changes:</li> <li>under Item II change "assistant" to "assistance"</li> <li>add to minutes in Item V "It was requested that the retreat materials to be sent out earlier to the Divisions"</li> </ul>			
II. Opening comments from the Meeta Co-Chairs & Van		Issues Discussed: Dr. Goel explained that the idea behind separating out SPC & BC into two committees was for greater involvement college-wide. There are still issues with insufficient membership, attendance, and getting proxies, although it's better. She informed the committee that at the retreats in May through July involves all leadership. Therefore, the divisions should have all the information they need to prepare for the "All College-Wide Retreat." <u>Action Taken:</u>			
III. Subgroup/Committee Reports	All	Issues Discussed: No Reports Action Taken:			
IV. BP/AP 3250	Van & Meeta	Issues Discussed: Dr. Goel stated that in 2013/14 (possibly before) there were intensive discussions about Board Policy and Administrative Procedures (BP & AP). She explained that BP 3250 is about institutional planning, and what was in the documents at that time was SPBC and its role. AP 2510 is about participation in local decision-making at the college, and reviewed the hard-copies & website. Dr. Goel informed everyone that she met with the President and he mentioned to her that he has notes on those and is working on coming up with a Decision-Making Manual that will be more easily updated as changes are made. Mr. Rider explained how AP 2510 extends pass this committee, and			



		how it allows us to understand participatory governance. As far as SPC's role as a participatory governance, is to provide oversight and monitoring of the various planning documents with the institution in order to accomplish the mission and goals of the district. The committee further discussed BP/AP shared governance / participatory governance. <u>Action Taken:</u>
V. SPC Ground Rules	Meeta & Van	Issues Discussed: Dr. Goel discussed with the committee the SPC ground rules. She explained that the rules were developed when it was SPBC and the purpose of the split was to have greater representation. The committee suggested making some changes to the ground rules, such as: - Instead of "SPC Ground Rules" change to "SPC Best Practices" - Removing: "75% of the time Meeting: 1st Wednesday of the month(or as needed) - Removing: Body Language- no rolling eyes.Mr. Faber asked if anyone ever defined to the members what SPC is about. Dr. Goel and Mr. Rider explained that SPC provides oversight and monitoring of the various planning documents (they gave examples of the various retreats that held throughout the year) and in order to accomplish the mission and goals SPC's job is to make sure that these goals come to fruition and that they are aligned and not happening in isolation. They also explained how this shared governance feeds into BC for prioritization of resources, planning, etc.Ms. Ford stated that the agenda for SPC don't drive BC and that planning is supposed to drive the budget. She feels that there's a missing piece. Dr. Goel explained that doing the course of 2017, the retreats that took place was done out of the prioritization list that went to BC, and it's what BC is still working on. Ms. Ford asked if the missing piece the fact that the planning takes place at the retreats not SPC. Dr. Goel explained that SPC is monitoring the progress of all of the planning coming out of the retreats. Kyle asked if it's possible to put together a brief summary about the role of SPC. The committee further discussed the role of SPC.Action Taken:
VI. 2018 Strategic Planning @AVC	Meeta	Issues Discussed: Dr. Goel shared the upcoming dates of the various retreats-PR Deadline March 31, 2018 – Program Review is due May 23, 2018 – Board Planning Retreat May 25, 2018 – Executive Council Planning Retreat July 28, 2018 – Administrative Council Planning Retreat September 28, 2018 – All College-Wide Planning Retreat



### SPC MEETING DATES (JULY 1, 2017 - MAY 2, 2018) SSV-151 @ 2:30 - 4:00pm

### 2017-2018 SPC MEETINGS (1<sup>st</sup> WEDNESDAY/MONTHLY)

<del>July 5, 2017</del>	November 1, 2017	March 7, 2018
(No Meeting)	(joint SP&BC meeting)	(No Meeting)
August 2, 2017	December 6, 2017	April 25, 2018
	(No Meeting)	(Joint SP&BC Meeting)
		<del>(spring break, April 2nd – 7th)</del>
September 6, 2017	January 3, 2018	May 2, 2018
	(No Meeting)	(No meeting had joint SPC/BC meeting)
October 4, 2017	February 7, 2018	June 6, 2018
(No Meeting)		





### ANTELOPE VALLEY COMMUNITY COLLEGE DISTRICT

### **2018-2019 TENTATIVE BUDGET**



### Edward T. Knudson, Superintendent/President Diana Keelen, Executive Director of Business Services

June 11, 2018

### TABLE OF CONTENTS

Section 1	 BUDGET NARRATIVE
Section 2	 ANTELOPE VALLEY COLLEGE BUDGET
Section 3	 BUDGET SUMMARY GENERAL FUND
Section 4	 BUDGET DETAIL GENERAL FUND
Section 5	 BUDGET SUMMARY GENERAL FUND UNRESTRICTED
Section 6	 BUDGET DETAIL-GENERAL FUND UNRESTRICTED
Section 7	 BUDGET SUMMARY GENERAL FUND RESTRICTED
Section 8	 BUDGET DETAIL-GENERAL FUND RESTRICTED
Section 9	 CAPITAL OUTLAY PROJECT FUNDS
Section 10	 BOOKSTORE AND CAFETERIA
Section 11	 CHILD DEVELOPMENT FUND
Section 12	 PARKING FUND
Section 13	 OTHER FUNDS
Section 14	 APPROPRIATIONS LIMIT WORKSHEET
Section 15	 EDUCATION PROTECTION ACCOUNT

### **SECTION 1**

### **BUDGET NARRATIVE**

### ANTELOPE VALLEY COMMUNITY COLLEGE 2018-2019 TENTATIVE BUDGET NARRATIVE

### 2017-2018 Unaudited Actuals

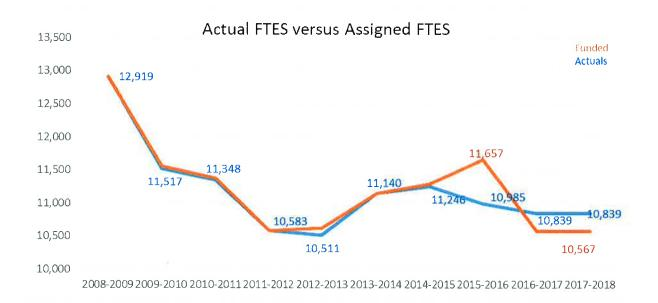
The passage of Proposition 30 created the Education Protection Account (EPA). The EPA is funded from a tax package that raised the state sales tax by 0.25% from January 1, 2013 through December 31, 2016 and increased personal income taxes to individuals making over \$250K from 2012-2018. In November 2016, the California voters approved Proposition 55, which extends the personal income tax portion of Proposition 30 through 2030. The EPA funds are not considered "new revenue", but prevented severe cuts to Higher Education. It is important to note that these taxes are temporary.

The EPA funds have certain accountability provisions:

- 1. The spending plan must be approved by the governing board during a public meeting each year.
- 2. EPA funds cannot be used for the salaries and benefits of administrators or any other administrative costs (as determined through the account code structure).
- 3. Each year, the Local Education Agency (LEA) must publish on its website an accounting of how much money was received from the EPA and how the funds were expended.

### Full Time Equivalent Students (FTES)

Student headcount does not seem to be dropping in relation to full time equivalent students, which is an indication that students are enrolling in less units on average. Typically, when the economy starts to do better and jobs are available enrollments flatten.



FTES targets for the 2017-2018 fiscal year were discussed at the September 27, 2017 Enrollment Management Meeting. The District projected that it would be in stability and presented a recovery plan with enrollment strategies. As a result, the potential growth is not included in the 2017-2018 or 2018-2019 budgets.

2017-2018 FTES	Actuals
FTES Target	
2017-2018 FTES Base	10,567
2016-2017 FTES Needed to make up from reassigning Summer 2017	400
Total FTES Actuals minus Summer 2016 reassigned FTES	10,967
2% Enrollment growth target above base	219
2017-2018 Target Base	11,186

### 2018-2019 Tentative Budget for Community Colleges<sup>1</sup>

ltem	2017-18 Enacted Budget	2018-19 Governor's January Proposal	2018-19 Governor's May Revision	Notes
Cost of Living Adjustment (COLA)	\$97 M (1.56%)	\$161.2 M (2.51%)	\$1.731 M (2.71%)	
Enrollment Growth	\$57.8 M (1%)	\$60 M (1%)	\$60 M (1%)	Allows the system to serve around 25,000 more students.
Base Augmentation (New Funding Formula)	\$186.3 M	\$175 M	\$175 M (plus \$104 M one time)	To support transition to a new equity and outcomes focused funding formula.
College Promise Programs	\$0	\$46 M	\$46 M	To implement AB 19 (Chpt. 735/Statutes of 2017)
Student Success (SSSP) & Equity	No Augmentation	No Augmentation	No Augmentation	
Workforce & CTE Pathways	No Augmentation	No Augmentation	No Augmentation	
Part-Time Faculty Office Hours	\$5 M	No Augmentation	No Augmentation	
Basic Skills	No Augmentation	No Augmentation	No Augmentation	
COLA: Adult Education Block Grant	\$0	\$20.5 M	\$21.5 M	COLA for AEBG plus \$5 M for data collection
Full-Time Student Success Grants	\$25 M	\$32.9 M	\$40.8 M	Consolidates the two categorical programs. Grant based on units taken by
Completion Incentive Grants	\$25 M			qualifying student.
Financial Aid Streamlining & Mod	\$0	\$0	\$5 M (\$13.5 one- time)	implementing new system improvements
Chancellor's Office Operations	\$618,000	\$2 M	\$2 M	Non-98 for 15 vacant positions
Online Education	\$5 M	\$20 M	\$20 M	\$100 M one-time and \$20 M ongoing

	One-T	ime Funds		
Online Education		\$100 M	\$100 M	One-time for the establishment of a new onine colleges
Deferred Maintenance & Instructional Equipment	\$76.8 M	\$274.3 M	\$143.5 M	No matching funds required
Open Ed Resources (OER)	\$0	\$0	\$6 M	Expand across colleges
Prop 39 Clean Energy Job Creation	\$46.5 M	\$0	?	
Innovation Awards	\$20 M	\$20 M	\$20 M	Focused on enhancing
	C	Other		
Adjusted Growth		(-) \$73.7 M		
	Capita	l Facilities		
Prop 51 Bond Projects	15 Projects	5 Projects	5 Projects	29 projects requested in the 2018-19 Capital Outlay Program. Funds only: • Redwood's Arts • Mt. San Antonio's • Laney's Learning • Merritt's Child • Golden West's

The major highlights of the 2018-2019 tentative budget for community colleges in the May revision includes an estimated COLA of 2.71%, 1% enrollment growth, base increase of \$175 million/\$104 million one-time, \$46 million for the College Promise program, \$40.8 million in full-time/completion grants, \$100 million one time/\$20 million on going for the new online college and \$143.5 million in scheduled maintenance/instructional equipment. The increase in base allocation funding is needed to fund STRS & PERS employer pension obligation increases.

There is a new proposed funding formula for community colleges that is currently being worked with the Community College Leaders, Chancellor's Office and Department of Finance. The May revision has included the following:

### May Revision - Governor's Proposed Funding Formula

Base Grants (60% of formula) — District base grant calculated through FTES enrollment.

Measures FTES enrollment based on a three-year average.

Consistently counts summer session enrollments in the fiscal year that follows the summer term.

Provides a rural allocation consistent with the current formula.

**Supplemental Grant (20% of formula)** — Supplemental grants based on the number of lowincome students that the district enrolls.

Measures Three Factors:

1. Pell Grant headcount enrollment

2. Headcount enrollment of students 25 years and older who receive a College Promise Grant fee waiver (formerly known as the BOG Fee Waiver)

3. AB 540 students per the California Dream Grant application

**Student Success Incentive Grant (20% of formula)** — Funding for student outcomes with additional funding for outcomes of low-income students:

Progression

Completion of transfer-level mathematics and transfer-level English within the first year of enrollment.

Outcomes

Completion of an associate degree or California community colleges baccalaureate degree.

Transfer to any accredited 4-year institution

Completion of an ADT

Credit certificates 18 units or greater

Completion of 9 career technical education (CTE) units

Wages

Attainment of a regional living wage after one year of completion.

Provides districts with additional resources based on the number of

Pell Grant students meeting any of the above outcomes.

Hold Harmless Provision — Establishes a two-year hold harmless approach

Districts would be held harmless to 2017-18 levels.

Formula metrics would be implemented in year three or fiscal year 2020-21.

**Noncredit & CDCP** — Excludes noncredit and CDCP courses from the new funding formula and funds these programs at existing rates.

**Technical Assistance** — Authorizes the Chancellor to direct a district to use up to 1 percent of a district's apportionment for assistance.

### Antelope Valley College's 2018-2019 General Unrestricted Fund Budget

The District receives approximately \*<u>97%\*</u> of its unrestricted general funding from State apportionment directly linked to student attendance or FTES. In 2014-2015, the actual FTES was 11,246. Growth funding was available and a strategic funding decision was made to capture the available growth funding. This was the first available funding for growth that was been made in 8 years due to the recession. The District started to decline the following year and in 2016-2017, FTES was at 10,839. The District had to rebench FTES to a lower level, which led to stability. Several community colleges are in the same situation. At the September 2017 Enrollment Management Committee meeting, a stability plan was presented. The second apportionment attendance report was completed in April 2018 and indicates that FTES is flat.

### Antelope Valley College Unrestricted Revenue Highlights:

- 2.71% COLA in revenue
- Base increase funding of \$1.7 million
- 0% growth
- Continuation of being in stability
- \$46 per credit unit
- 0.5% revenue deficit factor included

	Exhibit A to Unrestricted Fund					
	2017-2018 Budget Changes to 2018-2019 Tentative Budget					
	Change	Increase	Decrease	Total		
1	Increase in Step & Column Estimates	\$ 364,386				
2	Elections	\$ 400,000				
3	Security Contract Increase of 5% per year	\$ 98,013				
4	Minimum Wage Increase	\$ 170,000				
5	One-time Mandated Cost Funds Completed Projects		\$ (838,019)			
6	One-time H&W Cap Removal of \$500 per person		\$ (246,000)			
7	Facilities hazardous waste disposal increase	\$ 15,000				
8	Increasing in baseline for nursing hazardous waste dispose &	\$ 3,300				
9	Increase in Utilities Expense	\$ 96,480				
10	STRS increase from 14.43% to 16.28%	\$ 502,406				
11	Academic Senate Baseline Budget Increase	\$ 2,000				
12	PERS increase from 15.53% to 18.10%	\$ 361,622				
13	Removal of 17-18 One Time Funding		\$ (97,125)			
14	Increase in Fox Hangar Rent	\$ 1,200				
15	18-19 One Time Resource Allocation Requests \$7,500 +	\$ 250,000				
16	Ongoing Resource Allocation	\$ 250,000				
17	18-19 One Time Resource Allocation Requests under \$7,500	\$ 200,000				
18	ITS Baseline Ongoing Funding for Refresh/Updates/New Tech	\$ 200,000				
	Total Increase (Decrease)	\$2,914,408	\$ (1,181,145)	\$ 1,733,263		

### Antelope Valley College Unrestricted Expenditure Budget Changes:

### Changes that can Effect the Budget

### CalSTRS & CalPERS

The CA State Legislature developed a plan to address the unfunded liability for the California State Teachers Retirement System and California Public Employees Retirement System over the next 30 years. The increase in employer obligation is below:

STRS Contribution Rates						
	Employer	Employee (pre-2013 hire date)	Employee (post- 2013 hire date)			
2013-14	8.25%	8%	8%			
2014-2015	8.88	8.15	8.15			
2015-2016	10.73	9.2	8.56			
2016-2017	12.58	10.25	9.205			
2017-2018	14.43	10.25	9.205			
2018-2019	16.28	10.25	10.205			
2019-2020	18.13	10.25	10.205			
2020-2021	19.1	10.25	10.205			

	PERS Cont	ribution Rates	
	Employer	Employee (pre-2013 hire date)	Employee (post- 2013 hire date)
2013-14	11.44%	7%	6%
2014-2015	11.77	7.00	6.00
2015-2016	11.85	7.00	6.00
2016-2017	13.89	7.00	6.00
2017-2018	15.53	7.00	6.50
2018-2019	18.1	7.00	6.50
2019-2020	20.8	7.00	6.50
2020-2021	23.8	7.00	6.50

Antelope Valley College has included this information in the tentative budget section (5 - 1) and three-year budget projection section (5 - 2).

### Minimum Wage

The Fair Wage Act of 2016 was passed that will increase the minimum wage \$1 per year over the next four years starting at \$10.50 effective January 1, 2017 to \$15 per hour on January 1, 2022.

Antelope Valley Community Colleges Strategic Planning Approach Leading to the 2018-2019 Tentative Budget

After the May revision, the draft tentative budget was presented to various forums: May 17, 2018 Classified Negotiations, May 18, 2018 Faculty Negotiations, May 21, 2018 Executive Council, May 30, 2018 Budget Committee meeting and the June 6, 2018 Strategic Planning Committee meeting.

### Other Funds

The 2018-2019 Tentative Budget includes estimates for the following:

- 1. General Fund Restricted (Fund 13 & 14)
- 2. Capital Outlay Fund (Fund 41)
- 3. Revenue Bond Construction Fund (42)
- 4. Bond Interest and Redemption (Fund 21)
- 5. Palmdale Redevelopment (43)
- 6. Bookstore (Fund 51)
- 7. Cafeteria (Fund 52)
- 8. Child Development Center (Fund 33)
- 9. Student Representative Fees (Fund 72)
- 10. Other Trust Funds (Fund 74)
- 11. Financial Aid (Funds 75)

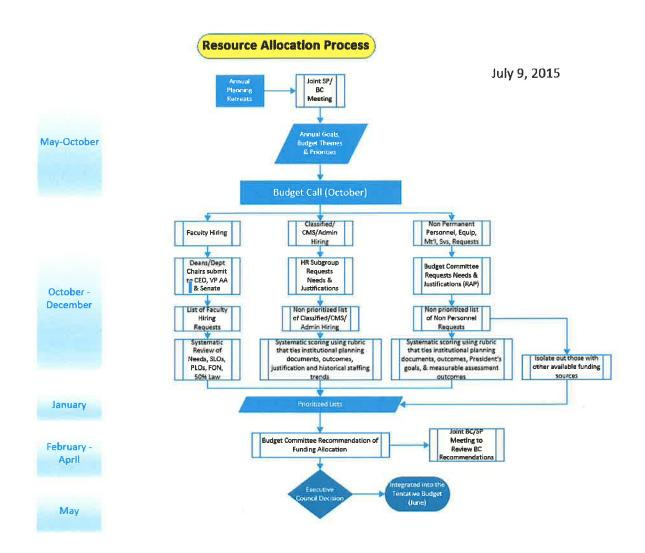
Milestone	Start	Finish
2018-2019 Budget Development Calendar as of 10/18/17	Wed 10/18/17	Fri 10/5/18
Non-Personnel College Budget Call	Wed 10/18/17	Thu 1/18/18
Budget Committee Budget Call Review	Wed 10/18/17	Wed 10/18/17
Strategic Planning Committee Budget Call Review	Wed 11/1/17	Wed 11/1/17
Budget Call Issue Date & Due Date	Mon 11/6/17	Fri 1/12/18
Budget Instructions/Training Admin Council & Dept Chairs	Tue 11/14/17	Tue 11/14/17
Personnel Prioritization	Mon 10/16/17	Tue 1/16/18
Faculty Prioritization List	Mon 10/16/17	Tue 1/16/18
CMS & Administrator Prioritation List	Mon 10/16/17	Tue 1/16/18
Classified Prioritation List	Mon 10/16/17	Tue 1/16/18
2017-2018 Audit Presentation to the Board of Trustees	Mon 1/8/18	Mon 1/8/18
Governor's 2018-2019 Budget Released	Mon 1/15/18	Mon 1/15/18
Annual Budget Committee Goal Setting and Review of Prior Year Accomplishments	Wed 11/29/17	Wed 11/29/17
Tentative Budget Development	Mon 1/15/18	Fri 6/22/18
Other Funds Budget Call Issued	Mon 2/12/18	Fri 3/16/18
Restricted/Grant Budget Call Issued	Mon 2/12/18	Fri 3/16/18
2016-2017 Recalculation Issued (R1)	Thu 2/15/18	Thu 2/15/18
2017-2018 First Principle Apportionment Issued (P1)	Thu 2/15/18	Thu 2/15/18
Business Services compiles New Resource Requests	Mon 1/15/18	Fri 1/19/18
Resource Requests sent to BC Members prior to meeting	Mon 1/22/18	Mon 1/22/18
Budget Committee Reviews Resource Requests	Wed 1/24/18	Wed 3/14/18
Budget Committee Reviews resource requests	Wed 1/24/18 Wed 1/31/18	Wed 1/31/18
Budget Committee Review -Lab Time	Wed 2/7/18	Wed 2/7/18
Budget Committee Q&A of Requestors	Wed 1/31/18	Wed 2/7/18 Wed 2/7/18
Requestors Present to BC based on Questions	Wed 2/28/18	Wed 2/7/18 Wed 2/28/18
Deadline for BC to Score Requests		Wed 2/28/18 Wed 3/14/18
AND ADDRESS AND ADDRESS AND ADDRESS AD	Wed 3/14/18	
Budget Committee reviews scoring results	Wed 3/28/18	Wed 3/28/18
Budget Committee Joint Meeting with Strategic Planning Committee	Wed 4/25/18	Wed 4/25/18
Budget Committee sends Recommendations to Exec Council	Fri 4/27/18	Fri 4/27/18
Executive Council Reviews Recommendations	Mon 4/30/18	Mon 4/30/18
Tentative Budget Development	Mon 1/15/18	Fri 4/27/18
Tentative Budget Presented to Administrative Council	Tue 5/22/18	Tue 5/22/18
Final List to Budget Committee	Wed 5/23/18	Wed 5/23/18
Tentative Budget Presented to Budget Committee	Wed 5/23/18	Wed 5/23/18
Budget sent to President's Office	Fri 6/1/18	Fri 6/1/18
Tentative Budget Presented to Strategic Planning Committee	Wed 6/6/18	Wed 6/6/18
Board of Trustees Approves Tentative Budget	Mon 6/11/18	Mon 6/11/18
Memos to Requestors issued for Resource Allocation Disposition	Fri 6/22/18	Fri 6/22/18
Governor's May Revision	Tue 5/15/18	Tue 5/15/18
2017-2018 Second Principle Apportionment Issued (P2)	Thu 5/31/18	Thu 5/31/18
State Budget Enacted	Sun 7/1/18	Sun 7/1/18
2018-2019 Advanced Apportionment Issued (AD)	Mon 7/23/18	Mon 7/23/18
2018-2019 Chancellor's Office Budget Workshop	Mon 7/30/18	Mon 7/30/18
Adopted Budget Development	Mon 8/6/18	Wed 10/3/18
2017-2018 Unaudited Actuals Available	Mon 8/6/18	Mon 8/6/18
Adopted Budget Presented to Budget Committee	Wed 8/22/18	Wed 8/22/18
Adopted Budget Presented to Administrative Council	Tue 8/28/18	Tue 8/28/18
Final Adopted Budget sent to President's Office	Fri 8/31/18	Fri 8/31/18
Adopted Budget Presented to Strategic Planning Committee	Wed 9/5/18	Wed 9/5/18
Board of Trustees Adopts the Budget	Mon 9/10/18	Mon 9/10/18
Budget Committee Review for Process Improvement	Wed 9/26/18	Wed 9/26/18
Budget Committee Joint Meeting with Strategic Planning Committee	Wed 10/3/18	Wed 10/3/18

### Linking the Strategic Plan and the Budget

The Superintendent/President has formed an advisory group to solicit input from community leaders on the current and future workforce development needs of industry. This information is then evaluated and is in the process of being incorporated into the college's Educational Master Plan (EMP). The Superintendent/President then uses this information to assist in the development of the annual Board goals. In order to properly integrate goals and outcomes with the financial planning of the District, there were three areas that required additional focus. The EMP goals were prioritized by the college's Administrative Council and reviewed in a campus wide planning retreat. There was emphasis placed on:

- Educational Master Plan #2-Increase efficient and effective use of resources (2.1-Technology, 2.2 Facilities, 2.3 Human Resources & 2.4 Business Services).
- Educational Master Plan #3-Focus on utilizing proven instructional strategies that will foster transferable intellectual skills.
- Educational Master Plan #4-Advance more students to college-level coursework (4.1-Develop and implement effective placement tools).

In order to ensure that the resource allocation process addressed the prioritized goals of the EMP, rubric scoring was modified to include a higher weight to the prioritized goals of the Educational Master Plan #2, #3 & #4. This would allow those requests that fit within the prioritized EMP goals to have a higher consideration than those that may not fit within those prioritized goals. Below are the 2018-2019 Budget Calls leading up to the prioritization lists.



Page 12

## 2018-2019 Positions Resource Allocation Process & Timeline for Faculty

The faculty prioritization process took place in late fall 2017 to allow for the hiring process to begin in January 2018. Positions were requested from Deans, after collaboration with division faculty, and then ranked by the Superintendent/President and Vice President of Academic Affairs.

		Leo	Mar	Apr	May	Jun*	Þ	Aug	Sep	ö	Nov	Dec
Board Approval						Tentative Budget			Adopted Budget			
Planning Retreats			College Advisory		Board & Exec Council		Admin Council		College Wide	College Advisory		
Resource Allocation	rtion											
2018-2019 Faculty												
									First AAAC meeting			
									9/2018:			
									ឡ	10/31/2017:		
			_						for	Faculty		
Drorace										position		
									positions	requests due		
									and	to Academic		
									instructions Affairs	Affairs		
									sent to			
									Dept Chairs			
									& Deans			
											11/3/17: AAAC	
											meeting,	
											positions voted	
											on & prioritized	
												12/14/17:
				4/25/18: Joint							d. VP	Superinten
	1/24/18:			SP & BC								dent sents
Prioritization/				meeting to							ų	out
	Reviews			review								
	liet			nrioritization							President sent	
	101			for 10 10							to	to begin
				TT-OT IOI							Superintendent hiring	hiring
											. Later	process
											meeting,	
											President &	
											Deans meet to	
											discuss list	

### 2018-2019 Faculty Prioritization

The Superintendent/President received input from Academic Senate, Department Chairs, Deans, and Executive Council on faculty prioritization.

The hiring list is:

- 1. AFAB
- 2. CFE #2
- 3. Music (Commercial)
- 4. LVN
- 5. Clothing and Textiles
- 6. Biology
- 7. Communication
- 8. Digital Media
- 9. Film & TV
- 10. Deaf Studies (Palmdale)
- 11. Theater Arts
- 12. Kinesiology
- 13. Spanish (Palmdale)
- 14. History
- 15. Spanish I

Last year, the decision was made to hire 18 full time faculty and 1 temporary faculty. The District expects to exceed the full time faculty obligation number by 17 and be above the 50% law at 52%. The final decision is to hire one tenure-track AFAB instructor, a temporary AFAB Instructor and one tenure-track communications instructor. Only those with mission critical need areas will receive consideration for hiring in 2018-2019.

Page 14

### 2018-2019 Resource Allocation Process & Timeline for Classified & Confidential, Management & Supervisory (CMS) Positions

The Human Resources Subgroup met and ranked positions using a rubric that tied to institutional planning for classified and confidential, managers and supervisors. The ranked listing went to Executive Council, who made changes based on current needs of the District.

	ner	Ð	War	Apr	May	Jun*	A	Aue	ŝ	50	Nov	Bec
Board Approval				1		Tentative Budget		-	Adopted Budget	1.5	Area and Area and Area and	
Planning Retreats			College Advisory		Board & Exec Council		Admin Council	< Col	College Wide	College Advisory		
Resource Allocation 2018-2019 Non	cation											
Faculty											12/7/17: 11/20/17: 2018 Uustificatio	12/7/17: Justificatio ns
Process											2019 Staffing Requests Due	presented to HR Subgroup
									201	10/2/17: 2018- 2019 Process		
Iraining									Pre Exe	presented to Executive Council		
Prioritization/ Scoring	1/18/18: HR Subgroup finalizes lists. 1/24/18: BC Reviews list			4/25/18: Joint SP & BC meeting to review prioritization for 18-19.		6/1/18: May revise issued. Funding allocations identified. BC meets 6/27/18 to recommend the allocation split.	Allocation split recommendation goes to Executive Council for final decision. Divisions issued allocation letters.	lit r goes uncil ed ers.				12/15/17: HR subgroup scoring due

For classified and CMS positions, the HR subgroup evaluated positions using a rubric that tied to institutional planning documents, program review, outcomes, prior year staffing and justifications.

### Positions Prioritization Rubric Fiscal Year 2018-19

Committee Member: \_\_\_\_\_

Review Date:

Division/Area of Position: \_\_\_\_\_

Requested Position title:

Scoring Area	Related Components	Scoring Rubric	Score
Area 1 2017-18 Staffing Support	Ranking based on 2017- 18 positions filled	Max 10 Points: 10 Pts: No positions funded for 2017-18 7 Pts: >0 to 1 position funded 5 Pts: >1 to 2 positions funded 3 Pts: >2 positions funded	
Area 2 Prioritization Rank	Reflects Internal Ranking	Max 10 Points: 10 Pts: Ranked 1 7 Pts: Ranked 2 4 Pts: Ranked 3	
Area 3 Position Justification Narrative	Justification providing a succinct and compelling case for the requested position. Must include supportive language from the applicable planning documents.	<ul> <li>Max 20 Points:</li> <li>20 Pts: The justification is complete and presents a compelling case for the position to be supported.</li> <li>15 Pts: The justification is mostly complete and presents a partial but not fully compelling case for the position to be supported.</li> <li>10 Pts: The justification is partially complete and provides a limited case for supporting the position.</li> <li>5 Pts: The justification is significantly incomplete and lacks any substantive support for the position.</li> </ul>	

Below is the prioritization as a result of the scoring. This was presented to Budget Committee and the Strategic Planning Committee prior to going to Executive Council.

Classified Positions Prioritization		
Position Title	Points	Rank
Instructional Assistant for Auto Body (AA)	315	1
Payroll Specialist (HR)	305	2
Clerical/Tech positions TBD (Palmdale)	300	3
Library Assistant (IERP/LS)	285	4
Sound Engineer (BS)	281	5
Lab Tech Physical Sciences (AA)	276	6
Maintenance Assistant, 0.5 FTE (FS)	270	7
Systems Administrator (ITS)	261	8
Lab Tech Ceramics (AA)	252	9
Transportation Driver (FS)	236	10
Computer Services Tech (ITS)	227	11
Custodian I (FS)	197	12

Confidential, Management, Supervisory (CMS) Positions	Prioritiz	ation
Position Title	Points	Rank
Budget Analyst (BS)	295	1
Director and Designer PAT (AA)	290	2
Stage Manager (BS)	256	3
Seasonal House Manager, 0.75 FTE (BS)	246	4

Page 17

# 2018-2019 Resource Allocation Process & Timeline for Non Staffing Requests

	Jan	Feb	Mar	Apr	Мау	Jun	/ Inf	Aug	Sep	Oct	Nov	Dec
Board Approval	Summer					Tentative Budget			Adopted Budget	et		
Planning Retreats			College Advisory		Board & Exec Council		Admin Council	0 -	College Wide	College Advisory		
Resource Allocation	ation				r		-				*	
2018-2019 Non Personnel												
Process	1/12/18: Budget Requests Due					6/28/17: BC Process improvement from 17-18. Discuss what we like, don't like and what we want to change.				10/16/17: BC met to review 18-19 resource allocation process	11/1/17: Joint SP & BC meeting to review resource allocation process for 18- 19.	
Training	1/31/18: 2/7/18: L6 Lab for BC for BC members Members	1/31/18: 2/7/18: Lab Lab for BC for BC members Members									11/14/17 & 11/16/17: Admin Council/Dept Chairs/Admin Assist Training	
Prioritization/ Scoring	1/24/18: Requests reviewed and discussed at BC Meeting		3/14/18: Scoring Due Prioritized list reviewed at 3/28/18 BC Meeting	4/25/18: Joint SP & BC meeting to review for 18-19.	5/7/18: List to be reviewed at Exec Council with Deans for alternate funding sources.	4/25/18: Joint SP & BC5/7/18: List to be reviewed at tssued. Funding tssued. Funding allocationsSP & BC meeting to reviewExec Council allocationsmeeting to reviewenvisions tidentified. BC meets alternate for 18-19.for 18-19.for tecommend the sources.	Allocation split recommendation goes to Executive Council for final decision. Divisions issued allocation letters.	litt n goes buncil ion. 'ers.				

The Budget Committee received 37 ongoing and one-time funding requests for 2018-2019. These requests were evaluated using a rubric that tied to institutional planning documents, outcomes, prioritized institutional goals, the superintendent's goals and measureable outcomes. The Budget Committee evaluated all of the requests that did not have alternative funding sources. The areas include the following:

Institutional Effectiveness, Research & Planning/Library Services

•Public Information Officer/Marketing

Business & Auxiliary Services

•Facilities Services

•Information Technology Services/IMC

•Rhetoric & Literacy Division

•Health & Safety Sciences Division

•Career Technical Education Division

•Math, Science & Engineering Division

•Arts & Humanities Division

Social & Behavioral Sciences Division

Palmdale/Extended Learning Division

•Risk Management

•Student Life & Development Division

•Enrollment Services Division

•Counseling & Matriculation Division

•Office of Student Services

•Office of Human Resources/Payroll

•Office of Academic Affairs

•Office of the President

•Bachelor's Degree Program

The Budget Committee requested resource allocations proposals for academic requests and operational requests scored using the following rubrics.

	A	cademic/Non-Operational Request	
		Fiscal Year <u>2018-2019</u>	
Scoring Area	Related	Scoring	Score
	- Program Review(PR)/ Annual Program Assessment (APA) - Action Plan	<b>Max 30 Points:</b> <b>0 points:</b> No demonstrated need supported by PR/APA	
l: Planning Documents	- Educational Master Plan/ 3- Year Strategic		
Documents	- Facilities Master Plan	15 points: Demonstrates need from Program by PR/APA	
II. Alignment with II. Alignment with Goals	<b>30 points:</b> Demonstrates need from PR/APA and linked to Outcomes		
		Maz 29 Points: Sum the points for all institutional goals that the request supports	
		<b>5 points:</b> Goal #1: Commitment to strengthen Institutional Effectiveness measures and practices	
Annual Institutional	- Goals of the Educational Master Plan	<b>7 points:</b> Goal #2: Increase efficient and effective use of all resources (2.1 Technology, 2.2-Facilities, 2.3-Human Resources & 2.4-Business Services) <b>7 points:</b> Goal #3: Focus on utilizing proven instructional strategies that will foster transferable intellectual skills <b>7 points:</b> Goal #4: Advance more students to college-level coursework (4.1- Develop and implement effective placement tools)	
		<b>3 points:</b> Goal #5: Align instructional programs to the skills identified by the labor market	
III. Alignment with President's Goals	Max 21 Points: - <u>0 points</u> if it does not support any of the goals - <u>11 points</u> if it supports some of the goals - <u>21 points</u> if it supports most of the goals - <u>21 points</u> if it supports most of the goals - Increase internal awareness of college programs, events and activities - Develop programs and events that will attract community involvement on - Increase community awareness of the services, programs and training - Promote AVC2CSU, K-12 Alignment, Bachelor's Degree Program Growth to the community through direct contact or media presentation		
nii, Alignment with President's Goals	President's Goals	Develop Guided Pathways pilot programs	
		<ul> <li>Develop 5-year Enrollment Management Plan focusing on student</li> <li>Provide class scheduling that focuses on student need</li> </ul>	
		<ul> <li>Explore and present change to Academic Calendar to meet changing student need</li> <li>Continue process study with consultants to improve business work flow</li> </ul>	
		to reduce redundancy and improve efficiency <ul> <li>Increase constituent participation in governance and committees</li> </ul>	
IV. Measurable		Maz 20 Points:	
Assessment Outcomes	- Outcomes Assessment	<b>0 points:</b> No outcomes	
(SLO/PLO/ILO/OO, etc)		10 points: Documented Measurable Outcome 20 points: Documented Measurable Outcome tied to SLO/PLO/ILO/OO	

		Operational Request Ficeal Year 2018-2019	
			-
Scoring Area	Related	Scoring Rubric	Scor
	- Program Review(PR)/ Annual Program Assessment (APA)	<u>Max 30 Points:</u>	
l: Planning Decuments	- Action Plan - Educational Master Plan/ 3- Year Strategic	<b><u>0 points</u></b> . No demonstrated need supported by PR/APA	
Documents	- Facilities Master Plan - Technology Plan - Human Resources	<b>15 points:</b> Demonstrates need from Program by PR/APA	
	- Other planning documents	Fiscal Year 2018-2019         od       Scoring Rubric       S         iew(PR)/ n       Max 30 Points:       S         APA)       9 points: No demonstrated need supported by PR/APA         Master trategic ster Plan       15 points: Demonstrates need from Program by PR/APA         Plan       30 points: Demonstrates need from PR/APA and linked to Outcomes         9       30 points: Demonstrates need from PR/APA and linked to Outcomes         9       Baints: Maintaining Health/Safety         6 points: Ensuring Compliance       4 points: Enhancing Operational Support         9       Spoints: Enhancing Community Partnerships         4 points: Enhancing Technology Support       Max 21 Points:         9       Max 21 Points:         9       Spoints: Fit supports some of the goals         9       11 points if it supports most of the goals         9       11 points if it supports most of the goals         9       11 points if it supports most of the goals         9       11 points if it supports most of the goals         9       11 points if it supports most of the goals         9       11 points if it supports most of the goals         9       11 points if it supports most of the goals         9       11 points if it supports most of the goals         9	
II. Alianment with		6 points: Maintaining Health/Safety	
Annual Operational? Institutional Goals	- Operational/		
	Institutional Goals		
III. Alignment with			
		and training opportunities the college offers	
	President's Goals	media presentation	
		Provide class scheduling that focuses on student need	
		changing student need	
		work flow to reduce redundancy and improve efficiency Increase constituent participation in governance and	
IV. Measurable			
Assessment	Outcomer		
Outcomes	<ul> <li>Outcomes</li> <li>Assessment</li> </ul>		
(SLO/PLO/ILO/OO,	maagaaliieii(		
etc)		SLO/PLO/ILO/OO	

The following is the result of the prioritization process for non staffing requests.

Dept/Division	Priority	Description	Amount	Funded	Source	Score
Facilities Services	3	10 PASSENGER VANS	100,000			1016
Facilities Services	2	25 PASSENGER BUS REPLACEMENT	100,000			955
Business	3	Replenishment of \$ 17,000.00 expended for an emergency facility repair.	17,000			911
Information Technology Services / IMC	1	Self-Service Captioning Tool for Faculty	25,000			828
IERP / Library Services	6	Redesign and improvement of second floor spaces for students	100,000			764
Business	1	Digital Signature Capability	25,000			626
Business	2	Asset Management and Tracking System	30,000			562
Business	4	Electric Reach Truck	37,500			496

2018-2019 One-Time Resource Allocation Prioritization

### 2018-2019 On-Going Resource Allocation Prioritization

Dept/Division	Priority	Description	Amount	Funded	Source	Score
Facilities Services	1	PALMDALE LOCATIONS BUDGET AUGMENTATION	25,000			1070
IERP / Library Services	3	Annual Maintenance for Tableau	4,000			1044
Arts & Humanities	1	Ongoing Increase to Annual budget for Equipment Repair & Maintenance	2,551			1007
Facilities Services	4	PARKING LOT REPAIRS	120,000			978
Facilities Services	5	FACILITIES ALTERATIONS & IMPROVEMENTS	30,000			966
Risk Management	1	Non-Capitalized Equipment- Ergonomic & Reasonable Accommodation Equipment	3,000			965
IERP / Library Services	1	SirsiDynix Horizon-Funding for: Software Licenses	40,000			941
IERP / Library Services	4	Community College Survey of Student Engagement(CCSSE) & SENSE or similar instr. for spring/fall 2019	20,000			938
IERP / Library Services	2	SirsiDynix Horizon-Funding for: Annual Subscriptions	9,000			935
Student Life & Services	5	Increase funding to ensure a safe and enjoyable commencement ceremony.	30,000			901
Mathematics, Science, & Engineering	1	Increase current allocation for the renewal of instructional software.	2,000			871
IERP / Library Services	5	Collection development of books and other reference printed materials for Lancaster and Palmdale	200,000			863
Bachelor's Degree Program	1	To establish a yearly supply budget for the BS Degree program	15,000			855
Career Technical Education	1	Agumentation of Supply Budget	60,000			851

2018-2019 On-Going Resource Allocation PriorItization

Dept/Division	Priority	Description	Amount	Funded	Source	Score
Mathematics, Science, & Engineering	2	Renewal of ArcView software for GIS.	4,200			838
Information Technology Services / IMC	1	Self-Service Captioning Tool for Faculty	25,000			828
Student Life & Services	1	First Year Experience (FYE) Programming & suuport services due to the ending of the grant.	270,000			827
Social & Behavioral Sciences	1	Increase budget for professional development	3,000			803
Information Technology Services / IMC	2	Augmentation to software budet for enhanced antivirus/malware suite	45,000			787
Student Life & Services	6	Growth for the Study Abroad program	2,000			787
Student Life & Services	4	Recreate the student worker pool for various events to efficiently use employees, students, & resour	15,000			779
Student Life & Services	2	Provide services to and grow the International Student Program.	5,000			773
Information Technology Services / IMC	3	Increase of Student Support Funding for Open Labs	18,000			745
Arts & Humanities	3	Ongoing Budget for Equipment Repair and Maint.	5,000			744
Student Life & Services	3	Support growth in Outreach	8,000			726
Arts & Humanities	2	Ongoing Annual budget for Instructional Materials & Supplies (Books &Videos)	2,000			699
Information Technology Services / IMC	4	Additional Student Funding to Establish Walk-in Help Desk	18,000			69

### 2018-2019 On-Going Resource Allocation Prioritization

Dept/Division	Priority	Description	Amount	Funded	Source	Score
Information Technology Services / IMC	5	Replacement of Help Desk / Self Service Systems	20,000			682
Student Life & Services	7	Successful completion of 3 WorkKeys assessments that documents essential work skills.	10,000			652

Funds have been allocated in accordance with the Exhibit A. There is \$250K set aside for ongoing requests, \$250K set aside for one-time requests that are \$7,500 and above and \$200K set aside for requests below \$7,500 to be allocated by the supervising executive council member. Each executive council member, with the exception of the foundation, will be allotted \$25K.

<sup>1</sup> Community College League of California Budget Advocacy Website: <u>https://www.ccleague.org/advocacy/MayRevise18</u>, May 11, 2018

### **SECTION 2**

### ANTELOPE VALLEY COLLEGE BUDGET SUMMARY

2017-2018	2017-2018 Estimated Actuals									
Fund	Иате	Beginning Balance	Revenue	Expenditures	Ending Balance	Committed/ Assigned Reserves	Surplus/Deficit	Unrestricted Balance	Reserve	% of overall budget
	General Fund									
10	Unrestricted	15,653,217	66,330,305	71,842,731	10,140,791	(400,073)	(5,512,426)	9,740,718	13.6%	42.88%
13 & 14	Restricted	3,779,803	16,652,192	15,547,406	4,884,589	0	1,104,786			9.28%
21	Bond Interest & Redemption	15,407,577	13,137,153	13,079,237	15,465,493		57,916			7.81%
41	Capital Outlay Fund	4,218,768	2,551,779	2,411,966	4,358,581		139,813			1.44%
42	Revenue Bond Construction	132,817,085	1,852,503	28,148,036	106,521,552		(26,295,533)			16.80%
51	College Store	922,675	798,865	1,009,521	712,019		(210,656)			0.60%
52	Cafeteria	(88,365)	471,315	382,950	(0)		88,365			0.23%
33	Child Development Center	-	743,149	743,150	(0)		(2)			0.44%
72	Student Rep	298,341	37,849	51,000	285,190		(13,151)			0.03%
74	Financial Aid	860,683	33,645,391	34,072,401	433,673		(427,010)			20.34%
75	Scholarships & Loan	52,266	251,200	251,000	52,466		200			0.15%
Antelope	Antelope Valley College Budget		136,471,701	167,539,398			(31,067,698)			100.00%

2018-2019	2018-2019 Tentative Budget									
Fund	Name	Beginning Balance	Revenue	Expenditures	Ending Balance	Committed/ Assigned Reserves	Surplus/Deficit	Unrestricted Balance	Reserve	% of overall budget
	General Fund									
10	Unrestricted	10,140,791	73,930,508	73,267,490	10,803,809	(500,000)	663,018	10,303,809	14.1%	42.11%
13 & 14	Restricted	4,884,589	15,505,583	16,862,602	3,527,570		(1,357,019)			9.69%
21	Bond Interest & Redemption	15,465,493	12,480,295	12,425,275	15,520,513		55,020			7.14%
41	Capital Outlay Fund	4,358,581	3,512,851	5,724,772	2,146,660		(2,211,921)			3.29%
42	Revenue Bond Construction 106,521,552	106,521,552	1,459,304	29,450,505	78,530,351		(27,991,201)			16.93%
51	College Store	712,019	871,476	845,748	737,747		25,727			0.49%
52	Cafeteria	(0)	0	0	0		0			0.00%
33	Child Development Center	0	757,114	757,113	0		0			0.44%
72	Student Rep	285,190	37,849	50,000	273,039		(12,151)			0.03%
74	Financial Aid	433,673	33,913,570	34,347,243	0		(433,673)			19.74%
75	Scholarships & Loan	52,466	262,520	263,550	51,436		(1,030)			0.15%
Antelope V	ntelope Valley College Budget		142,731,069	173,994,298			(31,263,229)			100.00%

### 2018-2019 Antelope Valley College Tentative Budget

Section 2

### **SECTION 3**

### BUDGET SUMMARY GENERAL FUND

### ANTELOPE VALLEY COLLEGE

### 2018-2019 TENTATIVE BUDGET SUMMARY-GENERAL FUND SUMMARY RESTRICTED AND UNRESTRICTED

		2017-2018	2018-2019
		Estimated	Tentative
		Actuals	Budget
BEGINNING FUND	BALANCE	19,433,020	15,025,380
REVENUE			
8100-8200	Federal	1,854,509	1,800,854
8600-8700	State	70,192,631	76,739,817
8800	Local	10,935,357	10,895,420
Total Revenue		82,982,497	89,436,091
REVENUE PLUS B	EGINNING FUND BALANCE	102,415,517	104,461,471
EXPENDITURES	2		
1100-1400	Academic Salaries	34,112,557	34,595,496
2100-2400	Classified Salaries	17,451,218	18,776,931
3100-3800	Benefits	16,504,934	17,235,288
4100-4700	Supplies	3,561,864	3,842,603
5100-5800	Other Operating Costs	11,201,098	10,931,798
6100-6700	Capital Expenditures	2,919,155	2,022,848
Total Expenditures	<u>B</u>	85,750,826	87,404,964
7100-7600	Other Outgo	1,639,312	2,725,128
Total Expenditures	s & Other Outgo	87,390,138	90,130,092
Ending Fund Balan	ce	15,025,380	14,331,379
Surplus/Deficit		(4,407,640)	(694,000)

### **SECTION 4**

### BUDGET DETAIL GENERAL FUND

### ANTELOPE VALLEY COLLEGE

### 2018-2019 TENTATIVE BUDGET SUMMARY-GENERAL FUND DETAIL RESTRICTED AND UNRESTRICTED

		2017-2018 Estimated Actuals	2018-2019 Tentative Budget
REVENUE			
FEDERAL RE	-VENUE		
8121	Federal College Work Study	365,507	347,232
8140	Tanf - Federal (50%)	87,257	82,894
8159	PELL Admin. Allowance	41,010	38,960
8160	Veteran's Education	3,114	3,114
8170	Vocation Technical Education	537,513	510,637
8171	Career Tech	41,592	39,512
8201	Title V First Year Experience	514,982	514,982
8203	Trio Grant	255,011	255,000
8290	Misc Federal Income	8,523	8,523
		4 954 500	4 000 05/
TOTAL FEDE	RAL REVENUE	1,854,509	1,800,854
STATE REVE		11	
8600	State Revenues	04.000	00.500
8602	Hunger Free Campus	24,809	23,569
8603	Clery Act	22,308	21,193
8610	General Apportionments	44,385,908	52,536,111
8611	Basic Skills	610,818	580,277
8612	California Apprenticeship Initiative Grant	500,000	
8615	Enrollment Fee Financial Asst.	201,751	191,663
8616	BFAP Administration	594,602	564,872
8622	Veterans Resource Center	52,365	49,747
8623	Guided Pathways	445,256	534,308
8624	EOPS	931,102	884,547
8625	CARE	280,909	266,864
8626	Disabled Student Progr Svcs	808,503	768,078
8627	CalWorks	1,038,831	986,889
8628	Student Success & Support (SSSP) Credit	2,750,000	2,612,500
8628	SSSP Non Credit	28,232	26,820
8630	Education Protection Account (EPA)	8,983,536	8,983,536
8631	DPSS CalWorks	199,489	199,489
8632	Strong Workforce Development 60% District Share	1,167,712	1,109,326
8632	Strong Workforce Development 40% Region Share	665,283	632,019
8635	Nursing Enrollment Grant (Object will change to EPA)	112,500	106,875
8636	AB86 Adult Education	154,000	146,300
8638	Student Equity	1,994,860	1,895,117
8639	Baccalaureate Degree Program	22,000	25,000
8640	Tanf - State (50%)	87,257	82,894
8644	Quality Improvement Grant	4,000	3,800
8649	Air Quality Management District	80,000	80,000
8655	Instructional Block Grant	358,807	358,807
8657	Staff Diversity	50,000	6,500
8663	Foster Parent Training Program	102,513	108,964
8682	State Lottery Proceeds-Prop 20	460,963	460,963
8670	State Tax Subventions	39,463	39,463
8681	State Lottery Proceeds - Reg	1,711,855	1,711,855
8685	Mandated Cost Reimbursement	331,528	300,000
8686	One Time Funding (estimated 1x realloc)	750,000	200,000
8691	Adjunct Faculty Parity	241,471	241,471
	Adjunct Faculty Parity Adjunct Office Hours	241,471	
8692 8693	Adjunct Omice Hours Adjunct Health Costs	0	(
TOTAL STAT	EREVENUE	70,192,631	76,739,817

#### 2018-2019 TENTATIVE BUDGET SUMMARY-GENERAL FUND DETAIL RESTRICTED AND UNRESTRICTED

		2017-2018 Estimated	2018-2019 Tentative
		Actuals	Budget
8811	Tax Allocation, Secured Roll	5,804,800	5,804,800
8812	Tax Allocation, Supp. Roll	124,892	124,892
8813	Tax Allocation, Unsecured Roll	266,513	266,513
8816	Prior Years Taxes	364,579	364,579
8817	Eraf	0	0
8833/8836	Instr Contracts, Yosemite Ccd & CCE	10,000	10,000
8851	CSUB Facilities Rental	10,000	10,000
8860	Interest and Investment Income	134,443	123,408
8868	Bachelor's Degree Pilot Program Tuition	0	0
8871	Community Service Classes	103,985	103,985
8872	LACOE Training	28,902	0
8874	Enrollment	2,435,743	2,435,743
8876	Student Health Services	525,000	525,000
8877	Instructional/Lab Fees	53,652	53,652
8879	Transcript Charges	7,500	7,500
8880	Nonresident Tuition	470,000	470,000
8881	Parking Services-Public Transp	300,000	300,000
8882	Proctoring Services	0	0
8887	Audit Refunds/Challenges	10,000	10,000
8889	Library Book Fines	5,348	5,348
8890	Other Local Revenues	200,000	200,000
8893	Other Local Revenue Contracts	40,000	40,000
8894	Royalty Revenue	0	0
8898	Events Local Revenue	40,000	40,000
TOTAL LOCA		10,935,357	10,895,420
GRAND TOTA	LREVENUE	82,982,497	89,436,091

#### 2018-2019 TENTATIVE BUDGET SUMMARY-GENERAL FUND DETAIL RESTRICTED AND UNRESTRICTED

		2017-2018	2018-2019
		Estimated	Tentative
		Actuals	Budget
EXPENDITURES			
1000	ACADEMIC SALARIES		
1100	Instructor Salaries	14,087,560	14,231,397
1210/20/30	Educational Administrators	2,450,993	2,478,830
12/40/50/55	Counselor, Librarians & Coordinators	2,708,358	2,751,707
1300	Adjunct, Teaching	13,059,054	13,302,727
1400	Other, Non-teaching	1,806,592	1,830,834
	TOTAL ACADEMIC SALARIES	34,112,557	34,595,496
2000	CLASSIFIED SALARIES		
2100	Regular, Non-Instr.	11,054,325	11,197,561
2150/80	CMS & Classified Administrators	3,621,227	3,690,246
2200	Regular, Instr. Aides	1,080,287	1,091,857
2300	Hourly, Non-Instr.	1,498,403	2,572,977
2400	Hrly, Instr. Aides	196,976	224,288
	TOTAL CLASSIFIED SALARIES	17,451,218	18,776,931
3000	EMPLOYEE BENEFITS		
3100	State Teachers Ret.	3,879,064	4,409,881
3200	PERS	2,728,986	3,118,503
3300	OASDI	1,835,162	1,854,308
3400	Health & Welfare	7,106,704	6,882,444
3500	Unemployment Ins.	59,226	68,545
3600	Workers' Comp.	895,790	901,607
3800	Alternative Retirement Plan	0	0
	TOTAL EMPLOYEE BENEFITS	16,504,934	17,235,288
4000	SUPPLIES		
4100	Textbooks	0	30,000
4200	Books & Other Reference Mat'l	0	0
4300	Instructional Materials & Supplies	1,507,827	1,777,472
4400	Software	6,184	2,723
4500	Non-Instructional Supplies/Equip	2,012,180	1,996,735
4600	Transportation Supplies	35,673	35,673
4700	Food Supplies	0	C
		0	0
	TOTAL SUPPLIES	3,561,864	3,842,603

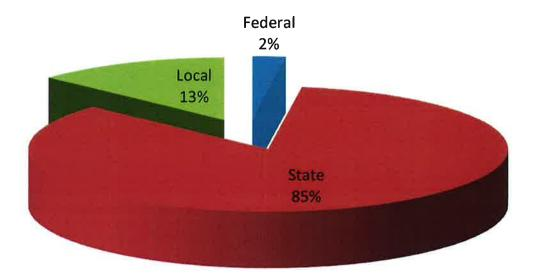
#### 2018-2019 TENTATIVE BUDGET SUMMARY-GENERAL FUND DETAIL RESTRICTED AND UNRESTRICTED

EXPENDITU	IDES	2017-2018 Estimated Actuals	2018-2019 Tentative Budget
5000	OTHER OPERATING EXP		
5100	Consultants	2,583,650	1,889,996
5200	Conferences & Travel	1,023,032	1,024,195
5300	Dues & Memberships	1,384,963	1,306,174
5400	Insurance	604,949	604,949
5500	Utilities	1,540,728	1,654,037
5600	Rentals & Repairs	1,117,440	972,462
5700	Legal, Audit, Elections	539,669	995,197
5800	Other Services, Misc.	2,406,668	2,484,788
5900	Other Support	0	C
	TOTAL OTHER OPER EXP	11,201,098	10,931,798
6000	CAPITAL OUTLAY		
6100	Site Improvement	0	C
6200	Building & Improvements	217,286	1,165,890
6300	Library Books	251,605	178,915
6400	Equipment	2,450,264	678,043
6500	Replacement Equipment	0	C
	TOTAL CAPITAL OUTLAY	2,919,155	2,022,848
7000	OTHER OUTGO		
7000	Other Outgo	0	C
7100	Debt Retirement	0	C
7310	Interfund Transfers Out	543,652	541,956
7400	Other Transfers	210,537	280,803
7500	Student Grants & Payments	212,972	251,361
7600	Payments for Students	672,151	477,760
7900	Reserve for Expenditures	0	1,173,248
	TOTAL OTHER OUTGO	1,639,312	2,725,128
GRAND TO		87,390,138	90,130,092

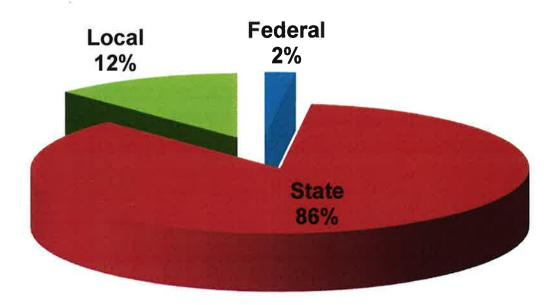
Surplus/Deficit

(4,407,640) (694,000)

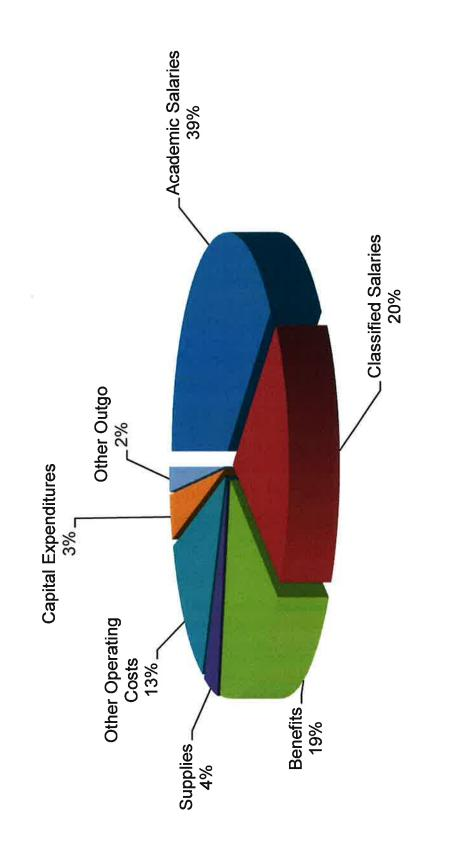
## ANTELOPE VALLEY COLLEGE GENERAL FUND REVENUE ESTIMATED ACTUALS 2017-2018

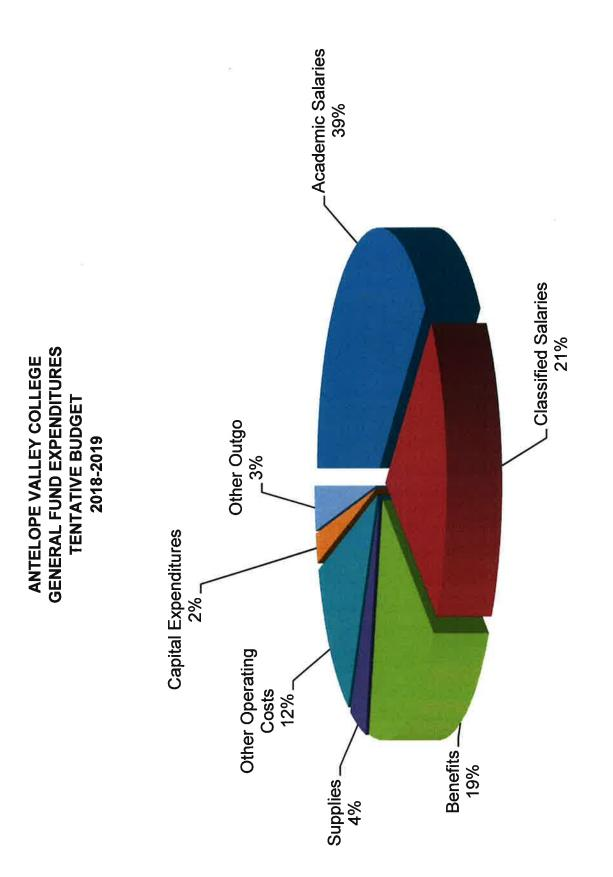


## ANTELOPE VALLEY COLLEGE GENERAL FUND REVENUE TENTATIVE BUDGET 2018-2019



ANTELOPE VALLEY COLLEGE GENERAL FUND EXPENDITURES ESTIMATED ACTUALS 2017-2018





# BUDGET SUMMARY GENERAL FUND-UNRESTRICTED

## ANTELOPE VALLEY COLLEGE 2018-2019 TENTATIVE BUDGET SUMMARY-GENERAL FUND UNRESTRICTED SUMMARY

BEGINNING FUN REVENUE	ID BALANCE	15,653,217	10 1 10 701
REVENIIE			10,140,791
8100-8200	Federal	11,637	11,637
8600-8700	State	56,112,233	63,712,436
8800	Local	10,206,435	10,206,435
Total Revenue		66,330,305	73,930,508
REVENUE PLUS	BEGINNING FUND BALANCE	81,983,522	84,071,299
EXPENDITURES			
1100-1400	Academic Salaries	31,595,118	31,772,552
2100-2400	Classified Salaries	14,235,479	14,514,483
3100-3800	Employee Benefits	14,574,612	15,248,994
4100-4700	Supplies	1,435,256	1,409,004
5100-5800	Other Operating Costs	8,197,042	8,502,708
6100-6700	Capital Expenditures	1,064,391	628,915
Total Expenditur	res	71,101,897	72,076,656
7100-7600	Other Outgo	740,834	1,190,834
Total Expenditur	<u>es &amp; Other Outgo</u>	71,842,731	73,267,490
Reserves			
	ngency (Mid-Year Cuts)	0	0
		40 4 40 704	40.000.000
Ending Fund Bala	ince	10,140,791	10,803,809
Surplus/(Deficit)		(5,512,426)	663,018
One Time Commi		0	0
-	al position reserve & president's conting.	(400,073)	(500,000)
Unassigned End	ing Fund Balance	9,740,718	10,303,809
Unassigned Re	serve %	13.6%	14.1%
– Revenue Assumptio			
Assumes no growth			
-	OLA in revenue only		

Assumes partial stability restored in 2018-2019

## Expenditure Assumptions:

See Exhibit A: Budget Changes

#### ANTELOPE VALLEY COLLEGE <u>TENTATIVE BUDGET SUMMARY-GENERAL FUND</u> 3 YEAR UNRESTRICTED BUDGET PROJECTION

		2018-2019 with 2.71% COLA	2019-2020 without DoF COLA	2019-2020 with DoF COLA Estimate of 2.57%	2020-2021 without DoF COLA	2020-2021 with DoF COLA Estimate of 2.67%
BEGINNING FU	ND BALANCE	10,140,791	10,803,809	10,557,566	10,557,566	12,371,501
REVENUE						
8100-8200	Federal	11,637	11,637	11,637	11,637	11,637
8600-8700	State	63,712,436	63,512,436	65,322,616		67,244,967
8800	Local	10,206,435	10,206,435	10,206,435		10,206,435
<u>Total Revenue</u>		73,930,508	73,730,508	75,540,688	73,730,508	77,463,039
REVENUE PLU	S BEGINNING FUND BALANCE	84,071,299	84,534,318	86,098,253	84,288,074	89,834,540
EXPENDITURE	S					
1100-1400	Academic Salaries	31,772,552	32,090,277	32,090,277	32,411,180	32,411,180
2100-2400	Classified Salaries	14,514,483	14,761,730	14,761,730		15,021,832
3100-3800	Employee Benefits	15,248,994	16,148,284	16,148,284		16,911,273
4100-4700	Supplies	1,409,004	1,409,004	1,409,004	1,409,004	1,409,004
5100-5800	Other Operating Costs	8,252,708	7,947,708	7,947,708		8,615,208
6100-6700	Capital Expenditures	628,915	628,915	628,915		628,915
Total Expenditur	es	71,826,656	72,985,918	72,985,918	74,997,412	74,997,412
7100-7600	Other Outgo	1,190,834	740,834	740,834	740,834	740,834
Total Expenditu	ures & Other Outgo	73,017,490	73,726,752	73,726,752	75,738,246	75,738,246
Ending Fund Ba	lance	10,803,809	10,557,566	12,371,501	8,549,828	14,096,295
Surplus/(Deficit)		913,018	3,756	1,813,936	(2,007,737)	1,724,794
One Time Comn		0	0	1,010,000	0	0
	for Categorical Salaries + Benes	(500,000)	(500,000)	(500,000)	(500,000)	(500,000)
	ding Fund Balance	10,303,809	10,057,566	11,871,501	8,049,828	13,596,295
Reserve %		14.1%	13.6%	16.1%	10.6%	18.0%

# BUDGET DETAIL GENERAL FUND-UNRESTRICTED

#### ANTELOPE VALLEY COLLEGE <u>2018-2019 TENTATIVE BUDGET SUMMARY-GENERAL FUND</u> UNRESTRICTED DETAIL

÷

		2017-2018 Estimated Actuals	2017-2018 Adopted Budget + Board Approved Changes	Budget Changes	2018-2019 Tentative Budget
UNASSIGNED	BEGINNING FUND BALANCE	15,653,217	15,653,217		10,140,791
REVENUE					
FEDERAL RE	VENILE				
8160	Veteran's Education	3.114	3,114	0	3,114
8290	Misc Federal Income	8,523	8,523	0	8,523
		44.007	44.007		44.027
TOTAL FEDE		11,637	11,637	0	11,637
STATE REVE		0			0
8600	State Revenues	0	0		
8610	General Apportionments	44,385,908	43,996,455	0	52,536,111
8630	Education Protection Account (EPA)	8,983,536	8,983,536	0	8,983,536
8686	One Time Funding (estimated 1x realloc)	750,000	750,000	0	200,000
3670	State Tax Subventions	39,463	39,463	0	39,463
3681	State Lottery Proceeds - Reg	1,711,855	1,711,855	0	1,711,855
3691	Adjunct Faculty Parity	241,471	240,104	0	241,471
8692	Adjunct Office Hours	0	0	0	Ó
8693	Adjunct Health Costs	0	0	0	0
5050	Adjunct risulti obsis	Ů			
TOTAL STAT	E REVENUE	56,112,233	55,721,413	0	63,712,436
LOCAL REVE	NUE	[			1
8811	Tax Allocation, Secured Roll	5,804,800	5,802,988	0	5,804,800
8812	Tax Allocation, Supp. Roll	124.892	151,236	0	124,892
8813	Tax Allocation, Unsecured Roll	266,513	250,487	0	266,513
8816	Prior Years Taxes	364,579	46,149	0	364.579
8817	Eraf	0	0	0	0
	CSUB Facilities Rental	10,000	10,000	0	10,000
8851			73,408	0	73,408
8860	Interest and Investment Income	73,408			
8868	Bachelor's Degree Pilot Program Tuition	0	0	0	0
8872	Community Service Classes	0	0	0	0
8874	Enrollment	2,435,743	2,435,743	0	2,435,743
3877	Instructional/Lab Fees	53,652	53,652	0	53,652
8879	Transcript Charges	7,500	7,500	0	7,500
3880	Nonresident Tuition	470,000	358,730	0	470,000
3881	Parking Services-Public Transp	300,000	300,000	0	300,000
3887	Audit Refunds/Challenges	10,000	14,464	0	10,000
3889	Library Book Fines	5,348	5,348	0	5,348
8890	Other Local Revenues	200,000	400,000	0	200,000
8893	Other Local Revenue Contracts	40,000	40,000	0	40,000
8894	Royalty Revenue	0	0	0	0
8896	Cash In Bank	0	0	0	0
3898	Events Local Revenue	40,000	40,000	0	40,000
3981	Interfund Xfers - In	0	0	0	0
	LREVENUE	10,206,435	9,989,705	0	10,206,435
TOTAL LOCA					1
TOTAL LOCA		66,330,305	65,722,755	0	73,930,508

#### ANTELOPE VALLEY COLLEGE 2018-2019 TENTATIVE BUDGET SUMMARY-GENERAL FUND UNRESTRICTED DETAIL

		2017-2018 Estimated Actuals	2017-2018 Adopted Budget + Board Approved Changes	Budget Changes	2018-2019 Tentative Budget
EXPENDITURES	8		Changes		
1000	ACADEMIC SALARIES				
1100	Instructor Salaries	13.890.131	13,877,707	138,901	14,029,032
1210/20/30	Educational Administrators	2,229,217	2,173,935	22,292	2,251,509
12/40/50/55	Counselor, Librarians & Coordinators	1,624,026	1,459,386	16,240	1,640,266
1300	Adjunct, Teaching	13,014,829	12,391,638	0	13,014,829
1400	Other, Non-teaching	836,915	1,276,518	0	836,915
	TOTAL ACADEMIC SALARIES	31,595,118	31,179,184	177,434	31,772,552
2000	CLASSIFIED SALARIES				
2100	Regular, Non-Instr.	8,768,472	9,083,896	86,091	8,854,563
2150/80	CMS & Classified Administrators	3,262,240	2,862,386	32,622	3,294,862
2200	Regular, Instr. Aides	1,029,115	1,000,580	10,291	1,039,406
2300	Hourly, Non-Instr.	1,003,586	1,272,319	150,000	1,153,586
2400	Hrly, Instr. Aides	172,065	159,863	0	172,065
	TOTAL CLASSIFIED SALARIES	14,235,479	14,379,044	279,004	14,514,483
3000	EMPLOYEE BENEFITS				
3100	State Teachers Ret.	3,635,487	3,635,487	524,727	4,160,214
3200	PERS	2,294,893	2,344,717	378,665	2,673,558
3300	OASDI	1,571,882	1,617,609	12,564	1,584,446
3400	Health & Welfare	6,237,119	6,324,884	(246,000)	5,991,119
3500	Unemployment Ins.	56,634	49,174	1,540	58,174
3600	Workers' Comp.	778,596	748,690	2,886	781,483
3800	Alternative Retirement Plan	- 0	0	0	0
	TOTAL EMPLOYEE BENEFITS	14,574,612	14,720,561	674,382	15,248,994
4000	SUPPLIES				
4100	Textbooks	0	0	0	0
4200	Books & Other Reference Mat'l	0	0	0	0
4300	Instructional Materials & Supplies	249,732	275,437	(3,000)	272,437
4400	Software	2,923	2,723	0	2,723
4500	Non-Instructional Supplies/Equip	1,146,928	1,123,246	(25,075)	1,098,171
4600 4700	Transportation Supplies Food Supplies	35,673	35,673 0	0	35,673
	TOTAL SUPPLIES	1,435,256	1,437,079	(28,075)	1.409.004
		1,100,200	1,101,010	(10)0101	.,
5000		E40.050	576 696	0	576,686
5100	Consultants	549,358	576,686 368,972	0 2.000	370,972
5200 · 5300	Conferences & Travel Dues & Memberships	399,202 1,153,945	973,118	2,000	973,118
5400		604,949	603,279	0	604,949
5500	Insurance Utilities	1,514,005	1,638,154	114,780	1,628,785
5600	Rentals & Repairs	1,085,135	930,623	1,200	931,823
5700	Legal, Audit, Elections	529,197	635,197	400,000	995,197
5800	Other Services, Misc.	2,361,251	2,323,165	98,013	2,421,178
5900	Other Support	0	0	0	0
	TOTAL OTHER OPER EXP	8,197,042	8,049,194	615,994	8,502,708
6000	CAPITAL OUTLAY				
6100	Site Improvement	0	25,000	0	0
6200	Building & Improvements	47,456	103,902	(47,456)	0
6300	Library Books	178,915	178,915	0	178,915
6400	Equipment	838,020	676,466	(388,019)	450,000
6500	Equipment Replacement	0	62,000	0	0
	TOTAL CAPITAL OUTLAY	1,064,391	1,046,283	(435,476)	628,915

#### ANTELOPE VALLEY COLLEGE 2018-2019 TENTATIVE BUDGET SUMMARY-GENERAL FUND UNRESTRICTED DETAIL

		2017-2018 Estimated Actuals	2017-2018 Adopted Budget + Board Approved Changes	Budget Changes	2018-2019 Tentative Budget
EXPENDITURES					
7000	OTHER OUTGO				
7000	Other Outgo	0	0	0	0
7100	Debt Retirement	0	0	0	0
7310	Interfund Transfers Out	541,956	541,956	0	541,956
7400	Other Transfers	198,878	198,878	0	198,878
7500	Student Grants & Payments	0	0	0	0
7600	Payments for Students	0	0	0	0
7900	Reserve for Expenditures	0	154,740	450,000	450,000
	TOTAL OTHER OUTGO	740,834	895,574	450,000	1,190,834
GRAND TOTAL EX	PENDITURES	71,842,731	71,706,919	1,733,263	73,267,490

10,803,809

663,018

(500,000)

10,303,809

14.1%

84%

52%

Total Ending Fund Balance	10,140,791	9,669,053	
Surplus/(Deficit) One Time Committed Funds	(5,512,426)	(5,984,164)	
Assigned Aside for Categorical Salaries + Benes President's Emergency Contingency Reserve	(400,073)	(400,073)	
Unassigned Ending Fund Balance	9,740,718	9,268,980	
Unassigned Reserve %	13.6%	12.9%	
Salary & Benefits to Expense	84.1%		
Projected 50% Law Compliance	53%		

Section 6 - 3

# BUDGET SUMMARY GENERAL FUND-RESTRICTED

## 2018-2019 TENTATIVE BUDGET SUMMARY-GENERAL FUND RESTRICTED SUMMARY

2-2018 mated	2018-2019 Tentative Budget 4,884,589 1,789,217 13,027,381 688,985 15,505,583 20,390,172 2,822,944 4,262,448
342,872 380,398 728,922 352,192 <b>131,995</b> 517,439 215,739	1,789,217 13,027,381 <u>688,985</u> 15,505,583 <b>20,390,172</b> 2,822,944
342,872 380,398 728,922 352,192 <b>131,995</b> 517,439 215,739	1,789,217 13,027,381 <u>688,985</u> 15,505,583 <b>20,390,172</b> 2,822,944
080,398 728,922 652,192 <b>131,995</b> 617,439 215,739	13,027,381 <u>688,985</u> 15,505,583 <b>20,390,172</b> 2,822,944
080,398 728,922 652,192 <b>131,995</b> 617,439 215,739	13,027,381 <u>688,985</u> 15,505,583 <b>20,390,172</b> 2,822,944
080,398 728,922 652,192 <b>131,995</b> 617,439 215,739	13,027,381 <u>688,985</u> 15,505,583 <b>20,390,172</b> 2,822,944
728,922 652,192 <b>131,995</b> 617,439 215,739	<u>688,985</u> 15,505,583 <b>20,390,172</b> 2,822,944
552,192 <b>131,995</b> 517,439 215,739	15,505,583 <b>20,390,172</b> 2,822,944
<b>131,995</b> 517,439 215,739	<b>20,390,172</b> 2,822,944
517,439 215,739	2,822,944
215,739	
215,739	
215,739	4,262,448
20 222	
23U,3ZZ	1,986,294
26,608	2,433,599
004,057	2,429,090
354,764	1,393,933
648,929	15,328,308
398,478	1,534,294
547,406	16,862,602
	04,057 54,764 648,929 98,478

# BUDGET DETAIL GENERAL FUND-RESTRICTED

#### 2018-2019 TENTATIVE BUDGET SUMMARY-GENERAL FUND RESTRICTED DETAIL

		2017-2018 Estimated Actuals	2018-2019 Tentative Budget
BEGINNING	FUND BALANCE	3,779,803	4,884,589
FEDERAL R	EVENUE		
8121	Federal College Work Study	365,507	347,232
8140	Tanf - Federal (50%)	87,257	82,894
8159	PELL Admin. Allowance	41,010	38,960
8170	Vocation Technical Education	537,513	510,637
8171	Career Tech	41,592	39,512
8201	Title V First Year Experience	514,982	514,982
8203	Trio Grant	255,011	255,000
8290	Misc Federal Income	0	0
TOTAL FED	ERAL REVENUE	1,842,872	1,789,217

#### STATE REVENUE

TOTAL STAT	le revenue	14,080,398	13,027,381
8690	Other State Revenues	0	0
8685	Mandated Cost Reimbursement	331,528	300,000
3682	State Lottery Proceeds-Prop 20	460,963	460,963
3663	Foster Parent Training Program	102,513	108,964
3657	Staff Diversity	50,000	6,500
3655	Instructional Block Grant	358,807	358,807
3649	Air Quality Management District	80,000	80,000
3644	Quality Improvement Grant	4,000	3,800
8640	Tanf - State (50%)	87,257	82,894
8639	Baccalaureate Degree Program	22,000	25,000
8638	Student Equity	1,994,860	1,895,117
8636	AB86 Adult Education	154,000	146,300
8635	Nursing Enrollment	112,500	106,875
3632	Strong Workforce Development 40% Region Share	665,283	632,019
3632	Strong Workforce Development 60% District Share	1,167,712	1,109,326
3631	DPSS CalWorks	199,489	199,489
3628	SSSP Non Credit	28,232	26,820
3628	Student Success & Support (SSSP) Credit	2,750,000	2,612,500
3627	CalWorks	1,038,831	986,889
3626	Disabled Student Progr Svcs	808,503	768,078
3625	CARE	280,909	266,864
3624	EOPS	931,102	884,547
8623	Guided Pathways	445,256	534,308
8622	Veterans Resource Center	52,365	49,747
8616	BFAP Administration	594,602	564,872
8615	Enrollment Fee Financial Asst.	201,751	191,663
3612	California Apprenticeship Initiative Grant	500,000	0
3611	Basic Skills	610,818	580,277
3603	Clery Act	22,308	21,193
3602	Hunger Free Campus	24,809	23,569

LOCAL REVEN	IUE		
8833/8836	Instr Contracts, Yosemite Ccd & CCE	10,000	10,000
8860	Interest and Investment Income	61,035	50,000
8871	Community Service & CCD Classes	103,985	103,985
8872	LACOE Training	28,902	0
8876	Student Health Services	525,000	525,000
8882	Proctoring Services	0	0
TOTAL LOCAL	REVENUE	728,922	688,985
GRAND TOTAL REVENUE		16,652,192	15,505,583
REVENUE PLUS BEGINNING FUND BALANCE		20,431,995	20.390.172

#### 2018-2019 TENTATIVE BUDGET SUMMARY-GENERAL FUND RESTRICTED DETAIL

		2017-2018 Estimated Actuals	2018-2019 Tentative Budget
PENDITURE	S		
1000	ACADEMIC SALARIES		
1100	Teachers Salaries	197,429	202,365
1210/20/30	Educational Administrators	221,776	227,321
12/40/50/55	Counselor, Librarians & Coordinators	1,084,332	1,111,441
1300	Adjunct, Teaching	44,225	287,898
1400	Other, Non-teaching	969,677	993,919
	TOTAL ACADEMIC SALARIES	2,517,439	2,822,944
2000	CLASSIFIED SALARIES		
2100	Regular, Non-Instr.	2,285,852	2,342,999
2150/80	CMS & Classified Administrators	358,987	395,384
2200	Regular, Instr. Aides	51,172	52,451
2300	Houriy, Non-Instr.	494,817	1,419,391
2400	Hrly, Instr. Aides	24,911	52,223
	TOTAL CLASSIFIED SALARIES	3,215,739	4,262,448
3000	EMPLOYEE BENEFITS		
3100	State Teachers Ret.	243,578	249,667
3200	PERS	434,093	444,945
3300	OASDI	263,280	269,862
3400	Health & Welfare	869,585	891,325
3500	Unemployment Ins.	2,592	10,371
3600	Workers' Comp.	117,194	120,124
3800	Alternative Retirement Plan	0	0
	TOTAL EMPLOYEE BENEFITS	1,930,322	1,986,294
4000	SUPPLIES		
4100	Textbooks	0	30,000
4200	Books & Other Reference Mat'l	0	0
4300	Instructional Materials & Supplies	1,258,095	1,505,035
4400	Software	3,261	0
4500	Non-Instructional Supplies/Equip	865,252	898,564
4600	Transportation Supplies	0	0
4700	Food Supplies	0	0
	TOTAL SUPPLIES	2,126,608	2,433,599

#### 2018-2019 TENTATIVE BUDGET SUMMARY-GENERAL FUND RESTRICTED DETAIL

		2017-2018 Estimated Actuals	2018-2019 Tentative Budget
EXPENDITURE	S		
5000	OTHER OPERATING EXP		
5100	Consultants	2,034,292	1,313,310
5200	Conferences & Travel	623,830	653,223
5300	Dues & Memberships	231,018	333,056
5400	Insurance	0	0
5500	Utilities	26,723	25,252
5600	Rentals & Repairs	32,305	40,639
5700	Legal, Audit, Elections	10,473	0
5800	Other Services, Misc.	45,416	63,610
5804	Borrowing Interest Expense	0	0
5900	Other Support	0	0
	TOTAL OTHER OPER EXP	3,004,057	2,429,090
6000	CAPITAL OUTLAY		
6100	Site Improvement	0	0
6200	Building & Improvements	169,830	1,165,890
6300	Library Books	72,690	0
6400	Equipment	1,612,244	228,043
6500	Equipment Replacement	0	0
	TOTAL CAPITAL OUTLAY	1,854,764	1,393,933
7000	OTHER OUTGO		
7000	Other Outgo	0	0
7100	Debt Retirement	0	0
7310	Interfund Transfers Out	1,696	0
7400	Other Transfers	11,659	81,925
7500	Student Grants & Payments	212,972	251,361
7600	Payments for Students	672,151	477,760
7900	Reserve for Expenditures	0	723,248
	TOTAL OTHER OUTGO	898,478	1,534,294
GRAND TOTAL E	XPENDITURES	15,547,406	16,862,602
Ending Fund Bala	nce	4,884,589	3,527,57
Surplus/Deficit		1,104,786	(1,357,019

# **CAPITAL OUTLAY PROJECT FUNDS**

#### FUND 41.0: CAPITAL OUTLAY PROJECTS FUND (Includes Scheduled Maintenance, Redevelopment Prop 39 Energy) TENTATIVE BUDGET 2018-2019

		2017-2018 Estimated Actuals	2018-2019 Tentative Budget
Beginning F	Fund Balance	4,218,768	4,358,581
REVENUE			
8650	Proposition 39: Clean Energy	400,230	400,230
	State Scheduled Maintenance	301,398	301,398
8818	Pentalty, Interest & Deliq Taxes	107,692	107,692
	Interest	30,193	30,193
8890	Other Local Revenues	0	950,000
8891	Lancaster Redevelopment	1,093,338	1,093,338
	Palmdale Redevelopment	588,928	600,000
8897	Non Resident Cap X Fee	30,000	30,000
Total Reven		2,551,779	3,512,851
Total Dagin			
Total Begin	ning Balance and Revenue	6,770,547	7,871,432
EXPENDITU		6,770,547	7,871,432
		6,770,547	7,871,432
<i>EXPENDITU</i> 1100-1400	IRES		
<i>EXPENDITU</i> 1100-1400 2100-2400	IRES Academic Salaries	0	0
<i>EXPENDITU</i> 1100-1400 2100-2400 3100-3800	IRES Academic Salaries Classified Salaries	0	0
<i>EXPENDITU</i> 1100-1400 2100-2400 3100-3800	IRES Academic Salaries Classified Salaries Employee Benefits	0	0 0 0
EXPENDITU 1100-1400 2100-2400 3100-3800 4100-4700 5100-5800	IRES Academic Salaries Classified Salaries Employee Benefits Supplies	0 0 0	0 0 0 0
EXPENDITU 1100-1400 2100-2400 3100-3800 4100-4700 5100-5800 6100-6700	IRES Academic Salaries Classified Salaries Employee Benefits Supplies Other Operating Costs Capital Expenditures		0 0 0 0 0
EXPENDITU 1100-1400 2100-2400 3100-3800 4100-4700 5100-5800 6100-6700 Total Expen	IRES Academic Salaries Classified Salaries Employee Benefits Supplies Other Operating Costs Capital Expenditures	0 0 0 0 2,411,966	0 0 0 0 5,724,772
EXPENDITU 1100-1400 2100-2400 3100-3800 4100-4700 5100-5800 6100-6700 Total Expen 7100-7600	Academic Salaries Classified Salaries Employee Benefits Supplies Other Operating Costs Capital Expenditures	0 0 0 0 2,411,966	0 0 0 0 5,724,772 0
EXPENDITU 1100-1400 2100-2400 3100-3800 4100-4700 5100-5800 6100-6700 Total Expen 7100-7600	Academic Salaries Classified Salaries Employee Benefits Supplies Other Operating Costs Capital Expenditures ditures	0 0 0 0 0 2,411,966 0	0 0 0 0 5,724,772 0 0

#### FUND 41.0: CAPITAL OUTLAY PROJECTS FUND (Includes Scheduled Maintenance, Redevelopment Prop 39 Energy) TENTATIVE BUDGET 2018-2019

#### DETAIL OF PROJECTS

	2017-2018 Estimated Actuals	2018-2019 Tentative Budget	
Beginning Balance	4,218,768	4,358,581	]
REVENUE			
8650 Proposition 39: Clean Energy	400,230	400,230	
8652 State Scheduled Maintenance	301,398	301,398	
8818 Pentalty, Interest & Deliq Taxes	107,692	107,692	
8860 Interest	30,193	30,193	
8890 Other Local Revenues	0	950,000	
8891 Lancaster Redevelopment	1,093,338	1,093,338	
8892 Palmdale Redevelopment	588,928	600,000	
8897 Non Resident Cap X Fee	30,000	30,000	
otal Revenue	2,551,779	3,512,851	
otal Beginning Balance and Revenue	6,770,547	7,871,432	
XPENDITURES Fund 41			FUNDING SOURCE
New Palmdale Center Rental	588,928	600 000	Palmdale Redevelopment
New Palmdale Center Rental	339,248		Lancaster Redevelopment
Enterprise System	250,000		Lancaster Redevelopment
Stadium Track Replacement	0		Lancaster Redevelopment
Foxfield Improvements	0		Residual unused funding for Palmdale
Foxfield Improvements	0		Lancaster Land Sale Proceeds
AVC Message Sign Concrete Build	98,560		15-16 1x Mandated Costs
Reserved for SM project	,		15-16 Scheduled Maintenance
Utility Valve & Piping Repair Project	30,576		16-17 Scheduled Maintenance
Campus Wide Boiler Replacement	165,906		16-17 Scheduled Maintenance
HVAC Equipment Replace TE2	51,102		16-17 Scheduled Maintenance
Exterior Lighting Replacement Project	275,500		16-17 Scheduled Maintenance
ADA Campus Wide Improvement	0		17-18 Scheduled Maintenance
Lighting Upgrade			17-18 Scheduled Maintenance
Campus Flooring Replacement	4,991		17-18 Scheduled Maintenance
Upgrade Exterior Locks in Palmdale	21,945		17-18 Scheduled Maintenance
Reserved for SM project	21,070		18-19 Scheduled Maintenance
Prop 39 LED Exterior Lighting Year 4	553,150		State Prop 39 Energy
Prop 39 LED Exterior Lighting Year 5	32,060		State Prop 39 Energy
otal Expenditures	2,411,966	5,724,772	
nding Fund Balance	4,358,581	2,146,660	a 
nung i unu balance	4,000,001	2,140,000	

#### FUND 42.0: REVENUE BOND CONSTRUCTION (Includes Measure AV and Lease Revenue Bonds) TENTATIVE BUDGET 2018-2019

100

Fund 42		2017-2018 Estimated Actuals	2018-2019 Tentative Budget
Beginning Fund	1 Balance	132,817,085	106,521,552
REVENUE			
8660	Interest	1,159,304	1,159,304
8860	Interest	250,000	300,000
8890	Other Local Revenues	0	0
8897	Lease Revenue Bonds	443,199	0
8941	Proceeds from Sale of G.O Bond	0	0
	Transfers In	0	0
Total Beginning	Balance and Revenue	134,669,588	107,980,855
EXPENDITURE			
1100-1400	Academic Salaries	0	0
2100-2400	Classified Salaries	174,443	342,926
3100-3800	Employee Benefits	139,715	169,007
4100-4700	Supplies	805,984	1,439,238
5100-5800	Other Operating Costs	6,000	
6100-6700			0
	Capital Expenditures	12,021,893	27,499,334
Total Expenditu	· · · ·	12,021,893 13,148,036	
	· · · ·		29,450,505
<u>Total Expenditu</u> 7100-7600 <u>Total Expenditu</u>	ires	13,148,036	27,499,334 29,450,505 0 29,450,505

#### FUND 42.0: REVENUE BOND CONSTRUCTION (Includes Measure AV and Lease Revenue Bonds) TENTATIVE BUDGET 2018-2019

		2017-2018 Estimated Actuals	2018-2019 Tentative Budget
Beginning Balan	ce	132,817,085	106,521,552
REVENUE			
	nterest	1,159,304	1,159,304
8860	nterest	250,000	300,000
	ease Revenue Bonds	443,199	0
	Proceeds from Sale of G.O Bond	0	0
	Fransfers In	0	0
		_	
<u>Total Revenue</u>	[	1,852,503	1,459,304
Total Beginning	Balance and Revenue	134,669,588	107,980,855
ITS Projects Endowment Set	Aside	805,984 15,006,000	1,439,238 0
ITS Projects		805,984	1,439,238
	dination:Bus Services	174,443	215,206
Planning & Coord		139,715	296,728
General Conditio		596,938	1,162,000
	caster Campus Master Plan	14,522	193,478
	ctural Design Standards	96,434	0
Campus Infrastru		550,329	7,463,500
Phase I Swing S		708,612	
Phase I Swing S Phase 2 Swing S		0	25,600
Phase 2 Swing S Academic Comm	pace nons/Sage Hall	0 1,834,368	25,600 2,419,949
Phase 2 Swing S Academic Comm	pace	0	25,600 2,419,949
Phase 2 Swing S Academic Comm	pace nons/Sage Hall Bldg & T503/504 Relocat/Discovery Lab	0 1,834,368	25,600 2,419,949 287,897
Phase 2 Swing S Academic Comm Career Tech Ed	pace nons/Sage Hall Bldg & T503/504 Relocat/Discovery Lab Building	0 1,834,368 829,050	25,600 2,419,949 287,897 979,422
Phase 2 Swing S Academic Comm Career Tech Ed Student Services	Space nons/Sage Hall Bldg & T503/504 Relocat/Discovery Lab Building Intrance	0 1,834,368 829,050 1,213,464	25,600 2,419,949 287,897 979,422 68,734
Phase 2 Swing S Academic Comm Career Tech Ed Student Services J-12/30th Main E	Space nons/Sage Hall Bldg & T503/504 Relocat/Discovery Lab Building Intrance er Building	0 1,834,368 829,050 1,213,464 291,308	25,600 2,419,949 287,897 979,422 68,734 0
Phase 2 Swing S Academic Comm Career Tech Ed Student Services J-12/30th Main E Community Cent	Space nons/Sage Hall Bldg & T503/504 Relocat/Discovery Lab Building intrance er Building	0 1,834,368 829,050 1,213,464 291,308 874,498	25,600 2,419,949 287,897 979,422 68,734 0 1,811,778
Phase 2 Swing S Academic Comm Career Tech Ed Student Services J-12/30th Main E Community Cent Campus Security Student Ctr Bldg	pace nons/Sage Hall Bldg & T503/504 Relocat/Discovery Lab Building intrance er Building / /The Commons	0 1,834,368 829,050 1,213,464 291,308 874,498 0	25,600 2,419,949 287,897 979,422 68,734 0 1,811,778 1,100,000
Phase 2 Swing S Academic Comm Career Tech Ed Student Services J-12/30th Main E Community Cent Campus Security	pace nons/Sage Hall Bldg & T503/504 Relocat/Discovery Lab Building intrance er Building / /The Commons	0 1,834,368 829,050 1,213,464 291,308 874,498 0 858,282	25,600 2,419,949 287,897 979,422 68,734 0 1,811,778 1,100,000 148,474
Phase 2 Swing S Academic Comm Career Tech Ed Student Services J-12/30th Main E Community Cent Campus Security Student Ctr Bldg Gym Weight Roc	pace nons/Sage Hall Bldg & T503/504 Relocat/Discovery Lab Building intrance er Building / /The Commons	0 1,834,368 829,050 1,213,464 291,308 874,498 0 858,282 0	6,099,340 25,600 2,419,949 287,897 979,422 68,734 0 1,811,778 1,100,000 148,474 225,120 225,120
Phase 2 Swing S Academic Comm Career Tech Ed Student Services J-12/30th Main E Community Cent Campus Security Student Ctr Bldg, Gym Weight Roc Joshua Hall Cedar Hall	Space nons/Sage Hall Bldg & T503/504 Relocat/Discovery Lab Building intrance er Building / /The Commons om Mod.	0 1,834,368 829,050 1,213,464 291,308 874,498 0 858,282 0 0 0 0	25,600 2,419,949 287,897 979,422 68,734 0 1,811,778 1,100,000 148,474 225,120 225,120
Phase 2 Swing S Academic Comm Career Tech Ed Student Services J-12/30th Main E Community Cent Campus Security Student Ctr Bldg, Gym Weight Roc Joshua Hall Cedar Hall	bpace bons/Sage Hall Bldg & T503/504 Relocat/Discovery Lab a Building intrance er Building / /The Commons bom Mod. buse/Marauder Complex	0 1,834,368 829,050 1,213,464 291,308 874,498 0 858,282 0 0	25,600 2,419,949 287,897 979,422 68,734 0 1,811,778 1,100,000 148,474 225,120
Phase 2 Swing S Academic Comm Career Tech Ed Student Services J-12/30th Main E Community Cent Campus Security Student Ctr Bldg/ Gym Weight Roc Joshua Hall Cedar Hall Modular Field Ho	pace nons/Sage Hall Bldg & T503/504 Relocat/Discovery Lab Building intrance er Building / /The Commons om Mod.	0 1,834,368 829,050 1,213,464 291,308 874,498 0 858,282 0 0 0 0 219,642	25,600 2,419,949 287,897 979,422 68,734 0 1,811,778 1,100,000 148,474 225,120 225,120 5,288,922

## BOND INTEREST AND REDEMPTION FUND TENTATIVE BUDGET 2018-2019

		2017-2018 Estimated	2018-2019 Tentative
		Actuals	Budget
Beginning	Fund Balance	15,407,577	15,465,493
REVENUE			
8600	) State Revenue	0	0
	D Local Revenue	13,137,153	12,480,295
<u>Total Reve</u>	nue	13,137,153	12,480,295
<u>Total Begin</u>	ining Balance and Revenue	28,544,730	27,945,788
EXPENDIT	URES		
1100-1400	Academic Salaries	0	0
2100-2400	Classified Salaries	0	0
3100-3800	Employee Benefits	0	0
4100-4700	Supplies	0	0
5100-5800	Other Operating Costs	0	0
6100-6700	Capital Expenditures	0	0
Total Expe	nditures	0	0
7100-7600	Other Outgo	13,079,237	12,425,275
Total Expe	nditures & Other Outgo	13,079,237	12,425,275
Ending Fur	nd Balance	15,465,493	15,520,513

## **BOOKSTORE AND CAFETERIA**

#### AUXILIARY SERVICES TENTATIVE BUDGET 2018-2019

r=

		2017-2018 Estimated Actuals College Store	2017-2018 Estimated Actuals Cafeteria	2017-2018 Combined Auxiliary Services Estimated Actuals
Beginning	Fund Balance	922,675	(88,365)	834,310
REVENUE				
Gross Incor	ne	2,465,204	522,886	2,988,090
Less Cos		1,676,339	203,888	1,880,227
	ne from Sales	788,865	318,998	1,107,863
Other Incon	ne	10,000	25,000	35,000
	m Bookstore	0	127,317	127,317
<u>Total Reve</u>	nue	798,865	471,315	1,270,180
<u>Total Begin</u>	nning Balance and Revenue	1,721,540	382,950	2,104,490
EXPENDIT	URES			
1100-1400	Academic Salaries	0	0	0
2100-2400	Classified Salaries	489,421	273,076	762,497
3100-3800	Employee Benefits	187,783	64,283	252,066
4100-4700	Supplies	5,000	10,868	15,868
5100-5800	Other Operating Costs	200,000	04 700	15,000
0100 0000	· · · · · · · · · · · · · · · · · · ·	200,000	34,723	
	Capital Expenditures	0	34,723	234,723
6100-6700				234,723 0
	Capital Expenditures Cafeteria Expense	0	0	234,723 0
6100-6700	Capital Expenditures Cafeteria Expense	0 127,317	0	234,723 0 0 1,392,471
6100-6700 <u>Total Expe</u> 7100-7600	Capital Expenditures Cafeteria Expense nditures	0 127,317 1,009,521	0 0 382,950	234,723 0 0
6100-6700 <u>Total Expe</u> 7100-7600	Capital Expenditures Cafeteria Expense nditures Other Outgo nditures & Other Outgo	0 127,317 1,009,521 0	0 0 382,950 0	234,723 0 0 1,392,471 0
6100-6700 <u>Total Expe</u> 7100-7600 <u>Total Expe</u>	Capital Expenditures Cafeteria Expense nditures Other Outgo nditures & Other Outgo Cafeteria	0 127,317 1,009,521 0	0 0 382,950 0	234,723 0 0 1,392,471 0 1,392,471

#### AUXILIARY SERVICES TENTATIVE BUDGET 2018-2019

		2018-2019 Tentative Budget College Store	2018-2019 Tentative Budget Cafeteria	2018-2019 Combined Auxiliary Services Tentative Budget
Beginning	Fund Balance	712,019	(0)	712,019
REVENUE				
Gross Incor	ne	2,551,486	0	2,551,486
Less Cost		1,735,011	0	1,735,011
	ne from Sales	816,476	0	816,476
Other Incon	20	EE 000	0	EE 000
		55,000	0	55,000
I ranster tro	m Bookstore	0	<u>0</u>	0
Total Reve	nue	871,476	0	871,476
<u>Total Begir</u>	nning Balance and Revenue	1,583,495	(0)	1,583,494
EXPENDIT			-	
1100-1400	Academic Salaries	0	Δ I	
<u>7400 7400</u>			0	
	Classified Salaries	499,209	0	499,209
3100-3800	Employee Benefits	499,209 191,539	0	499,209 191,539
3100-3800 4100-4700	Employee Benefits Supplies	499,209 191,539 5,000	0 0 0	499,209 191,539 5,000
3100-3800 4100-4700 5100-5800	Employee Benefits Supplies Other Operating Costs	499,209 191,539 5,000 150,000	0 0 0 0	499,209 191,539 5,000 150,000
3100-3800 4100-4700 5100-5800	Employee Benefits Supplies Other Operating Costs Capital Expenditures	499,209 191,539 5,000 150,000 0	0 0 0 0 0	150,000 0
3100-3800 4100-4700 5100-5800	Employee Benefits Supplies Other Operating Costs	499,209 191,539 5,000 150,000	0 0 0 0	499,209 191,539 5,000 150,000
3100-3800 4100-4700 5100-5800 6100-6700	Employee Benefits Supplies Other Operating Costs Capital Expenditures Cafeteria Expense	499,209 191,539 5,000 150,000 0	0 0 0 0 0	499,209 191,539 5,000 150,000 0
3100-3800 4100-4700 5100-5800 6100-6700 Total Expe	Employee Benefits Supplies Other Operating Costs Capital Expenditures Cafeteria Expense	499,209 191,539 5,000 150,000 0 0	0 0 0 0 0 0	499,209 191,539 5,000 150,000 0 0
3100-3800 4100-4700 5100-5800 6100-6700 Total Expen 7100-7600	Employee Benefits Supplies Other Operating Costs Capital Expenditures Cafeteria Expense	499,209 191,539 5,000 150,000 0 0 845,748	0 0 0 0 0 0	499,209 191,539 5,000 150,000 0 0 845,748
3100-3800 4100-4700 5100-5800 6100-6700 Total Expen 7100-7600	Employee Benefits Supplies Other Operating Costs Capital Expenditures Cafeteria Expense  Mitures Other Outgo	499,209 191,539 5,000 150,000 0 0 845,748	0 0 0 0 0 0	499,209 191,539 5,000 150,000 0 0 845,748 0
4100-4700 5100-5800 6100-6700 <u>Total Expe</u> 7100-7600 <u>Total Expe</u>	Employee Benefits Supplies Other Operating Costs Capital Expenditures Cafeteria Expense Other Outgo ditures & Other Outgo Cafeteria	499,209 191,539 5,000 150,000 0 0 845,748	0 0 0 0 0 0	499,209 191,539 5,000 150,000 0 0 845,748 0 845,748

## **CHILD DEVELOPMENT FUND**

## CHILD DEVELOPMENT CENTER TENTATIVE BUDGET 2018-2019

		2017-2018 Estimated Actuals	2018-2019 Tentative Budget
Beginning F	Fund Balance	1	0
REVENUE			
8620	California State Preschool	466,967	475,798
8645	State	0	0
8860	Interest Income	0	0
8871	Local	121,339	126,473
8980	Transfers In	154,843	<u>154,843</u>
Total Reven	ue	743,149	757,114
Total Begin	ning Balance and Revenue	743,150	757,113
EXPENDITU	IRES		
1100-1400	Academic Salaries	0	0
2100-2400	Classified Salaries	506,710	516,844
3100-3800	Employee Benefits	191,440	195,269
4100-4700	Supplies	25,000	25,000
5100-5800	Other Operating Costs	20,000	20,000
6100-6700	Capital Expenditures	0	0
Total Expen	ditures	743,150	757,113
7100-7600	Other Outgo	0	0
Total Expen	ditures & Other Outgo	743,150	757,113

**Ending Fund Balance** 

0 0

## **PARKING FUND**

## PARKING FUND\* TENTATIVE BUDGET 2018-2019

		2017-2018 Estimated Actuals	2018-2019 Tentative Budget
Beainnina F	und Balance	0	0
0 0		· · · · · · · · · · · · · · · · · · ·	
REVENUE 888	1 Local	300,000	300,000
Total Reve	nue	300,000	300,000
REVENUE	PLUS BEGINNING FUND BALANCE	300,000	300,000
EXPENDIT	URES		
1100-1400	Academic Salaries	0	0
2100-2400	Classified Salaries	0	0
3100-3800	Employee Benefits	0	0
4100-4700	Supplies	15,649	50,000
5100-5800	Other Operating Costs	284,351	250,000
6100-6700	Capital Expenditures	0	0
Total Expe	nditures	300,000	300,000
7100-7600	Other Outgo	0	0
<u>Total Expe</u>	nditures & Other Outgo	300,000	300,000
Ending Fun	d Balance	0	0

# **OTHER FUNDS**

#### STUDENT FINANCIAL AID FUNDS TENTATIVE BUDGET 2018-2019

12

			2017-2018	2018-2019
			Estimated	Tentative
		L	Actuals	Budget
Beginning Fun	d Balance		860,683	433,673
REVENUE				
	8100-8200	Federal Revenue	28,860,683	29,149,290
	8600-8700	State Revenue	4,778,045	4,757,280
	8800	Local	0	0
	8860	Interest	6,663	7,000
Total Beginnin EXPENDITURE		and Revenue	34,506,073	34,347,243
32300 Fe		Pell Student Grants	21,294,356	21,525,743
32310 Fe		Stafford Loans	7,500,000	7,575,000
32320 Fe		SEOG	500,000	505,000
32601 St	ate	FT Student Success Grant	1,250,000	1,250,000
32602 St	ate	Community College Completion	259,500	259,500
32603 St	ate	Dreamer Students One Time	68,545	0
32600 St	ate	Cal Grants	3,200,000	3,232,000
Total Expendit	ures		34,072,401	34,347,243

**Ending Fund Balance** 

433,673 0

## STUDENT REPRESENTATION FEE TENTATIVE BUDGET 2018-2019

		2017-2018 Estimated	2018-2019 Tentative
		Actuals	Budget
Beginning	Fund Balance	298,341	285,190
REVENUE			
8884	Fees Collected	36,709	36,709
	Interest	1,140	1,140
<u>Total Rever</u>	nue	37,849	37,849
Total Begin	ning Balance and Revenue	336,190	323,039
EXPENDIT	JRES		
1100-1400	Academic Salaries	0	0
2100-2400	Classified Salaries	0	0
3100-3800	Employee Benefits	0	0
4100-4700	Supplies	13,300	15,000
5100-5800	Other Operating Costs	37,700	35,000
6100-6700	Capital Expenditures	0	0
Total Exper	nditures	51,000	50,000
7100-7600	Other Outgo	0	0
Total Exper	nditures & Other Outgo	51,000	50,000
Ending Fun	d Balance	285,190	273,039

## OTHER TRUST AND AGENCY FUNDS CO-CURRICULAR TENTATIVE BUDGET

## 2018-2019

Beginning Fund Balance         52,266         52,46           REVENUE         8800         Local         251,000         262,29           8860         Interest         200         22           Total Revenue         251,200         262,52           Total Beginning Balance and Revenue         303,466         314,986           EXPENDITURES         303,466         314,986           1100-1400         Academic Salaries         0           2100-2400         Classified Salaries         0           3100-3800         Employee Benefits         0           3100-3800         Complexes         0           5100-5800         Other Operating Costs         0           5100-6700         Capital Expenditures         0           7100-7600         92004: Scholarships-Local         246,000         258,30           7100-7600         90304: Scholarshare-Local         5,000         5,25           Total Other Outgo         251,000         263,55			2017-2018 Estimated Actuals	2018-2019 Tentative Budget
REVENUE           8800 Local         251,000         262,29           8860 Interest         200         22           Total Revenue         251,200         262,52           Total Revenue         303,466         314,980           Total Beginning Balance and Revenue         303,466         314,980           Total Beginning Balance and Revenue         303,466         314,980           EXPENDITURES           1100-1400         Academic Salaries         0         2100-2400         Classified Salaries         0         2100-2400         25100         263,55           100-3800         Employee Benefits         0         0         251,000         253,50           7100-7600         92004: Scholarships-Local         246,000         258,30         251,000         263,55           7041         Other Outgo         251,000         263,55         251,000         263,55         251,000         263,55 <th>Beginning</th> <th>Fund Balance</th> <th></th> <th></th>	Beginning	Fund Balance		
8800         Local         251,000         262,29           8860         Interest         200         22           Total Revenue         251,200         262,52           Total Beginning Balance and Revenue         303,466         314,986           EXPENDITURES         303,466         314,986           1100-1400         Academic Salaries         0         2100-2400           2100-2400         Classified Salaries         0         3100-3800         Employee Benefits           0         3100-3800         Employee Benefits         0         3100-3800         O           5100-5800         Other Operating Costs         0         0         5100-5800         0           5100-5700         Capital Expenditures         0         0         7100-7600         92004: Scholarships-Local         246,000         258,30           7100-7600         90304: Scholarships-Local         5,000         5,25         700         251,000         263,55           Total Expenditures & Other Outgo         251,000         263,55         70			52,200	52,400
8860         Interest         200         22           Total Revenue         251,200         262,52           Total Beginning Balance and Revenue         303,466         314,986           EXPENDITURES         303,466         314,986           1100-1400         Academic Salaries         0         200         2100           2100-2400         Classified Salaries         0         21000				
Total Revenue         251,200         262,52           Total Beginning Balance and Revenue         303,466         314,986           EXPENDITURES         303,466         314,986           1100-1400         Academic Salaries         0         2100-2400           2100-2400         Classified Salaries         0         3100-3800           2100-2400         Classified Salaries         0         3100-3800           3100-3800         Employee Benefits         0         3100-3800           4100-4700         Supplies         0         300           5100-5800         Other Operating Costs         0         300           6100-6700         Capital Expenditures         0         300           7100-7600         92004: Scholarships-Local         246,000         258,30           7100-7600         90304: Scholarships-Local         5,000         5,25           Total Other Outgo         251,000         263,55           Total Expenditures & Other Outgo         251,000         263,55				262,295
Total Beginning Balance and Revenue         303,466         314,986           EXPENDITURES         0         3100-1400         Academic Salaries         0         0         2100-2400         Classified Salaries         0         3100-3800         Employee Benefits         0         0         3100-3800         Employee Benefits         0         0         5100-5800         Other Operating Costs         0         0         5100-5800         Other Operating Costs         0	8860	) Interest	200	225
EXPENDITURES           1100-1400         Academic Salaries         0           2100-2400         Classified Salaries         0           3100-3800         Employee Benefits         0           4100-4700         Supplies         0           5100-5800         Other Operating Costs         0           6100-6700         Capital Expenditures         0           7total Expenditures         0           7100-7600         92004: Scholarships-Local         246,000         258,30           7100-7600         92004: Scholarships-Local         5,000         5,25           Total Other Outgo         251,000         263,55           Total Expenditures & Other Outgo         251,000         263,55	<u>Total Rever</u>	nue	251,200	262,520
1100-1400         Academic Salaries         0           2100-2400         Classified Salaries         0           3100-3800         Employee Benefits         0           4100-4700         Supplies         0           5100-5800         Other Operating Costs         0           6100-6700         Capital Expenditures         0           700-7600         92004: Scholarships-Local         246,000         258,30           7100-7600         90304: Scholarships-Local         5,000         5,25           Total Other Outgo         251,000         263,55           Total Expenditures & Other Outgo         251,000         263,55	<u>Total Begin</u>	ning Balance and Revenue	303,466	314,986
2100-2400       Classified Salaries       0         3100-3800       Employee Benefits       0         4100-4700       Supplies       0         5100-5800       Other Operating Costs       0         6100-6700       Capital Expenditures       0         700-7600       92004: Scholarships-Local       246,000         7100-7600       90304: Scholarships-Local       5,000         7100-7600       90304: Scholarshare-Local       5,000         700       251,000       263,55	EXPENDIT	JRES		
3100-3800         Employee Benefits         0           4100-4700         Supplies         0           5100-5800         Other Operating Costs         0           6100-6700         Capital Expenditures         0           Total Expenditures         0           7100-7600         92004: Scholarships-Local         246,000           7100-7600         90304: Scholarshare-Local         5,000           7100-7600         90304: Scholarshare-Local         5,000           7101-7600         90304: Scholarshare-Local         5,000           700-7600         90304: Scholarshare-Local         5,000           700         263,55         251,000         263,55	1100-1400	Academic Salaries	0	0
4100-4700         Supplies         0           5100-5800         Other Operating Costs         0           6100-6700         Capital Expenditures         0           Total Expenditures         0           7100-7600         92004: Scholarships-Local         246,000           7100-7600         90304: Scholarships-Local         5,000           7100-7600         90304: Scholarshare-Local         5,000           700-7600         90304: Scholarshare-Local         5,000           700-7600         90304: Scholarshare-Local         251,000           700-7600         90304: Scholarshare-Local         251,000           263,55         251,000         263,55	2100-2400	Classified Salaries	0	0
4100-4700         Supplies         0           5100-5800         Other Operating Costs         0           6100-6700         Capital Expenditures         0           Total Expenditures         0           7100-7600         92004: Scholarships-Local         246,000           7100-7600         90304: Scholarships-Local         5,000           7100-7600         90304: Scholarshare-Local         5,000           700-7600         90304: Scholarshare-Local         5,000           700-7600         90304: Scholarshare-Local         251,000           700-7600         90304: Scholarshare-Local         251,000           263,55         251,000         263,55	3100-3800	Employee Benefits	0	0
5100-5800         Other Operating Costs         0           6100-6700         Capital Expenditures         0           Total Expenditures         0           7100-7600         92004: Scholarships-Local         246,000         258,30           7100-7600         90304: Scholarships-Local         5,000         5,25           Total Other Outgo         251,000         263,55           Total Expenditures & Other Outgo         251,000         263,55	4100-4700		0	0
6100-6700         Capital Expenditures         0           Total Expenditures         0           7100-7600         92004: Scholarships-Local         246,000         258,30           7100-7600         90304: Scholarships-Local         5,000         5,25           Total Other Outgo         251,000         263,55           Total Expenditures & Other Outgo         251,000         263,55	5100-5800		0	0
7100-7600         92004: Scholarships-Local         246,000         258,30           7100-7600         90304: Scholarshare-Local         5,000         5,25           Total Other Outgo         251,000         263,55           Total Expenditures & Other Outgo         251,000         263,55	6100-6700		0	0
7100-7600         90304: Scholarshare-Local         5,000         5,25           Total Other Outgo         251,000         263,55           Total Expenditures & Other Outgo         251,000         263,55	Total Exper	nditures	0	0
7100-7600         90304: Scholarshare-Local         5,000         5,25           Total Other Outgo         251,000         263,55           Total Expenditures & Other Outgo         251,000         263,55	7100-7600	92004 <sup>.</sup> Scholarships-Local	246 000	258 300
Total Expenditures & Other Outgo 251,000 263,55				5,250
	Total Other	Outgo	251,000	263,550
	<u>Total Expe</u>	nditures & Other Outgo	251,000	263,550

Ending Fund Balance	52,466	51,436

# APPROPRIATIONS LIMIT WORKSHEET

#### CALIFORNIA COMMUNITY COLLEGES GANN LIMIT WORKSHEET 2018-2019

DATE:	06/11/18		
	Appropriations Limit: 2016-17 Appropriations Limit	¢	66 907 769
A.		\$	66,897,768
В. С.	2017-18 Price Factor: 1.0367		
υ.	Population factor: 1 2016-17 Second Period Actual FTES 11,657.11		
	2 2017-18 Second Period Actual FTES 10,567.00		
	3 <b>2018-19</b> Population change factor 0.9065		
	(line C.2. divided by line C.1.)		
D.	2018-19 Limit adjusted by inflation and population factors	\$	62,868,418
	(line A multiplied by line B and line C.3.)	***********	
E.	Adjustments to increase limit:		
	1 Transfers in of financial responsibility	2	
	2 Temporary voter approved increases	_	
	3 Total adjustments - increase	•	
F.	Sub-Total	\$	
г.	Adjustments to decrease limit: 1 Transfers out of financial responsibility \$		
	2 Temporary voter approved increases		
	3 Total adjustments - decrease	\$	<b>2</b>
G.	2018-19 Appropriations Limit	\$	62,868,418
II. 2018-19	Appropriations Subject to Limit:		
Α.	State Aid (General Apportionment, Apprenticeship		
	Allowance, Basic Skills, and Partnership for Excellence)	\$	56,128,338
В.	State Subventions (Home Owners Property Tax Relief,		
	Timber Yield tax, etc.)		39,463
C.	Local Property taxes		6,700,617
D.	Estimated excess Debt Service taxes		-
E.	Estimated Parcel taxes, Square Foot taxes, etc.		-
F. G.	Interest on proceeds of taxes		
G.	Local appropriations from taxes for unreimbursed State, court, and federal mandates		
Н.	2018-19 Appropriations Subject to Limit	\$	62,868,418

# EDUCATION PROTECTION ACCOUNT

CALIFORNIA COMMUNITY COLLEGE Annual Financial and Budget Report

# Schools and Local Public Safety Protection Act

Prop 30 EPA Expenditure Report

Activity Classification	Activity Code			Unrestricted	tricted
EPA Proceeds:	8630				8,427,920
		Salaries and Benefits	Operating	Capital	Total
	Activity	(1000 - 3000)	Expenses	Outlay	
Activity Classification	Code		(4000 - 5000)	(0009)	
Insructional Activities	0100-5900	8,427,920			
Other Support Activities (list below)	6XXX				
Total Expenditures for EPA*		8,427,920	0	0	8,427,920
Revenues less Expenditures					0

Page 1

CALIFORNIA COMMUNITY COLLEGE Annual Financial and Budget Report

SUPPLEMENTAL DATA

Schools and Local Public Safety Protection Act

Prop 30 EPA Budget Report

	Code				
EPA Proceeds:	8630				8,427,920
		Salaries and Benefits	Operating	Capital	Total
: ; ;	Activity	(1000 - 3000)	Expenses	Outlay	
Activity classification Instructional Activities	0100-5900	8,427,920	(4000 - 5000)	(6000)	
Other Support Activities (list below)	8XXX	1			
Total Expenditures for EPA*		8,427,920	0	0	10,192,944
Revenues less Expenditures					(1,765,024)